

# AC DC & ENERGY SAVING FANS & MOTORS

For Ventilation & Air Circulation









































Cooling System to Rely On

**Annual Report 2022 - 2023** 



BOARD OF DIRECTORS Kishore Chand Talwar Chairman & Managing Director

Nainy K. Tanna Wholetime Director

Krishnamoorthy Krishnan Director Ayyaswami Sundaram Director Sriram Shrinivasan Director

Mohan Iyer Wholetime Director (w.e.f. 12.05.2023)

CHIEF FINANCIAL OFFICER Kundan Talwar

COMPANY SECRETARY Shweta Kalantri

**AUDITORS** R. S. Agrawal & Associates

Chartered Accountants

Mumbai

**SECRETARIAL AUDITORS** GMJ & Associates,

Company Secretaries, Mumbai

BANKERS HDFC Bank Limited

**REGISTERED OFFICE** 92-D, Govt. Industrial Estate,

Charkop, Kandivali (West),

Mumbai - 400 067

**WORKS** Plot Survey No. 62, 74 & 75

Village - Devadal, Kaman,

Taluka - Vasai, Dist - Palghar (MS)

**REGISTRAR & SHARE** Bigshare Services Pvt. Ltd.,

TRANSFER AGENTS Office No S6-2, 6th Floor, Pinnacle Business Park, Next to Ahura Centre,

Mahakali Caves Road, Andheri (East) Mumbai – 400093, Maharashtra

Tel: 022 - 62638200/222

Email ID: investor@bigshareonline.com • Website: www.bigshareonline.com

CONTENTS	PAGE NO.
Directors' Report	02
Corporate Governance Report	15
Independent Auditor's Report	29
Balance Sheet	34
Statement of Profit and Loss	35
Statement of Changes in Equity	36
Cash Flow Statement	37
Notes	39
Independent Auditor's Report on Consolidated Financial Statements	66
Consolidated Balance Sheet	70
Consolidated Statement of Profit and Loss	71
Consolidated Statement of Changes in Equity	72
Consolidated Cash Flow Statement	73
Notes on Consolidated Financial Statements	75



#### **DIRECTORS' REPORT TO THE SHAREHOLDERS**

To,

The Shareholders.

Your directors have pleasure in presenting the 35th Annual Report, together with the Audited Financial Statements of the Company for the financial year ended March 31, 2023. The consolidated performance of the Company and its Subsidiary has been referred to wherever required.


#### FINANCIAL HIGHLIGHTS:

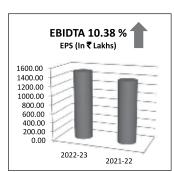
(₹ in Lakhs except EPS)


	Stand	lalone	Consolidated	
Particulars	For the year ended 31.03.2023	For the year ended 31.03.2022	For the year ended 31.03.2023	For the year ended 31.03.2022
Total revenue (Net of tax collected)	8973.17	7216.57	8971.03	7214.81
Profit before finance cost, depreciation and amortization	1509.69	1367.77	1506.00	1361.30
Finance costs	160.94	88.67	160.94	88.67
Profit before depreciation and amortization	1348.75	1279.10	1345.06	1272.63
Depreciation and amortization	245.30	183.98	248.50	187.60
Profit before exceptional items & tax	1103.45	1095.12	1096.56	1085.03
Less: Exceptional items	238.40	(138.18)	238.40	(138.18)
Profit before tax	865.05	1233.30	858.16	1223.21
Tax expense	223.05	311.39	223.05	311.39
Net profit after tax	642.00	921.91	635.11	911.82
Add: Other comprehensive income (net of tax)	(0.81)	(1.64)	(0.81)	(1.64)
Total comprehensive income	641.19	920.27	634.30	910.18
Balance brought forward	3740.94	2820.67	3632.81	2722.63
Balance carried forward	4382.13	3740.94	4267.11	3632.81
Earning per Equity Share:				
Basic	5.75	8.26	5.69	8.17
Diluted	5.75	8.26	5.69	8.17

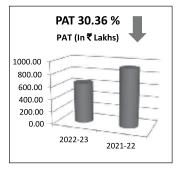
# GRAPH OF THE FINANCIAL HIGHLIGHTS (STANDALONE) FOR THE LAST TWO YEARS

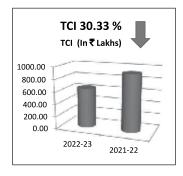
#### COMPANY OVERVIEW:

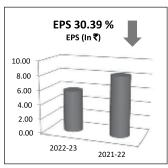












Rexnord is a well-recognised brand in the Fan and Motors industry with a rich pedigree of innovation and Pioneering Energy saving Products. Over the years we have invested in large Inhouse Manufacturing capacities having cutting edge technologies, vertical and horizontal integration and innovation capabilities. With the world changing rapidly and India stepping up in Manufacturing we are well positioned to deliver.

Alongside we are proactively enhancing our dealer network and increasing domestic and International penetration of our products to wider customer base.

Performance was broad-based with each of the product segments contributing to the growth. The quality and consistency of our results reflect our competitive edge and consumer affinity. Your Company continued to meet consumers' needs and improve the consumer experience, making meaningful progress on the entire.

Our business model is propelling us towards our vision of delivering high quality electrical and electronic products while also demonstrating adaptability amidst ongoing challenges. It has allowed us to swiftly execute our strategy, fulfil the expectations of our stakeholders and create sustained value for all.

#### FINANCIAL REVIEW:

On Standalone Basis: Your Company achieved a Total Revenue of ₹ 8973.17 lakhs as against ₹ 7216.57 lakhs in the previous year. The total expenditure during the Year under review was ₹ 8108.12 lakhs as against ₹ 5983.27 lakhs in the previous Year. The Profit before tax was ₹ 865.05 lakhs as against ₹ 1233.30 lakhs in the previous year and the Net Profit after tax was ₹ 642.00 lakhs as against ₹ 921.91 lakhs in the previous Year.

On Consolidated Basis: Your Company achieved a Total Revenue of ₹8971.03 lakhs as against ₹ 7214.81 lakhs in the previous Year. The total expenditure during the Year under review was ₹ 8112.87 lakhs as against ₹ 5991.61 lakhs in the previous Year. The Profit before tax was ₹ 858.16 lakhs as against ₹ 1223.21 lakhs in the previous year and the Net Profit after tax was ₹ 635.11 lakhs as against ₹ 911.82 lakhs in the previous year.

#### TOP 2000 Companies as on 31st March, 2023 based on market capitalization:

Your directors have the pleasure in informing the members that your company is listed in the Top 2000 Companies as of March 31, 2023, based on market capitalization.

#### **FUTURE OUTLOOK:**

Over the past years, we have established a mass premium brand which has transitioned from being just industrial to consumer. Your Company has gone more entrenched in the distribution channel by institutionalising the relationship oriented approach. Investment in in-house manufacturing continues to be a differentiator with better quality control and competitive edge. Alongside we aim at building a stronger brand based on our strengths and devising a comprehensive strategy to maximise value creation through focus on brand, value creation, omni- channel, digitalization and talent.

Your company plans to take the following measures to maintain a competitive edge in the future

- Reinforcing the ethos of brand Rexnord, Straddling across different consumer groups and socio economic income with clear positioning.
- Sustained investments in the brand to deepen connect with stakeholders.
- Enhancing brand reach across multiple channels with customised and unique targeting.
- Strengthening the relationship with our dealer network.
- Going deeper by exploring new markets in the semi-urban and rural regions. Widening the customer base.



To sum it all FY 2022-23 was characterised by rising input costs and weakening consumer demand. A combination of prudent fiscal practices, operational excellence, solid brand credibility, agile and flexible business model enabled us to deliver resilient outcomes.

#### CHANGE IN THE NATURE OF BUSINESS:

During the year, there was no change in the nature of business of the Company.

#### DIVIDEND:

To consolidate the financial position of the Company, the Board does not recommend any dividend for the year ended March 31, 2023.

#### TRANSFER TO RESERVES:

No amount is proposed to be transferred to Reserves out of the profits earned during the Financial Year 2022-2023.

#### **DEPOSITS:**

The Company has not accepted deposits from the public falling within the ambit of Section 73 of the Companies Act, 2013 and the Rules framed thereunder.

The Company has taken unsecured loan from its Chairman and Managing director during the year. The details of the same are given in Note 45 (ii) to the Financial Statements for the year ended 31st March, 2023. The Chairman and Managing Director has declared that amount has not been given out of the fund acquired by him by borrowing or accepting loans or deposits from others.

#### SHARE CAPITAL OF THE COMPANY:

#### Authorised Share Capital

The Authorised Capital of the Company as at March 31, 2023 was ₹ 1500 lakhs (Rupees One Thousand Five Hundred Lakhs only) divided into 1,50,00,000 (One Crore Fifty Lakhs) equity shares of ₹ 10/- each.

#### > Issued and Paid-up Share Capital

The Paid-up Equity Share Capital as at March 31, 2023 was ₹ 1116 lakhs divided into 1,11,60,000 Equity Shares, having face value of ₹ 10/- each fully paid up.

During the year under review, the Company has not issued any shares or convertible securities with differential voting rights nor has granted any stock options or sweat equity or warrants. As on March 31, 2023, none of the Directors of the Company hold instruments convertible into Equity Shares of the Company.

After the end of financial year, the Company, at the Extra Ordinary General Meeting held on May 12, 2023, approved the issue of 21,00,000 convertible warrants on a preferential basis to promoter and non-promoter groups.

#### PARTICULARS OF LOANS, GUARANTEES OR INVESTMENTS:

The details of loans given and investment made by the Company which are required to be disclosed in the financial statements of the Company as per the provisions of section 186 (4) of the Companies Act, 2013 and Regulation 34 (3) read with Schedule V to the SEBI (Listing Obligations and Disclosure Requirements) Regulations, 2015 (the SEBI Listing Regulations) are as follows:

- Details of investments made by the Company outstanding as on 31st March, 2023:
  - Investments in Equity Shares:

(₹ in Lakhs)

Name of entity	Amount as at March 31, 2023
Rexnord Enterprise Private Limited (WOS)	200.00
Infosys Limited of Face Value of ₹ 5/- each	0.07

#### ii. Investments in Debentures & Bonds:

(₹ in Lakhs)

Name of entity	Amount as at March 31, 2023
Reliance Capital Limited (Face Value of ₹1,00,000/- each)	31.12

Details of loans given by the Company to its wholly owned subsidiary outstanding as on 31st March, 2023:

(₹ in Lakhs)

Name of entity	Amount as at March 31, 2023
Rexnord Enterprise Private Limited	33.00

- C. The Company has also granted loans to its employees other than directors in accordance with the Remuneration Policy of the Company. The Outstanding loans to employees as on 31st March 2023 are ₹ 5.78 lakhs.
- D. The Company has not given any guarantee and provided any security in accordance with Section 186 of the Companies Act, 2013 read with the Rules issued there under.

#### **BOARD OF DIRECTORS AND KEY MANAGERIAL PERSONNEL:**

#### a) DIRECTORS

#### i) Composition:

The Board of Directors includes the Executive and Independent Directors so as to ensure proper governance and management. The Board consists of Five (5) Directors comprising of Two (2) Executive Directors including One (1) Woman Director and Three (3) Independent Directors as on March 31, 2023.

#### ii) Appointment:

#### Independent Non-Executive Director:

The Company has appointed Mr. Mahendra Sonawne (DIN: 10160742) as an Additional Non-Executive Director on the Board of the Company to be designated as an Independent Director for a term of 5 years commencing from April 1, 2024, subject to the approval of members.

#### **Executive Director:**

The Company has appointed Mr. Mohan lyer (DIN: 10158806) as an Additional Executive Director on the Board of the Company to be designated as a Whole-time Director for a period of 3 years commencing from May 12, 2023, subject to the approval of members.

#### iii) Re-appointments:

#### Director liable to retire by rotation:

In accordance with the provisions of Section 152 (6) of the Companies Act, 2013 and the Articles of Association of the Company, Mrs. Nainy K. Tanna, Director of the Company, retires by rotation, and being eligible, has offered herself for reappointment.

#### Independent Non-Executive Directors:

The Shareholders at the Annual General Meeting held on September 27, 2022, reappointed Mr. Krishnamoorthy Krishnan and Mr. Sriram Shrinivasan as Independent Non-Executive Directors for a second term of five consecutive years with effect from May 16, 2023, to May 15, 2028.

#### **Executive Directors:**

The Shareholders at the Annual General Meeting held on September 27, 2022, re-appointed Mr. Kishorechand Talwar as Chairman & Managing Director and Mrs. Nainy Tanna as Whole Time Director of the Company for a period of 3 years with effect from April 1, 2023, including the approval by way of Special Resolution for continuation of employment of Mr. Kishorechand Talwar at his office upon attaining the age of 70 (seventy) years on April 3, 2023.

#### b) KEY MANAGERIAL PERSONNEL:

The Company is having the following persons as the Key Managerial Personnel.

Sr. No.	Name of Personnel	Designation	
1.	Mr. Kishore Chand Talwar	Chairman & Managing Director	
2.	Mr. Kundan Talwar	Chief Financial Officer	
3.	Mrs. Shweta Kalantri	Company Secretary & Compliance Officer	

During the Financial Year under review, there was no change in the Key Managerial Personnel of the Company.

#### **DECLARATION BY INDEPENDENT DIRECTORS:**

All the Independent Directors of the Company have given their respective declaration/ disclosures under Section 149(7) of the Act and Regulation 25(8) of the Listing Regulations and have confirmed that they fulfill the independence criteria as specified under section 149(6) of the Act and Regulation 16 of the Listing Regulations and have also confirmed that they are not aware of any circumstance or situation, which exist or may be reasonably anticipated, that



could impair or impact their ability to discharge their duties with an objective independent judgment and without any external influence.

Further, the Board after taking these declarations/disclosures on record and acknowledging the veracity of the same, concluded that the Independent Directors are persons of integrity and possess the relevant expertise and experience to qualify as Independent Directors of the Company and are Independent of the Management.

The Independent Directors have also confirmed that they have complied with the Company's Code of Business Conduct & Ethics.

#### SUBSIDIARIES & ASSOCIATE COMPANIES AND JOINT VENTURE:

The Company has One (1) Wholly Owned Subsidiary Company i.e., Rexnord Enterprise Private Limited within the meaning of Section 2(87) of the Companies Act. 2013.

The Subsidiary Company is carrying on the business of Agro & Trading Activities and the Company holds 100% of the Equity Share Capital in Rexnord Enterprise Private Limited as on March 31, 2023.

Pursuant to provisions of Section 129(3) of the Act read with rule 5 of the Companies (Accounts) Rules, 2014, a statement containing salient features of the financial statements of its Subsidiary Company in Form AOC-1 forms part of this Annual Report and is appended as **Annexure 'A'**.

The Company does not have joint venture or associate companies within the meaning of Section 2(6) of the Companies Act, 2013.

#### CONSOLIDATED FINANCIAL STATEMENTS:

The Consolidated Financial Statements of the Company are prepared in accordance with Indian Accounting Standards notified under the Companies (Indian Accounting Standards) Rules, 2015. The Audited Consolidated Financial Statements of the Company for the year ended March 31, 2023 along with Auditors' Report forms part of this Annual Report.

In accordance with third proviso of Section 136(1) of the Companies Act, 2013, the Audited Annual Report of the Company, containing therein its standalone and the consolidated financial statements has been placed on the website of the Company, at <a href="https://www.rexnordindia.com/Annual-report.aspx">https://www.rexnordindia.com/Annual-report.aspx</a>

Further, as per fourth proviso of the said section, Audited Annual Accounts of the subsidiary company has also been placed on the website of the Company, at <a href="https://www.rexnordindia.com/subsidiary\_company.aspx">https://www.rexnordindia.com/subsidiary\_company.aspx</a> Shareholders interested in obtaining a copy of the Audited Annual Accounts of the subsidiary company may write to the Company at the Company's registered office.

#### ANNUAL RETURN:

In accordance with the Companies Act, 2013, read with the applicable Rules, the Annual Return in the prescribed format can be accessed at <a href="https://www.rexnordindia.com/AGM-Compliance.aspx">https://www.rexnordindia.com/AGM-Compliance.aspx</a>

#### NUMBER OF MEETINGS OF THE BOARD OF DIRECTORS:

The Board of Directors met Six (6) times in the financial year. The details of the Board Meetings and the attendance of the Directors are provided in the Corporate Governance Report, which forms part of the Annual Report.

#### COMMITTEES OF BOARD OF DIRECTORS:

The Company has constituted various Committees pursuant to the requirements of SEBI (Listing Obligations and Disclosure Requirements) Regulations, 2015 and Companies Act, 2013. Presently, the Company has following Committees of the Board of Directors:

- > Audit Committee
- Nomination & Remuneration Committee
- > Stakeholders' Relationship Committee
- Corporate Social Responsibility Committee

The details with respect to the composition, meetings, powers, roles, terms of reference, etc. of these Committees are given in the 'Corporate Governance Report' of the Company which forms part of this Annual Report.

#### **DIRECTORS RESPONSIBILITY STATEMENT:**

Pursuant to Section 134 of the Act, with respect to Directors Responsibility statement it is hereby confirmed:

- that in the preparation of the annual accounts, the applicable accounting standards had been followed along with proper explanation relating to material departures, if any;
- that the Directors had selected such accounting policies and applied them consistently and made judgments and estimates that are reasonable and

- prudent so as to give a true and fair view of the state of affairs of the company at the end of the financial year and of the profit and loss of the company for that period;
- the Directors had taken proper and sufficient care for the maintenance of adequate accounting records in accordance with the provisions of this Act for safeguarding the assets of the company and for preventing and detecting fraud and other irregularities;
- d) the Directors had prepared the annual accounts on a going concern basis;
- the Directors, had laid down internal financial controls to be followed by the company and that such internal financial controls are adequate and were operating effectively; and
- f) the Directors had devised proper systems to ensure compliance with the provisions of all applicable laws and that such systems were adequate and operating effectively.

#### ANNUAL PERFORMANCE EVALUATION:

Pursuant to the provisions of the Companies Act, 2013 and SEBI Listing Regulations the company has implemented a system of evaluating performance of the Board of Directors and of its committees and individual directors on the basis of evaluation criteria suggested by the Nomination and Remuneration Committee and the SEBI Listing Regulations. Accordingly, the Board has carried out an evaluation of its performance after taking into consideration various performance related aspects of the Board's functioning, composition of the Board and its Committees, culture, execution and performance of specific duties, remuneration, obligations and governance. The performance evaluation of the Board as a whole, Chairman and Executive Directors was also carried out by the Independent Directors in their meeting held on January 28, 2023.

Similarly, the performance of various committees, individual Independent and Executive Directors was evaluated by the entire Board of Directors (excluding the Director being evaluated) on various parameters like engagement, analysis, decision making, communication and interest of stakeholders.

The Board of Directors expressed its satisfaction with the performance of the Board, its committees and individual directors.

### POLICY ON DIRECTORS' APPOINTMENT, REMUNERATION AND OTHER DETAILS:

The Company's policy on Directors' appointment, remuneration and other matters provided in Section 178(3) of the Companies Act, 2013 has been disclosed in the Corporate Governance report, which forms part of the Annual Report and is also available on the Company's website viz. <a href="https://www.rexnordindia.com/Policies.aspx">https://www.rexnordindia.com/Policies.aspx</a>

#### **RELATED PARTY TRANSACTIONS:**

All related party transactions that were entered into during the financial year were on arm's length basis and were in the ordinary course of the business and in compliance with the provisions of Section 188 of the Companies Act, 2013 and SEBI Listing Regulations. Further, disclosure in Form AOC – 2 is not given as the Company has not entered into any material significant related party transactions with Promoters, Key Managerial Personnel or other designated persons as per the materiality defined by the Board.

All Related Party Transactions are placed on a quarterly basis before the Audit Committee for which Omnibus approval was obtained from the Committee and also before the Board for approval.

The Policy for determining the materiality of related party transactions and dealing with related party transactions as approved by the Board is uploaded on the Company's website <a href="https://www.rexnordindia.com/Policies.aspx">https://www.rexnordindia.com/Policies.aspx</a>

#### AUDITORS:

#### a) Statutory Auditor

Members of the Company at the Annual General Meeting ('AGM') held on September 27, 2022 approved the appointment of M/s. R. S. Agrawal & Associates (Firm Registration No. 100156W), Chartered Accountants, as Statutory Auditors for a term of five (5) years commencing from the conclusion of the 34<sup>th</sup> Annual General Meeting till the conclusion of the 39<sup>th</sup> Annual General Meeting to be held in 2027.

M/s. R. S. Agrawal & Associates, Chartered Accountants has confirmed that they are eligible to continue as Statutory Auditors of the Company to audit the books of accounts of the Company for the Financial Year ending March 31, 2024 and accordingly M/s. R S Agrawal & Associates, Chartered Accountants will continue to be the Statutory Auditors of the Company for Financial Year ending March 31, 2024. Further, they have confirmed that they hold a valid certificate issued by the Peer Review Board of the Institute of Chartered Accountants of India (ICAI).



The Auditors' Report for financial year 2022-2023 on the financial statements forms part of this Annual Report. There has been no qualification, reservation or adverse remark or disclaimer in their Report. The Auditors have also confirmed that they satisfy the independence criteria required under Companies Act, 2013 and Code of Ethics issued by Institute of Chartered Accountants of India. The Auditors attend the Annual General meeting of the Company.

During the year under review, the Statutory Auditors had not reported any matter under Section 143 (12) of the Act, therefore no detail is required to be disclosed under Section 134 (3) (ca) of the Act.

#### b) Internal Auditor

Pursuant to the provisions of Section 138 of the Companies Act, 2013 read with Companies (Accounts) Rules, 2014, the Board on recommendation of the Audit Committee has appointed M/s. R J Rathi & Co. Chartered Accountants, as internal auditors of the Company for the financial year ending 31st March, 2024.

#### c) Secretarial Auditor

The Secretarial Audit was carried out by M/s. GMJ & Associates, Company Secretaries for the Financial Year 2022-2023. The Report given by the Secretarial Auditors is annexed as <a href="Annexure 'B'">Annexure 'B'</a> to this Report. There has been no qualification, reservation or adverse remark or disclaimer in their Report.

During the year under review, the Secretarial Auditors had not reported any matter under Section 143 (12) of the Act, therefore no detail is required to be disclosed under Section 134 (3) (ca) of the Act.

In terms of Section 204 of the Act, read with the Companies (Appointment and Remuneration of Managerial Personnel) Rules, 2014, the Audit Committee recommended and the Board of Directors have appointed M/s. GMJ & Associates, Company Secretaries as the Secretarial Auditors of the Company in relation to the financial year ending March 31, 2024. The Company has received their written consent that the appointment is in accordance with the applicable provisions of the Act and rules framed there under.

Secretarial Compliance Report: - The Company has undertaken an audit for the Financial Year ended March 31, 2023 for all applicable compliances as per the Securities and Exchange Board of India Regulations and Circulars/Guidelines issued thereunder. The Secretarial Compliance Report issued by M/s. GMJ & Associates, Company Secretaries has been submitted to the Stock Exchange within 60 days of the end of the Financial Year.

#### d) Cost Auditor:

Pursuant to the provisions of Section 148 of the Companies Act 2013 read with Rules made thereunder, Cost Audit is not applicable to the Company for the Financial Year 2022-2023 and 2023-2024.

#### CORPORATE SOCIAL RESPONSIBILITY:

The provisions of Section 135 of the Companies Act, 2013 for Corporate Social Responsibility (CSR) are applicable to the Company for the Financial Year 2022-2023 and accordingly, the Company has in place the Corporate Social Responsibility Committee.

The brief outline of the Corporate Social Responsibility (CSR) policy of the Company and Annual Report on CSR activities during the year under review are set out in <a href="Annexure">Annexure</a> 'C' of this report. For other details regarding the CSR Committee, please refer to the Corporate Governance Report, which is a part of this report. The CSR policy is available on the website of the Company at <a href="https://www.rexnordindia.com//Policies.aspx">https://www.rexnordindia.com//Policies.aspx</a> The role of the committee has been defined as per section 135 of the Companies Act, 2013 read with The Companies (Corporate Social Responsibility Policy) Rules, 2014 and Schedule VII thereof.

#### CODE OF CONDUCT:

Your Company is committed to conducting its business in accordance with the applicable laws, rules and regulations and highest standards of business ethics. In recognition thereof, the Board of Directors has implemented a Code of Conduct for adherence by the Directors, Senior Management Personnel and Employees of the Company. This Code of Conduct deals with ethical issues and also foster a culture of accountability and integrity. The Code is in accordance with the requirements of Listing Regulations has been posted on the Company's website <a href="https://www.rexnordindia.com/Policies.aspx">https://www.rexnordindia.com/Policies.aspx</a>

All the Board Members and Senior Management Personnel have confirmed compliance with the Code.

#### PARTICULARS OF EMPLOYEES:

The information required pursuant to Section 197 read with rule 5 of the Companies (Appointment and Remuneration of Managerial Personnel) Rules, 2014 is appended as **Annexure 'D' & 'E'** forms part of this Report.

#### INTERNAL CONTROL SYSTEMS AND THEIR ADEQUACY:

The Company has an Internal Control System, commensurate with the size, scale and complexity of its operations. The internal audit functions of the Company are carried out by a firm of Chartered Accountants. The scope and authority of the Internal Audit function is defined by the Audit Committee. The Internal Auditors reports to the Chairman of the Audit Committee of the Board.

The Internal Auditor monitors and evaluates the efficacy and adequacy of internal control system in the Company, its compliance with operating systems, accounting procedures and policies of the Company.

Based on the report of internal auditors, the Company undertakes corrective action in their respective areas and thereby strengthens the controls. Significant audit observations and recommendations along with corrective actions thereon are presented to the Audit Committee of the Board.

#### INTERNAL FINANCIAL CONTROLS OVER FINANCIAL REPORTING:

The Company has documented its internal financial controls considering the essential components of various critical processes, physical and operational. This includes its design, implementation and maintenance, along with periodical internal review of operational effectiveness and sustenance, which are commensurate with the nature of its business and the size and complexity of its operations.

This ensures orderly and efficient conduct of its business, including adherence to the Company's policies, safeguarding of its assets, prevention of errors, accuracy and completeness of the accounting records and the timely preparation of reliable financial information. The internal financial controls with reference to the financial statements were adequate and operating effectively.

#### RISK MANAGEMENT:

Your Company recognizes that risk is an integral part of business and is committed to managing the risks in a proactive and efficient manner; your Company periodically assesses risks in the internal and external environment, along with the cost of treating risks and incorporates risk treatment plans in the strategy, business and operational plans.

The Company has a Risk Management Policy with the Objective to formalize the process of Identification of Potential risk and adopt appropriate risk mitigation measures through a risk management structure. The Policy is a step by the Company towards strengthening the existing internal controls and updating the same as may be required from time to time.

#### VIGIL MECHANISM / WHISTLE BLOWER POLICY:

The Company has adopted a Whistle Blower Policy to provide a formal mechanism to the Directors and Employees to report their concerns about unethical behaviour, actual or suspected fraud or violation of the Company's Code of Conduct or Ethics Policy. The policy provides for adequate safeguards against victimization of employees who avail of the mechanism and also provides for direct access to the Chairman of the Audit Committee. It is affirmed that no personnel of the Company have been denied access to the Audit Committee. The Whistle Blower Policy has been posted on the website of the Company www.rexnordindia.com

# DISCLOSURE UNDER THE SEXUAL HARASSMENT OF WOMEN AT WORK PLACE (PREVENTION, PROHIBITION AND REDRESSAL) ACT, 2013:

The Company has a Policy on prohibition, prevention and redressal of sexual harassment of women at workplace and matters connected therewith or incidental thereto covering all the aspects as contained under "The Sexual Harassment of Women at Work Place (Prevention, Prohibition and Redressal) Act, 2013".

During the financial year 2022-2023, no complaint was received under the policy.

# PARTICULARS REGARDING CONSERVATION OF ENERGY, TECHNOLOGY ABSORPTION AND FOREIGN EXCHANGE EARNING AND OUTGO:

The information on conservation of energy, technology absorption and foreign exchange earnings and outgo pursuant to Section 134(3)(m) of the Companies Act, 2013, read with the Rule 8(3) of the Companies (Accounts) Rules, 2014 is given as under:

#### A. CONSERVATION OF ENERGY:

Efficient use of energy in all form has been a consistent corporate thrust in the Company. Better maintenance of equipment's, improved operating



practice and installation of most modern machinery has resulted in lot of saving in energy cost and consumption of raw materials.

- (i) The Company is consistently doing research in the field of saving energy by implementing new cost-effective ideas. The steps taken during the year for conservation of energy are as under:
  - Due consideration has been given to energy consumption while procuring equipment's.
  - As a responsible Corporate Citizen and in adherence to our climate change strategy, Company is continuously taking effective steps to conserve energy.
  - With the installation of solar energy plant, the Company is saving a substantial cost of power consumption.
  - Except the emergency lights, all lights and electrical gadgets are turned off after working hours and on holidays at office premises of the Company to help in minimizing the energy consumption.
- (ii) The Steps taken by the Company for utilizing alternate source of energy: The Company is constantly exploring avenues for cost saving as an ongoing process.
- (iii) The Capital invested on energy equipment's: ₹ 4.34 lakhs on Solar Energy plant

#### B. TECHNOLOGY ABSORPTION:

#### a) Research & Development

The Research & Development department of the Company has been arduously working to provide quality and value for money to the customer in keeping with market trends. Research and Development is being carried out in the following areas.

- Making design modifications in the products so as to simplify the manufacturing process and enhance productivity.
- Developing Jigs, Fixtures and devices to increase productivity.
- Improvements to tool design.
- Up gradation of machines.
- Design and development of special machines required for increasing capacity.
- Development of equipment required for testing product reliability at various stages.

#### b) Technology absorption, adaptation and innovation.

Technology for the manufacture of Instrument Cooling Fans of various sizes has been successfully absorbed.

#### C. FOREIGN EXCHANGE EARNED AND USED:

The particulars regarding foreign exchange earnings and expenditure during the Financial Year 2022-2023 is as under:

(₹ in Lakhs)

Particulars	2022-2023	2021-2022
Foreign Exchange Earning	1446.93	1513.15
Foreign Exchange Outgo	2606.17	1512.06

#### ENVIRONMENT AND SAFETY:

The Company is committed to:

- Maintain an organizational culture of Health, Safety & Environmental excellence by conducting its business in a manner that will promote consistent development.
- Safe work, resource conservation, waste management and emergency response measures for continual improvement in performance.
- Design, construct, operate & maintain its facilities while assuring the best material and service quality and operate in a way that mitigates and minimizes risks and hazards.
- Prevention of ill-health, injuries and pollution by adopting best practices, carrying out periodic risk assessments, reviews, inspections and providing awareness to employees and concerned stakeholders.

#### **DEPOSITORY SERVICES:**

The Company's Equity Shares have been admitted to the depository mechanism of the National Securities Depository Limited (NSDL) and also the Central

Depository Services Limited (CDSL). As a result, the investors have an option to hold the shares of the Company in a dematerialized form in either of the two Depositories. The Company has been allotted ISIN No. INE687C01012.

Shareholders therefore are requested to take full benefit of the same and lodge their holdings with Depository Participants [DPs] with whom they have their Demat Accounts for getting their holdings in electronic form.

# DISCLOSURES WITH RESPECT TO DEMAT SUSPENSE ACCOUNT/ UNCLAIMED SUSPENSE ACCOUNT

The Company is in process of opening of Demat Suspense Account.

MATERIAL CHANGES AND COMMITMENT IF ANY AFFECTING THE FINANCIAL POSITION OF THE COMPANY OCCURRED BETWEEN THE END OF THE FINANCIAL YEAR TO WHICH THE FINANCIAL STATEMENTS RELATE AND THE DATE OF THE REPORT:

No material changes and commitments affecting the financial position of the Company occurred between the end of the financial year to which this financial statement relate and on the date of this report.

# THE DETAILS OF SIGNIFICANT AND MATERIAL ORDERS PASSED BY THE REGULATORS OR COURTS OR TRIBUNALS IMPACTING THE GOING CONCERN STATUS AND COMPANY'S OPERATIONS IN FUTURE:

There were no significant or material orders which were passed by the Regulators or Courts or Tribunals which impact the going concern status and the Company's operations in future.

# CORPORATE GOVERNANCE & MANAGEMENT DISCUSSION AND ANALYSIS REPORT:

Pursuant to Regulation 15(2) read with Schedule V of SEBI Listing Regulations the Corporate Governance and Management Discussion & Analysis Report, which form an integral part of this Report, are set out as separate <a href="Annexure's F">Annexure's F">A G"</a>, together with the Certificate from the Auditors of the Company regarding compliance with the requirements of Corporate Governance as stipulated in Listing Regulations.

The Company is complying with the Regulations of SEBI Listing Regulations with regard to Corporate Governance and reports to that effect are regularly filed with the Stock Exchange.

#### **BUSINESS RESPONSIBILITY REPORTING:**

The Business Responsibility Reporting as required by Regulation 34(2) of the SEBI Listing Regulations is not applicable to the Company for the financial year ending March 31, 2023.

#### FINANCIAL YEAR:

The Company and its subsidiary Company in India have been following April to March as the Financial Year.

# COMPLIANCE WITH SECRETARIAL STANDARDS ON BOARD AND ANNUAL GENERAL MEETINGS:

The Company has complied with secretarial standards issued by the Institute of Company Secretaries of India on Board Meetings and Annual General Meetings.

THE DETAILS OF APPLICATION MADE OR ANY PROCEEDING PENDING UNDER THE INSOLVENCY AND BANKRUPTCY CODE, 2016 (31 OF 2016) DURING THE YEAR ALONGWITH THEIR STATUS AS AT THE END OF THE FINANCIAL YEAR.

During the year under review, no such application or proceeding has been initiated or pending against the Company. The requirement to disclose the details of application made or any proceeding pending under the Insolvency and Bankruptcy Code, 2016 (31 of 2016), during the year along with their status as at the end of the financial year is not applicable.

# THE DETAILS OF DIFFERENCE BETWEEN AMOUNT OF THE VALUATION DONE AT THE TIME OF ONE TIME SETTLEMENT AND THE VALUATION DONE WHILE TAKING LOAN FROM THE BANKS OR FINANCIAL INSTITUTIONS ALONG WITH THE REASONS THEREOF.

The requirement to disclose the details of difference between amount of the valuation done at the time of onetime settlement and the valuation done while taking loan from the Banks or Financial Institutions along with the reasons thereof, is not applicable.

#### ISO CERTIFICATION:

The Company's products are awarded as ISO 9001:2015 Certification.



#### ACKNOWLEDGMENT:

The Directors wish to convey their appreciation to the Company's shareholders, customers, suppliers, bankers and distributors for the support they have given to the Company and the confidence, which they have reposed in its management and the employees for the commitment and dedication shown by them.

> For and on behalf of the Board of Directors REXNORD ELECTRONICS AND CONTROLS LIMITED

KISHORECHAND TALWAR CHAIRMAN & MANAGING DIRECTOR (DIN: 00351751)

Registered Office:

92-D Govt. Ind. Estate, Charkop, Kandivali (W), Mumbai - 400 067

Date: May 30, 2023



#### ANNEXURE 'A' TO THE DIRECTORS' REPORT 2022-2023

#### Form AOC-1

(Pursuant to first proviso to sub-section (3) of section 129 read with rule 5 of Companies (Accounts) Rules, 2014)

Statement containing salient features of the financial statement of subsidiaries/associate companies/joint ventures

#### Part "A": Subsidiaries

(Information in respect of each subsidiary to be presented with amounts  $\overline{\epsilon}$  in Lakhs)

Sr. No.	Particulars	Details
1.	Name of the subsidiary	Rexnord Enterprise Private Limited
2.	Reporting period for the subsidiary concerned, if different from the holding company's reporting period	Same as Holding Company
3.	Reporting currency and Exchange rate as on the last date of the relevant financial year in the case of foreign subsidiaries	Not Applicable
4.	Share capital	Authorised Share Capital: 300.00
		Paid Up Share Capital: 200.00
5.	Reserves & surplus (Other equity)	(115.02)
6.	Total assets	118.69
7.	Total Liabilities (excluding share capital and reserves & surplus)	33.71
8.	Investments	-
9.	Turnover	-
10.	Profit before taxation	(6.89)
11.	Provision for taxation	-
12.	Profit after taxation	(6.89)
13.	Proposed Dividend	-
14.	% of shareholding	100%

#### Part "B": Associates and Joint Ventures

Statement pursuant to Section 129 (3) of the Companies Act, 2013 related to Associate Companies and Joint Ventures: Not Applicable

For and on behalf of the Board of Directors **Rexnord Electronics and Controls Limited** 

Kishore Chand Talwar Chairman & Managing Director DIN 00351751 Nainy K. Tanna Wholetime Director DIN 00351762 Krishnamoorthy Krishnan Director DIN 08129657

Kundan Talwar Chief Financial Officer Shweta Kalantri Company Secretary



#### ANNEXURE 'B' TO THE DIRECTORS' REPORT 2022-23

#### FORM NO. MR-3

#### SECRETARIAL AUDIT REPORT

#### FOR THE FINANCIAL YEAR ENDED MARCH 31, 2023

(Pursuant to Section 204(1) of the Companies Act, 2013 and Rule No.9 of the Companies (Appointment and Remuneration Personnel) Rules, 2014)

To, The Members,

#### REXNORD ELECTRONICS AND CONTROLS LIMITED

92-D, Govt Ind. Estate, Charkop, Kandivali (West), Mumbai – 400067.

We have conducted the Secretarial Audit of the compliance of applicable statutory provisions and the adherence to good corporate practices by **REXNORD ELECTRONICS AND CONTROLS LIMITED** (hereinafter called the Company). Secretarial Audit was conducted in a manner that provided us a reasonable basis for evaluating the corporate conducts/statutory compliances and expressing our opinion thereon.

Based on our verification of the Company's books, papers, minute books, forms and returns filed and other records maintained by the Company and also the information provided by the Company, its officers, agents and authorized representatives during the conduct of Secretarial Audit, we hereby report that in our opinion, the Company has, during the audit period covering the Financial Year ended on **March 31, 2023,** complied with the statutory provisions of the applicable Acts listed hereunder and also that the Company has proper Board-processes and compliance-mechanism in place to the extent, in the manner and subject to the reporting made hereinafter:

We have examined the books, papers, minute books, forms and returns filed and other records maintained by **REXNORD ELECTRONICS AND CONTROLS LIMITED** for the Financial Year ended on March 31, 2023 according to the provisions of:

- i. The Companies Act, 2013 ("the Act") and the rules made thereunder,
- ii. The Foreign Exchange Management Act, 1999 ("FEMA") and the Rules and Regulations made thereunder to the extent of Foreign Direct Investment; [Not applicable during the period of audit]
- iii. The Depositories Act, 1996 and the regulations and bye-laws framed thereunder;
- iv. The Securities Contracts (Regulation) Act, 1956 ('SCRA) and the rules made thereunder;
- v. The Regulations and Guidelines prescribed under the Securities and Exchange Board of India Act, 1992 ('SEBI Act') viz
  - a) Securities and Exchange Board of India (Prohibition of Insider Trading) Regulations, 2015.
  - b) The Securities and Exchange Board of India (Substantial Acquisition of Shares and Takeovers) Regulations, 2011.
  - c) The Securities and Exchange Board of India (Listing Obligations and Disclosure Requirements) Regulations, 2015.
  - d) The Securities and Exchange Board of India (Issue of Capital and Disclosure Requirements) Regulations, 2009; [Not applicable during the period of audit]
  - e) Securities and Exchange Board of India (Share Based Employee Benefits and Sweat Equity) Regulations, 2021; [Not applicable during the period of audit]
  - f) The Securities and Exchange Board of India (Issue and Listing of Debt Securities) Regulations. 2008; [Not applicable during the period of audit]
  - g) The Securities and Exchange Board of India (Delisting of Equity Shares) Regulations, 2009; [Not applicable during the period of audit]
  - h) The Securities and Exchange Board of India (Buyback of Securities) Regulations, 1998; [Not applicable during the period of audit]

We have also examined compliance with the applicable clauses of the following:

- i. Secretarial Standards 1 & 2 with respect to Board and General meetings, respectively, issued by The Institute of Company Secretaries of India.
- ii. The Listing Agreement entered into by the Company with BSE Limited read with the SEBI (Listing Obligations and Disclosure Requirements) Regulations, 2015.

Further, the Company being into manufacturing and trading of Instrument Cooling Fans, Motors and other related goods, there are no specific applicable laws to the Company, which requires approvals or compliances under any Act or Regulations.

During the period under review, the Company has complied with the provisions of the Act, Rules, Regulations, Guidelines, Standards, etc. as mentioned above, to the extent applicable.

We report having regard to the compliance system prevailing in the Company and as per explanations and management representations obtained and relied upon by us the Company has adequate systems and processes commensurate with the size and operations of the Company to monitor and ensure compliance with applicable laws, rules, regulations and guidelines etc.

We report that the Compliance by the Company of applicable financial laws, like Direct, Indirect tax laws and Goods and Service Tax Act, has not been reviewed in this Audit since the same has been subject to review by statutory auditor and other designated professionals.

We further report that:

- 1. The Board of Directors of the Company is duly constituted with proper balance of Executive Directors, Non-Executive Directors and Independent Directors. There were no changes in the composition of the Board of Directors that took place during the period under review.
- 2. That there are adequate systems and processes in the Company commensurate with the size and operations of the Company to monitor and ensure compliance with applicable laws, rules, regulations and guidelines.
- 3. Adequate notice is given to all Directors to schedule the Board Meetings, Board Committee Meetings, agenda and detailed notes on agenda were sent well in advance and a system exists for seeking and obtaining further information and clarifications on the agenda items before the meeting and for meaningful participation at the meeting. Majority decisions are carried through while the dissenting members' views, if any, are captured and recorded as part of Minutes.



We further report that during the audit period, no events/actions occurred which had a major bearing on the Company's affairs in pursuance of the above referred laws, rules, regulations, guidelines, standards etc.

As informed, the Company has responded appropriately to notices received from various statutory/regulatory authorities including initiating actions for corrective measures, wherever found necessary.

#### For GMJ & ASSOCIATES

Company Secretaries ICSI Unique Code P2011MH023200

#### **CS MAHESH SONI**

Partner

Membership No: FCS 3706 Certificate of Practice No.: 2324 UDIN: F003706E000436688 Peer Review Certificate No.: 647/2019

PLACE: Mumbai DATE : May 30, 2023

Note: This report is to be read with our letter of even date which is annexed as 'ANNEXURE A' and forms an integral part of this report.

#### ANNEXURE A

To,

The Members

#### REXNORD ELECTRONICS AND CONTROLS LIMITED

92-D, Govt Ind. Estate, Charkop,

Kandivali (West) Mumbai - 400067.

Our report of even date is to be read along with this letter:

- Maintenance of secretarial records is the responsibility of management of the Company. Our responsibility is to express an opinion on these secretarial records based on our audit.
- 2. We have followed the audit practices and processes as were appropriate to obtain reasonable assurance about the correctness of the contents of the Secretarial records. The verification was done on test basis to ensure that correct facts are reflected in secretarial records. We believe that the processes and practices, we followed provide a reasonable basis for our opinion.
- We have not verified the correctness and appropriateness of financial records and books of accounts of the Company.
- 4. Wherever required, we have obtained the Management Representation about the compliance of laws, rules and regulations and happening of events, etc.
- The compliance of the provisions of corporate and other applicable laws, rules and regulations, standards is the responsibility of the management. Our 5. examination was limited to the verification of procedures on test basis.
- The Secretarial Audit Report is neither an assurance as to the future viability of the Company nor of the efficacy or effectiveness with which the management has 6 conducted the affairs of the Company.

#### For GMJ & ASSOCIATES

Company Secretaries ICSI Unique Code P2011MH023200

#### **CS MAHESH SONI**

Partner

Membership No: FCS 3706 Certificate of Practice No.: 2324 UDIN: F003706E000436688

Peer Review Certificate No.: 647/2019

PLACE: Mumbai DATE : May 30, 2023



#### **ANNEXURE 'C' TO BOARDS REPORT 2022-2023**

#### ANNUAL REPORT ON CORPORATE SOCIAL RESPONSIBILITY (CSR) ACTIVITIES

#### 1. Brief outline on CSR Policy of the Company

The Board of Directors of Rexnord Electronics and Controls Limited, after considering the recommendations of the CSR Committee, has approved this CSR Policy for the Company. As required under section 135(4) of the Companies Act, 2013, this policy is uploaded on the company's website www.rexnordindia.com. As per the CSR policy, Promotion of Education which inter-alia includes creation of infrastructure and necessary facilities, are the focus areas for CSR engagement.

#### 2. Composition of CSR Committee:

Sr. No	Name of Director	Designation/Nature of Directorship	Number of meetings of CSR Committee held during the year	Number of meetings of CSR Committee attended during the year
1.	Krishnamoorthy Krishnan	Chairperson (Independent Director)	1	1
2.	Ayyaswami Sundaram	Member (Independent Director)	1	1
3.	Nainy K. Tanna	Member (Wholetime Director)	1	1

- The web-link where Composition of CSR committee, CSR Policy and CSR projects approved by the Board are disclosed on the website of the Company at https://www.rexnordindia.com/Policies.aspx
- 4. The details of Impact assessment of CSR projects carried out in pursuance of sub-rule (3) of rule 8 of the Companies (Corporate Social responsibility Policy) Rules, 2014: Not Applicable
- 5. (a) Average net profit of the Company as per section 135(5): ₹ 697.34 lakhs
  - (b) Two percent of average net profit of the Company as per section 135(5): ₹ 13.95 lakhs
  - (c) Surplus arising out of the CSR projects or programs or activities of the previous financial years: Nil
  - (d) Amount required to be set off for the financial year, if any: Nil
  - (e) Total CSR obligation for the financial year (b+c-d): ₹ 13.95 lakhs
- 6. (a) Amount spent on CSR Projects (both Ongoing Project and other than Ongoing Project): ₹ **15 lakhs** 
  - (b) Amount spent in Administrative Overheads: NIL
  - (c) Amount spent on Impact Assessment, if applicable: NIL
  - (d) Total amount spent for the Financial Year [(a)+(b)+(c)]: ₹ 15 lakhs
  - (e) CSR amount unspent for the financial year:

	Amount Unspent (₹ In Lakhs)				
Total Amount Spent for the Financial Year	• • • • • • • • • • • • • • • • • • • •		•		
Amount		Date of transfer	Name of the Fund	Amount	Date of transfer
₹ 15 lakhs	-	-	-	-	-

(f) Excess amount for set off, if any:

Sr. No.	Particular	Amount (₹ In Lakhs)
(i)	Two percent of average net profit of the Company as per section 135(5)	13.95
(ii)	Total amount spent for the Financial Year	15.00
(iii)	Excess amount spent for the financial year [(ii]-(i)]	1.05
(iv)	Surplus arising out of the CSR projects or programs or activities of the previous financial years, if any	-
(v)	Amount available for set off in succeeding financial years [(iii)-(iv)]	-

7. Details of Unspent CSR amount for the preceding three financial years: NIL

Sr. No.	Preceding Financial Year.	Amount transferred to Unspent CSR Account under	Balance Amount in Unspent CSR Account under	Amount spent in the reporting Financial Year	Amount transferred to a Fund as specified under Schedule VII as per second proviso to subsection (5) of section 135, if any		Amount remaining to be spent in succeeding	Deficiency, if any
		section 135 (6)	subsection (6) of section 135		Amount (in ₹)	Date of transfer	financial years. (in ₹)	
1.	2022	-	-	-	-	-	-	-
2.	2021	-	-	-	-	-	-	-
3.	2020	-	-	-	-	-	-	-

8. Whether any capital assets have been created or acquired through Corporate Social Responsibility amount spent in the Financial Year: No



Furnish the details relating to such asset(s) so created or acquired through Corporate Social Responsibility amount spent in the Financial Year: NA

Sr. No.	Short particulars of the property or	Pincode of the property or	Date of creation	Amount of CSR amount spent	Details of entity/ A	Authority/ beneficiary owner	of the registered	
	asset(s) [including complete address and location of the property]	asset(s)			CSR Registration Number, if applicable	Name	Registered address	
	Not Aplicable							

9. Specify the reason(s), if the Company has failed to spend two per cent of the average net profit as per section 135(5).: Not Applicable

For and on behalf of the Board of Directors REXNORD ELECTRONICS AND CONTROLS LIMITED

KISHORE CHAND TALWAR CHAIRMAN & MANAGING DIRECTOR (DIN: 00351751)

Place: Mumbai Dated: May 30, 2023 KRISHNAMOORTHY KRISHNAN

CHAIRPERSON, CSR COMMITTEE DIRECTOR

(DIN: 08129657)



### **ANNEXURE 'D' TO DIRECTORS REPORT 2022-2023**

#### Disclosure in the Board's Report under Rule 5 of Companies (Appointment & Remuneration) Rules, 2014

1. The Ratio of the remuneration of each director to the median remuneration of the employees of the company for the financial year 2022-23

Director's Name	Ratio to median Remuneration
Mr. Kishorechand Talwar	63.73:1
Mrs. Nainy Kunal Tanna	21.18:1
Mr. Sriram Srinivasan	00.23:1
Mr. Ayyaswami Sundaram	00.23:1
Mr. Krishnamoorthy Krishnan	00.23:1

2. The percentage increase/(decrease) in remuneration of each Director, Chief Financial Officer, Chief Excecutive Officer, Company Secretary or Manager if any in the financial year 2022-23 compared to financial year 2021-22.

Director's/CFO/CEO/CS/Mgr Name	% age increase in remuneration
Mr. Kishore Chand Talwar	0.24%
Mrs. Nainy Kunal Tanna	0.56%
Mr. Sriram Srinivasan	-14.29%
Mr. Ayyaswami Sundaram	0.00%
Mr. Krishnamoorthy Krishnan	-14.29%
Ms. Shweta Rishiraj Kalantri	0.48%
Mr. Kundan Talwar	-0.01%

- 3. Percentage increase/(decrease) in the median remuneration of employees in the financial year 2022-23 compared to 2021-22: 9.98%
- 4. Number of permanent employees on the rolls of the company: 87 employees as on 31.03.2023
- 5. Average percentile increase/(decrease) in salaries of Employees other than managerial personnel : 38.83% and percentile increase/(decrease) in the Managerial remuneration is 00.26%
- 6. It is hereby affirmed that the remuneration paid is as per the Remuneration Policy for Directors, Key Managerial Personnel and other Employees.

For and on behalf of the Board of Directors REXNORD ELECTRONICS AND CONTROLS LIMITED

KISHORE CHAND TALWAR CHAIRMAN & MANAGING DIRECTOR (DIN: 00351751)

#### Registered Office:

92-D Govt. Ind. Estate, Charkop, Kandivali (W), Mumbai - 400 067

Date: May 30, 2023



#### **ANNEXURE 'E' TO DIRECTORS REPORT 2022-2023**

STATEMENT OF PARTICULARS OF EMPLOYEES PURSUANT TO PROVISIONS OF SECTION 197(12) OF THE COMPANIES ACT 2013 READ WITH THE RULES 5(2) AND 5(3) OF THE COMPANIES (APPOINTMENT AND REMUNERATION OF MANAGERIAL PERSONNEL) RULES, 2014 FOR THE YEAR ENDED 31-03-2023

a) Employed throughout the financial year and was in receipt of remuneration for the year in aggregate of not less than ₹ 1,02,00,000/-

	Name	Age	Designation	Qualification	Experience	Nature of Employment	Remuneration (₹ In lakhs)	Date of Commencement of employment	Last employment/ Designation	% of Shareholding	Relatives
- 1	Mr. Kishore Chand Talwar	70	Managing Director	B.A. (Diploma in Export Marketing)	34 Years	Permanent	166.31	July 4, 1988	Not Applicable		Mrs. Nainy Kunal Tanna and Mr. Kundan Talwar

- b) Employed for a part of the financial year and was in receipt of remuneration at a rate in aggregate not less than ₹ 8,50,000/- per month : Not Applicable
- c) Employed throughout the financial year or part thereof, was in receipt of remuneration in that year which, in the aggregate, or as the case may be, at a rate which, in the aggregate, is in excess of that drawn by the managing director or whole-time director or manager and holds by himself or along with his spouse and dependent children, not less than two percent of the equity shares of the company: **Not Applicable**

For and on behalf of the Board of Directors REXNORD ELECTRONICS AND CONTROLS LIMITED

KISHORECHAND TALWAR

CHAIRMAN & MANAGING DIRECTOR

(DIN: 00351751)

Registered Office: 92-D Govt. Ind. Estate, Charkop, Kandivali (W), Mumbai - 400 067

Date: May 30, 2023



#### **ANNEXURE 'F' TO DIRECTORS' REPORT 2022-2023**

#### REPORT ON CORPORATE GOVERNANCE

Report on Corporate Governance in accordance with Regulation 34(3) read with Schedule V of The SEBI (Listing Obligations and Disclosure Requirements) Regulations, 2015 ("Listing Regulations"), and forming part of the Directors' Report for the year ended March 31, 2023.

Corporate Governance and Statement on Company's philosophy on Code of Governance:

Rexnord Electronics and Controls Limited ("the Company" or "Rexnord") is committed to do business in an efficient, responsible, honest and ethical manner. The core values of the Company's Governance process include independence, integrity, accountability, transparency, responsibility and fairness.

The Corporate Governance structure specifies the distribution of rights, responsibilities and powers among different participants in the corporation. All strategic decisions regarding investment, diversification, major decisions regarding procurement, commercial and finance are preceded ahead after approval of the Board.

The Company is also committed to enhance shareholders value in the fair and transparent manner and has been in the forefront for bench marking itself with the best business practices globally.

#### Roles of various constituents of Corporate Governance in the Company

#### a) Board of Directors (Board):

The Directors of the Company are in a fiduciary position, empowered to oversee the management functions with a view to ensure its effectiveness and enhancement of stakeholder value. The Board reviews and approves management's strategic business plan & business objectives and monitors the Company's strategic direction.

#### b) Chairman & Managing Director (CMD):

The CMD is the Chairman of the Board and also the Managing Director of

the Company. His primary role is to provide leadership to the Board and the Management for realizing the approved strategic business plan and business objectives. He presides over the meetings of the Board and the Shareholders.

#### c) Non-Executive Independent Directors:

The Non-Executive Directors play a vital role in improving the Board effectiveness with their independent judgment on issues of strategy, performance, resources, standards of conduct etc., besides providing the Board with valuable inputs.

#### **BOARD OF DIRECTORS:**

#### a) Composition and Committee

As on March 31, 2023 the Board consists of Five (5) Directors. Besides the Chairman & Managing Director, who is an Executive Director, the Board comprises of One (1) Executive Woman Director and Three (3) Independent Directors. The composition of the Board represents an optimal mix of eminent personalities from various walks of life having rich experience in the field of marketing, finance, industry, business and management.

The Board met Six (6) times during the year on May 04, 2022, May 30, 2022, June 24, 2022, August 10, 2022, November 14, 2022 and January 28, 2023. The maximum time gap between any two consecutive meetings did not exceed One Hundred and Twenty days. The necessary quorum was present for all the meetings.

The details of composition of the Board, category, attendance of Directors at Board Meetings held during the financial year and last Annual General Meeting, number of other directorships and committee chairmanships / memberships, excluding this listed entity are given herein below.

Sr No	Name of Director	Category	No. of Board Meeting attended	Attendance at last AGM		npanies in ectorships neld	position he	ommittee eld in public panies	entities directo Company and the cat	other listed where the ors of the are director egory of their torship
		at			Public	Private	Member	Chairman	Other Listed Entity	Category
1.	Mr. Kishore Chand Talwar (CMD)	Promoter and Executive Director	6	Yes	-	1	-	-	-	-
2.	Mrs. Nainy Kunal Tanna (WTD)	Promoter and Executive Director	6	Yes	-	1	-	-	-	-
3.	Mr. Ayyaswami Sundaram	Non-Executive Independent Director	6	Yes	-	1	-	-	-	-
4.	Mr. Krishnamoorthy Krishnan	Non-Executive Independent Director	6	Yes	1	-	2	1	D C W Limited	Non- Executive Independent Director
5.	Mr. Sriram Shrinivasan	Non-Executive Independent Director	6	Yes	-	-	-	-	-	-

CMD stands for Chairman & Managing Director, WTD stands for Whole-time Director.

#### Note:

- 1. Nos. of other Directorships of Companies excludes foreign companies and Section 8 companies.
- 2. Membership/Chairmanship in only Audit Committee and Stakeholders Relationship Committee has been considered for Committee positions as per the Listing Regulations.
- 3. As mandated by Regulation 26 of Listing Regulations, none of the Directors are members of more than 10 Board level committees, nor are they Chairpersons of more than 5 committees in which they are members of such committees.
- 4. None of the Directors of the Company hold directorships in more than 7 Listed Companies w.e.f. 1st April, 2020. Further, none of the Director acts as a member of more than 10 committees or acts as a chairman of more than 5 committees across all Listed Companies.



#### Relationships between Directors inter-se:

Mr. Kishore Chand Talwar (Chairman and Managing Director) is related to Mrs. Nainy Kunal Tanna (Whole Time Director) and Mr. Kundan Talwar (Chief Financial Officer) as their Father. None of the other Directors except as aforementioned are related to each other.

#### Shareholding of Independent Directors:

None of the Non-Executive Independent Directors hold Equity Shares of the Company in their own name as on 31st March, 2023.

#### b) Minimum information being placed before the Board on occurrence of specific events:

The Board has complete access to all information with the Company.

All Board meetings are governed by a structured agenda which is backed by comprehensive background information. Inter-alia, the following information is regularly provided to the Board, as part of the agenda papers well in advance of the Board meetings, or is tabled in the course of the Board meeting.

- Annual operating plans and budgets and any updates.
- · Capital budgets and any updates.
- Quarterly results for the Company and its operating divisions or business segments.
- Minutes of meetings of audit committee and other committees of the Board.
- The information on recruitment and remuneration of senior officers just below the Board level, including appointment or removal of Chief Financial Officer and the Company Secretary.
- Show cause, demand, prosecution notices and penalty notices which are materially important.
- Fatal or serious accidents, dangerous occurrences, any material effluent or pollution problems.
- Any material default in financial obligations to and by the Company, or substantial non-payment for goods sold by the Company.
- Any issue, which involves possible public or product liability claims
  of substantial nature, including any judgement or order which, may
  have passed strictures on the conduct of the Company or taken an
  adverse view regarding another enterprise that can have negative
  implications on the Company.
- Details of any joint venture or collaboration agreement.
- Any transactions that involves substantial payment towards goodwill, brand equity, or intellectual property.
- Significant labour problems and their proposed solutions. Any significant development in Human Resources/ Industrial Relations front like signing of wage agreement, implementation of Voluntary Retirement Scheme etc.
- Sale of material nature, of investments, assets, which is not in normal course of business.
- Quarterly details of foreign exchange exposures and the steps taken by management to limit the risks of adverse exchange rate movement, if material.
- Non-compliance of any regulatory, statutory or listing requirements and shareholders service such as non-payment of dividend, delay in share transfer etc.

The Board has an effective post meeting follow up procedure. The Action taken report on the decisions taken in a meeting is placed at the immediately succeeding meeting for information of the Board.

The Board has established procedures to enable the Board to periodically review compliance reports of all laws applicable to the Company, prepared by the Company, as well as steps taken by the Company to rectify instances of non-compliance.

The performance evaluation of the Independent Directors has been carried out by the entire Board of Directors to its satisfaction. In the above evaluation process the Directors, who were subjected to evaluation did not participate.

#### c) Board Procedures:

Agenda papers containing all necessary information/documents are made available to the Board in advance to enable the Board to take informed decisions and to discharge its functions effectively. Where it is not

practicable to attach the relevant information as a part of agenda papers, the same are tabled at the Meeting of the Board.

#### COMMITTEES OF BOARD:

Currently the Board has 4 (Four) Committees: The Audit Committee, Nomination & Remuneration Committee, Stakeholders Relationship Committee and Corporate Social Responsibility Committee. The Composition of various committees and compliances, as per the applicable provisions of the Companies Act, 2013 and the Rules thereunder and SEBI (Listing Obligations & Disclosure Requirements) Regulations, 2015 are as follows:

#### AUDIT COMMITTEE:

The Audit Committee of the Company is constituted in accordance with the Regulation 18 of SEBI (Listing Obligations & Disclosure Requirements) Regulations, 2015 read with Section 177 of the Companies Act, 2013 comprising of Three (3) qualified members (i.e. 2 Independent Directors and 1 Executive Director) All the members have financial and accounting knowledge.

The Committee acts as a link between the Management, the Internal Auditors, the Statutory Auditors and the Board of Directors of the Company. The Committee focuses its attention on monitoring the financial reporting system within the Company, considering Quarterly & Annual Financial Results of the Company and submitting its observations to the Board of Directors before its adoption by the Board, review of the internal control system, audit methodology and process, major accounting policies and practice, compliance with accounting standards. Committee also reviews the legal compliance reporting system.

- a) The terms of reference of the Audit Committee in accordance with section 177 (4) of the Companies Act, 2013 and SEBI (Listing Obligations & Disclosure Requirements) Regulations, 2015 are as under:
  - Oversight of the Company's financial reporting process and the disclosure of its financial information to ensure that the financial statement is correct, sufficient and credible:
  - Recommendation for appointment, remuneration and terms of appointment of auditors of the Company;
  - Approval of payment to statutory auditors for any other services rendered by the statutory auditors;
  - Reviewing, with the management, the annual financial statements and auditor's report thereon before submission to the Board for approval, with particular reference to:
    - Matters required to be included in the Director's Responsibility Statement to be included in the Board's report in terms of clause (c) of sub-Section 3 of Section 134 of the Companies Act, 2013.
    - b. Changes, if any, in accounting policies and practices and reasons for the same.
    - c. Major accounting entries involving estimates based on the exercise of judgment by management.
    - d. Significant adjustments made in the financial statements arising out of audit findings.
    - e. Compliance with listing and other legal requirements relating to financial statements.
    - f. Disclosure of any related party transactions.
    - g. Modified opinions in the draft audit report.
  - Reviewing, with the management, the quarterly financial statements before submission to the Board for approval;
  - Reviewing, with the management, the statement of uses / application of funds raised through an issue (public issue, rights issue, preferential issue, etc.), the statement of funds utilized for purposes other than those stated in the offer document / prospectus / notice and the report submitted by the monitoring agency monitoring the utilisation of proceeds of a public or rights issue, and making appropriate recommendations to the Board to take up steps in this matter;
  - Review and monitor the auditor's independence and performance, and effectiveness of audit process;
  - Approval or any subsequent modification of transactions of the Company with related parties;
  - Scrutiny of inter-corporate loans and investments;
  - Valuation of undertakings or assets of the Company, wherever it is necessary;



- Evaluation of internal financial controls and risk management systems;
- Reviewing, with the management, performance of statutory and internal auditors, adequacy of the internal control systems;
- · Reviewing the adequacy of internal audit functions;
- Discussion with internal auditors of any significant findings and follow up there on;
- Reviewing the findings of any internal investigations by the internal auditors into matters where there is suspected fraud or irregularity or a failure of internal control systems of a material nature and reporting the matter to the Board:
- Discussion with statutory auditors before the audit commences, about the nature and scope of audit as well as post-audit discussion to ascertain any area of concern;
- To look into the reasons for substantial defaults in the payment to the depositors, debenture holders, shareholders (in case of non-payment of declared dividends) and creditors;
- To review the functioning of the Whistle Blower mechanism;
- Approval of appointment of CFO (i.e., the whole-time Finance Director or any other person heading the finance function or discharging that function) after assessing the qualifications, experience and background, etc. of the candidate;
- Carrying out any other function as is mentioned in the terms of reference of the Audit Committee.
- To review the utilization of loans and/ or advances from/investment by the holding company in the subsidiary exceeding rupees 100 crores or 10% of the asset size of the subsidiary, whichever is lower;
- To consider and comment on rationale, cost-benefits and impact of schemes involving merger, demerger, amalgamation etc., on the listed entity and its shareholder.
- Management discussion and analysis of financial condition and results of operations;
- Management letters / letters of internal control weaknesses issued by the statutory auditors, if any;
- Internal audit reports relating to internal control weaknesses, if any.
- Statement of deviations, if any; in terms of Regulation 32(1) & 32(7) of the Listing Regulations
- Review of appointment, removal and terms of remuneration of the Internal Auditors.

#### b) Composition & Meetings:

The Committee met Four (4) times during the year on May 30, 2022, August 10, 2022, November 14, 2022, and January 28, 2023. The maximum time gap between any two consecutive meetings did not exceed One Hundred and Twenty days. The necessary quorum was present for all the meetings.

The composition of the Audit Committee and the details of meetings attended by its members are given below:

Name of the			Aud	it Commi (2022	No. Meetings	No. of		
Members	Category	Designation	May 30, 2022	Aug 10, 2022	Nov 14, 2022	Jan 28, 2023	Entitled to Attended	Meetings Attended
Mr. Krishnamoorthy Krishnan	Non- Executive Independent	Chairperson	Yes	Yes	Yes	Yes	4	4
Mr. Ayyaswami Sundaram	Non- Executive Independent	Member	Yes	Yes	Yes	Yes	4	4
Mrs. Nainy K. Tanna	Executive Director	Member	Yes	Yes	Yes	Yes	4	4

The Audit Committee invites executives, as it considers appropriate particularly the head of the Finance and Accounts Department, representatives of the statutory auditors to be present at its meetings. The Company Secretary acts as the secretary to the Audit Committee.

The previous Annual General Meeting (AGM) of the Company was held on September 27, 2022 and was attended by Mr. Krishnamoorthy Krishnan, Chairperson of the Audit Committee.

#### NOMINATION AND REMUNERATION COMMITTEE:

The Nomination and Remuneration Committee of the Company is constituted in accordance with the Regulation 19 of SEBI (Listing Obligations & Disclosure Requirements) Regulations, 2015 read with Section 178 of the Companies Act, 2013 comprising of Three (3) Non-executive Independent Directors as members.

# a) Terms of Reference of the Nomination & Remuneration Committee, inter-alia are as follows:

- Formulate the criteria for determining qualifications, positive attributes and independence of a director and recommend to the Board a policy, relating to the remuneration for the Directors, key managerial personnel and other employees.
- For every appointment of an independent director, the Nomination and Remuneration Committee shall evaluate the balance of skills, knowledge and experience on the Board and on the basis of such evaluation, prepare a description of the role and capabilities required of an independent director. The person recommended to the Board for appointment as an independent director shall have the capabilities identified in such description. For the purpose of identifying suitable candidates, the Committee may:
  - a. use the services of an external agencies, if required;
  - b. consider candidates from a wide range of backgrounds, having due regard to diversity; and
  - c. consider the time commitments of the candidates.
- Formulation of criteria for evaluation of Independent Directors and the Board.
- Devising a policy on the Board diversity.
- Identify persons who are qualified to become Directors and who may be appointed in senior management in accordance with the criteria laid down, and recommend to the Board their appointment and removal. Removal should be strictly in terms of the applicable law/s and in compliance of principles of natural justice.
- Recommend to the Board, remuneration including salary, perquisite and commission to be paid to the Company's Executive Directors on an annual basis or as may be permissible by laws applicable.
- To decide whether to extend or continue the term of appointment of the independent Director, on the basis of the report of performance evaluation of independent Directors.
- Recommend to the Board, the Sitting Fees payable for attending the meetings of the Board/Committee thereof, and, any other benefits such as Commission, if any, payable to the Non- Executive Directors.
- Setting the overall Remuneration Policy and other terms of employment of Directors, wherever required.

The role of the committee has been defined as per section 178(3) of the Companies Act, 2013 and SEBI (Listing Obligations & Disclosure Requirements) Regulations, 2015.

#### b) Composition & Meetings:

The Committee met One (1) time during the year on August 10, 2022. The necessary quorum was present throughout the meeting.

The composition of the Nomination and Remuneration Committee and the details of meetings attended by its members are given below:

Name of the Members	Category	Designation	NRC Meetings Dates (2022-2023) August 10, 2022	No. Meetings Entitled to Attended	No. of Meetings Attended
Mr. Krishnamoorthy Krishnan	Non-Executive Independent	Chairperson	Yes	1	1
Mr. Ayyaswami Sundaram	Non-Executive Independent	Member	Yes	1	1
Mr. Sriram Shrinivasan	Non-Executive Independent	Member	Yes	1	1

#### c) Nomination and Remuneration Policy:

 To ensure that the level and components of remuneration is reasonable and sufficient to attract, retain and motivate Directors, KMP and other employees of the quality required to run the Company successfully.



- No director/KMP/ other employee is involved in deciding his or her own remuneration.
- The trend prevalent in the similar industry, nature and size of business is kept in view and given due weightage to arrive at a competitive quantum of remuneration.
- It is to be ensured that relationship of remuneration to the performance is clear & meets appropriate performance benchmarks which are unambiguously laid down and communicated.
- Improved performance should be rewarded by increase in remuneration and suitable authority for value addition in future.
- Remuneration packages should strike a balance between fixed and incentive pay, where applicable, reflecting short and long-term performance objectives appropriate to the Company's working and goals.

#### Following criteria are also to be considered:-

- Responsibilities and duties;
- Time & efforts devoted;
- Value addition:
- Profitability of the Company& growth of its business;
- Analyzing each and every position and skills for fixing the remuneration varietick:
- Standards for certain functions where there is a scarcity of qualified resources.
- Ensuring tax efficient remuneration structures.
- Ensuring that remuneration structure is simple and that the cost to the Company (CTC) is not shown inflated and the effective take home remuneration is not low.
- Other criteria as may be applicable.
  - Consistent application of remuneration parameters across the organization.
  - Provisions of law with regard making payment of remuneration, as may be applicable, are complied.
  - Whenever, there is any deviation from the Policy, the justification / reasons should also be indicated / disclosed adequately.

#### Details of remuneration paid to Executive Directors for the year ended March 31, 2023:

The Company pays remuneration to its Chairman & Managing Director and Whole-time Director by way of Salary, commission, perquisites and allowances. Salary is paid within the range as approved by the Shareholders and as per Schedule V to the Companies Act, 2013. The Board approves all the revisions in salary, perquisites and allowances subject to the overall ceiling prescribed by Section 197 and 198 of the Companies Act, 2013. The Non-Executive Independent Directors have not been paid any remuneration except sitting fees during the Financial Year 2022-2023.

The details of remuneration paid to Executive Directors during the Financial Year 2022-2023 are given below:

(₹ in Lakhs)

Particulars	Mr. Kishore Chand Talwar	Mrs. Nainy K. Tanna
Salary	3.00	3.00
Allowances & Perquisites	110.64	51.91
Bonus	-	-
Pension	-	-
Fixed Components:	-	-
Contribution to Provident Fund	0.36	0.36
Performance linked Incentive	-	-
Commission	52.31	-
Service Contract	-	-
Severance Fees	-	-
Stock Options	-	-
Total	166.31	55.27

#### e) Details of remuneration paid to Non-Executive Directors during the Financial Year 2022-2023 are given below:

Non-Executive Directors are paid sitting fees of  $\ref{thm}$  10,000/- for every meeting of the Board of Directors.

The details of remuneration paid to non-executive directors during the financial year 2022-2023 are as follows:

(₹ in Lakhs)

Particulars	Mr. Krishnamoorthy Krishnan	Mr. Ayyaswami Sundaram	Mr. Sriram Shrinivasan
Sitting Fees (₹ in Lakhs)	0.60	0.60	0.60
Shareholding in the Company	NIL	NIL	NIL

The Non-Executive Independent Directors have not been paid any remuneration except sitting fees during the financial year 2022-2023.

The Company does not have any stock option plans during the year and hence such instrument does not form part of the remuneration package payable to any Executive Director and/or Non-Executive Director.

During the period under review, none of the directors were paid any performance linked incentive.

The performance of Independent Directors was evaluated on the following criteria:

- Exercise of independent judgment in the best interest of Company;
- Ability to contribute to and monitor corporate governance practice;
- Adherence to the code of conduct for independent directors.

The Committee reviewed the performance of the Directors i.e. Non-Executive Independent, Executive Directors and also the senior managerial personnel including Key Managerial Personnel during the year. The Director being evaluated did not participate in the Evaluation process at the time of the respective evaluation process of the individual director.

# f) Details of Equity Shares held by Directors as on March 31, 2023 are given below:

Name	Number of Equity Shares
Mr. Kishore Chand Talwar	53,25,446
Mrs. Nainy Kunal Tanna	3,62,200

#### STAKEHOLDERS RELATIONSHIP COMMITTEE:

The Stakeholders Relationship Committee of the Company is constituted in accordance with the Regulation 20 of SEBI (Listing Obligations & Disclosure Requirements) Regulations, 2015 read with Section 178 of the Companies Act, 2013 comprising of Three (3) Non- Executive Independent Directors as members.

The role and functions of the Stakeholders Relationship Committee are inter-alia include the following:

- Resolving the grievances of security holders of the Company including complaints related to transfer/transmission of shares, non-receipt of annual report, non-receipt of declared dividends, issue of new duplicate certificates, general meeting etc.
- Review of measures taken for effective exercise of voting rights by shareholders
- Review of adherence to the service standards adopted by the listed entity in respect of various services being rendered by the Registrar & Share Transfer Agent.
- Review of the various measures and initiatives taken by the listed entity for reducing the quantum of unclaimed dividends and ensuring timely receipt of dividend warrants/annual reports/statutory notices by the shareholders of the company

The Committee overviews the steps to be taken for further value addition in the quality of service to the investors.

The Company has designated the e-mail ID <a href="mailto:finance@rexnordindia.com">finance@rexnordindia.com</a> exclusively for the purpose of registering complaint by investors electronically. This e-mail ID is displayed on the Company's website at <a href="https://www.rexnordindia.com/Info-For-Share-Holders.aspx">https://www.rexnordindia.com/Info-For-Share-Holders.aspx</a>

The following table shows the nature of complaints received from the shareholders during the years 2022-2023.



Sr. No.	Nature of Complaints	Received	Disposed off	Pending
1	Non receipt of Share Certificate (After Transfer)	0	0	0
2	Non receipt of Demat Rejected S/C's	0	0	0
3	Non receipt of Dividend Warrant	0	0	0
4	Non receipt of Annual Report	0	0	0
5	From SEBI	0	0	0
6	Others	0	0	0
	Total	0	0	0

There were no complaints pending as on 31st March, 2023.

#### Composition & Meetings

The Committee met One (1) time during the year on August 10, 2022. The necessary quorum was present at the meeting.

The composition of the Stakeholders Relationship Committee and the details of meetings attended by its members are given below:

Name of the Members	Category	Designation	SRC Committee Meetings (2022-2023)	No. Meetings Entitled to Attended	No. of Meetings Attended
			August 10, 2022		
Mr. Krishnamoorthy Krishnan	Non-Executive Independent	Chairperson	Yes	1	1
Mr. Ayyaswami Sundaram	Non-Executive Independent	Member	Yes	1	1
Mr. Sriram Shrinivasan	Non-Executive Independent	Member	Yes	1	1

Mrs. Shweta Kalantri is the Company Secretary and Compliance Officer.

#### CORPORATE SOCIAL RESPONSIBILITY COMMITTEE

The Company has constituted the Corporate Social Responsibility Committee in accordance with Section 135 of the Companies Act, 2013 read with the Companies (Corporate Social Responsibility) rules, 2014 in the Board Meeting held on May 30, 2019.

The Committee meets as and when required. The Committee will devise / recommend to the Board which shall indicate activities, programmes, projects which shall be undertaken by the company as specified in Schedule VII of the Companies Act, 2013. The activities / programmes undertaken by the Company and the amount spent by the Company are given in the Annexure to the Directors Report. This policy can be accessed from the Company's website <a href="https://www.rexnordindia.com/Policies.aspx">https://www.rexnordindia.com/Policies.aspx</a>

#### Composition & Meetings

The Committee met once during the year on January 28, 2023. The necessary quorum was present at the meeting.

The composition of the Corporate Social Responsibility Committee and the details of meetings attended by its members are given below:

Name of Member	Category	Corporate Social Responsibility Committee (2022-2023)		No. of Meetings entitled	No. of Meetings Attended
			January 28, 2023	to attend	
Mr. Krishnamoorthy Krishnan	Non-Executive Independent	Chairperson	Yes	1	1
Mr. Ayyaswami Sundaram	Non-Executive Independent	Member	Yes	1	1
Mrs. Nainy Tanna	Executive	Member	Yes	1	1

#### INDEPENDENT DIRECTORS MEETING:

As stipulated by the Code of Independent Directors under Schedule IV of the Companies Act, 2013 and the SEBI (Listing Obligations and Disclosure Requirements) Regulations, 2015, the Independent Directors of the Company shall hold at least one meeting in a year without the presence of Non-Independent Directors and members of the management. All the independent directors shall strive to be present at such meeting.

The independent directors in their meeting shall, inter alia-

- (a) review the performance of non-independent directors and the board of directors as a whole:
- review the performance of the chairman of the listed entity, taking into account the views of executive directors and non-executive directors;
- (c) assess the quality, quantity and timeliness of flow of information between the management of the listed entity and the board of directors that is necessary for the board of directors to effectively and reasonably perform their duties

Independent Directors met once during the year on January 28, 2023. The meeting was attended by all Independent Directors.

Accordingly, the performance evaluation of the Chairman and the Non-Independent Directors was carried out by the Independent Directors. The Board of Directors expressed their satisfaction with the evaluation process.

Independent directors databank registration - All the Independent Directors have registered their name in the data bank maintained by IICA for a period of one year/ five years/ for a life-time, and ensured that they will take steps to renew the registration, till they continue to hold the office of Independent Director in the Company. Further, the Independent Directors who are not exempted from the said test, have complied with the online proficiency self-assessment test conducted by the IICA within the prescribed time lines.

#### Familiarisation Programme for Independent Directors:

The Company has framed a policy for familiarization programme for Independent Directors and the same is disclosed on the website of the Company at <a href="https://www.rexnordindia.com/Policies.aspx">https://www.rexnordindia.com/Policies.aspx</a>

# Chart or matrix setting out skills/expertise/competence of the Board of Directors:

Name of Director	List of core Skills / Expertise / Competencies identified by the Board of Directors as required in the context our Business and sector to function effectively and actually available with the Board along with the names of directors who have such skills / expertise / competence.							
	Planning	Planning Technical Finance / Legal Administration Marketing / publicity						
Mr. Kishore Chand Talwar	✓	✓			-	✓		
Mrs. Nainy Tanna	-	/ / /						
Mr. Ayyaswami Sundaram								
Mr. Krishnamoorthy Krishnan			✓	✓		-		
Mr. Sriram Shrinivasan	✓	-	-		✓			

#### Confirmation of Board for the independence of Independent Directors:

In the Opinion of Board, the Independent Directors fulfil the conditions specified in the SEBI (Listing Obligations and Disclosure Requirements) Regulations, 2015 and are independent of the Management.

#### OTHER POLICIES MANDATED UNDER SEBI (LODR) REGULATIONS, 2015:

Archival Policy- In Compliance with Regulation 30(8) of SEBI (Listing Obligations and Disclosure Requirements) Regulations, 2015, the Company shall disclose on its website all such events, information which has been disclosed to the Stock Exchange(s) under Regulations 30. Such disclosures shall be posted on website of the Company for minimum five years and thereafter determine further action as per the archival policy of the Company. This policy can be accessed from the Company's website at <a href="https://www.rexnordindia.com/Policies.aspx">https://www.rexnordindia.com/Policies.aspx</a>

**Policy for Preservation of Documents-** In Compliance with Regulation 9 of SEBI (Listing Obligations and Disclosure Requirements) Regulations, 2015, the Board of Directors has adopted policy on preservation of Documents. This policy for preservation of Documents can be accessed from the Company's website at <a href="https://www.rexnordindia.com/Policies.aspx">https://www.rexnordindia.com/Policies.aspx</a>

**Policy for Determining Materiality of Events-** In Compliance with Regulations 30 of SEBI (Listing Obligations and Disclosure Requirements) Regulations,



2015, the Board of Directors has adopted a policy on Determining Materiality of Events or information. The objective of this policy is to ensure timely and adequate disclosure of events or Information. This Policy can be accessed from the Company's website at <a href="https://www.rexnordindia.com/Policies.aspx">https://www.rexnordindia.com/Policies.aspx</a>

**Policy on Board Diversity-** The Company recognizes and embraces the benefit of having a diverse Board of Directors and views increasing diversity at the Board level as an essential element in maintaining competitive advantage in the Business in which it operates. This Policy can be accessed from the Company's website at <a href="https://www.rexnordindia.com/Policies.aspx">https://www.rexnordindia.com/Policies.aspx</a>

**Policy on Related Party Transactions-** The policy regulates all transactions between the Company and its related parties. This Policy can be accessed from the Company's website at <a href="https://www.rexnordindia.com/Policies.aspx">https://www.rexnordindia.com/Policies.aspx</a>

Policy on Corporate Social Responsibility- The policy outlines the Company's strategy to bring about a positive impact on society through programs relating to hunger, poverty, education, healthcare, environment and lowering its resource footprint. The policy was revised in the Board Meeting dated February 12, 2021. This Policy can be accessed from the Company's website at <a href="https://www.rexnordindia.com/Policies.aspx">https://www.rexnordindia.com/Policies.aspx</a>

Policy for Determining Materiality of Subsidiaries- The policy is used to determine the material subsidiaries and material unlisted Indian subsidiaries of the Company and to provide the governance framework for them. This Policy can be accessed from the Company's website: <a href="www.rexnordindia.com">www.rexnordindia.com</a>

Policy for Prevention of Insider Trading- In compliance with the requirements of the Regulation 8 & Regulation 9 of the SEBI (Prohibition of Insider Trading) Regulations, 2015 as amended from time to time. The Board of Directors has formulated and adopted the Code of Practices and Procedures for Fair Disclosure of Unpublished Price Sensitive Information and Code of Conduct to regulate, monitor and report trading by its employees and other connected persons. The same is uploaded on the website of the Company at <a href="https://www.rexnordindia.com/Policies.aspx">https://www.rexnordindia.com/Policies.aspx</a>

#### **GENERAL BODY MEETINGS:**

#### a) Annual General Meeting:

The particulars of Annual General Meetings of the Company held in last three years are as under:

Financial Year ended on	Date	Time	Venue
31.03.2020	23.09.2020	11.00 a.m.	92-D Govt. Ind. Estate, Charkop, Kandivali (W), Mumbai - 400067 through Video Conferencing ("VC") / Other Audio-Visual Means ("OAVM")
31.03.2021	01.09.2021	11.00 a.m.	92-D Govt. Ind. Estate, Charkop, Kandivali (W), Mumbai- 400067 through Video Conferencing ("VC") / Other Audio-Visual Means ("OAVM")
31.03.2022	27.09.2022	11:00 a.m.	Sangam Banquets, Plot No. 366-386, RSC 37, Mangalmurti Road, Opposite Mangal Murti Hospital, Gorai-II, Borivali (West), Mumbai – 400 092

#### (b) Whether any Special Resolution passed in previous 3 AGM's:

Date of AGM	Des	cription of Special Resolution
23.09.2020	i.	Re-appointment of Mr. Kishorechand Talwar as Chairman & Managing Director of the Company.
	ii.	Re-appointment of Mrs. Nainy Kunal Tanna as Whole Time Director of the Company.
01.09.2021	No S	Special resolution was passed.
27.09.2022	i.	Re-appointment of Mr. Krishnamoorthy Krishnan, Independent Non-Executive Director for a second term of 5 consecutive years, existing term expires on May 15, 2023.
	ii.	Re-appointment of Mr. Sriram Shrinivasan, Independent Non-Executive Director for a second term of 5 consecutive years, existing term expires on May 15, 2023.
	iii.	Re-appointment of Mr. Kishorechand Talwar as Chairman and Managing Director of the Company for another term of 3 years and upon attaining the age of 70 (seventy) years on April 3, 2023.
	iv.	Re-appointment of Mrs. Nainy Kunal Tanna as Whole Time Director of the Company for another term of 3 years.

#### c) Postal Ballot:

During the year, no Resolution was passed through Postal Ballot.

#### MEANS OF COMMUNICATION:

- Quarterly results: Results are submitted to Stock Exchanges electronically as provided by the respective exchange & published in newspapers and uploaded on the Company's website.
- ii. Newspapers wherein results normally published: Navshakti and Free Press Journal
- iii. Any website where displayed : www.rexnordindia.com
- iv. Whether it also displays official news releases: No official news release
- v. The presentations made to institutional investors or to the analysts: No presentations were made during the year.

#### **GENERAL SHAREHOLDERS INFORMATION:**

#### a) 35th Annual General Meeting Schedule to be held on

DAY & DATE : Friday, September 29, 2023

TIME : 10.30 IST

VENUE: Sangam Banquets, Plot No. 366-386, RSC 37,

Mangalmurti Road, Opposite Mangal Murti Hospital,

Gorai-II, Borivali (West), Mumbai – 400 092

#### b) Financial Year:

The Company follows the period of April to March, as the Financial Year. Tentative Financial calendar for the financial year 2023-24 is as under:

Financial Reporting for the Financial Year 2023-24	Tentative month of reporting
Un-audited Financial Results for the quarter ending June 30, 2023	On or before August 14, 2023
Un-audited Financial Results for the quarter and half-year ending September 30, 2023	
Un-audited Financial Results for the quarter ending December 31, 2023	On or before February 14, 2024
Audited Financial Results for the quarter and year ending March 31, 2024	On or before May 30, 2024

#### c) Book Closure:

The Company was not required to close Register of Members and Share Transfer Books for the purpose of AGM.

d) Dividend Payment Date: Not Applicable

#### e) Listing on Stock Exchanges:

Equity Shares of the Company are listed on BSE Limited, Mumbai (BSE). Annual listing fee for the financial year 2022-2023 has been paid to the BSE Limited, Mumbai.

#### f) Stock Code:

Scrip Name : Rexnord Electronics and Controls Ltd.

Scrip Code : 531888 Electronic Mode (ISIN) : INE687C01012

#### g) Stock Price / Market Price Data:

Month wise high and low price of the Company's Shares at BSE Limited (BSE) from April, 2022 to March, 2023 are as under:

Month	Company's	s Share [₹]	BSE Sensex		
WIOTILII	High	Low	High	Low	
April, 2022	82.00	66.35	60845.10	56009.07	
May, 2022	78.00	53.00	57184.21	52632.48	
June, 2022	71.50	50.00	56432.65	50921.22	
July, 2022	69.00	59.05	57619.27	52094.25	
August, 2022	77.00	58.00	60411.20	57367.47	
September, 2022	89.55	71.45	60676.12	56147.23	
October, 2022	168.70	83.10	60786.70	56683.40	
November, 2022	134.50	105.25	63303.01	60425.47	
December, 2022	129.80	109.00	63583.07	59754.10	
January, 2023	121.50	93.40	61343.96	58699.20	
February, 2023	104.85	89.75	61682.25	58795.97	
March, 2023	106.00	87.55	60498.48	57084.91	



Registrar to an issue and Share Transfer Agents:
 M/S. BIG SHARE SERVICES PRIVATE LIMITED

Office No S6-2, 6<sup>th</sup> Floor, Pinnacle Business Park, Next to Ahura Centre, Mahakali Caves Road,

Andheri (East) Mumbai - 400093.

Tel: 022 – 62638200/222 Email: <u>investor@bigshareonline.com</u>

#### i) Share Transfer System:

In terms of Regulation 40(1) of Listing Regulations, as amended, securities can be transferred only in dematerialized form w.e.f. April 1, 2019, except in case of request received for transmission or transposition of securities. Members holding shares in physical form are requested to consider converting their holdings to dematerialized form. Transfers of equity shares in electronic form are effected through the depositories with no involvement of the Company.

#### j) Shareholding pattern as on March 31, 2023:

The shareholding of different categories of the shareholders as on March 31, 2023 is given below:

Category	No. of shares held	% of shareholding
Promoters & Promoter Group	7794046	69.84
Mutual Funds/UTI	-	-
Financial Institutions/Banks	1000	0.01
Bodies Corporate	100781	0.90
Indian Public	3151834	28.24
Clearing Members	30209	0.27
NRI/FN	82130	0.74
Total	1,11,60,000	100.00

#### k) Distribution of Shareholding as on March 31, 2023:

No. of Equity Shares held	No. of Shareholders	No. of Shares held	% of Equity Capital
Upto -500	7057	910137	8.16
501-1000	503	413965	3.71
1001-2000	234	360849	3.23
2001-3000	79	198648	1.78
3001-4000	25	88361	0.79
4001-5000	27	126007	1.13
5001-10000	27	198121	1.77
10001- & above	30	8863912	79.43
Total	7982	11160000	100.00

#### I) Dematerialization of Shares and Liquidity:

Trading in Equity Shares of the Company is permitted only in dematerialized form with effect from January 29, 2001 as per notification issued by the Securities & Exchange Board of India (SEBI). As on March 31, 2023, out of total Equity Capital 1,11,60,000 Equity Shares, 1,06,03,380 Equity Shares representing 95.01% of the total Equity Shares are held in de-materialized form with NSDL and CDSL.

m) Liquidity: Average Monthly Trading of the Company's Shares on BSE during the year:

Number of Trades: 4922

Number of Shares: 4,88,042 Equity Shares

- n) In case the securities are suspended from trading, the Directors report shall explain the reason thereof: Not Applicable
- Outstanding GDRs / ADRs / Warrants or any Convertible instruments, conversion date and likely impact on equity: NIL
- p) Commodity price risk or foreign exchange risk and hedging activities:

The Company carries the normal foreign exchange risk and whenever it is thought appropriate foreign exchange risk is hedged by forward contract and currency options.

q) Plant Locations: Plot Survey No. 62, 74 & 75, Village: Devadal, Kaman, Taluka: Vasai, Dist: Palghar r) Address for Correspondence:

#### REXNORD ELECTRONICS AND CONTROLS LIMITED

92D, Government Industrial Estate, Charkop, Kandivali (West), Mumbai - 400067 E-mail:finance@rexnordindia.com Telephone No. 022-62401800

s) List of all credit ratings obtained by the entity along with any revisions thereto during the relevant financial year, for all debt instruments of such entity or any fixed deposit programme or any scheme or proposal of the listed entity involving mobilization of funds, whether in India or abroad: Not Applicable

#### OTHER INFORMATION / DISCLOSURES:

- a) Disclosures on materially significant related party transactions that may have potential conflict with the interests of listed entity at large: All related party transactions that were entered into during the Financial Year were on arm's length basis and were in the ordinary course of the business. None of the transactions with any of the related parties were conflicting with the interests of the Company. All the related party transactions as per Ind AS-24 have been disclosed in Note 45 to the Standalone Financial Statements and Note 44 to the Consolidated Financial Statements.
- b) Details of non-compliance by the listed entity, penalties, strictures imposed on the listed entity by stock exchange(s) or the board or any statutory authority, on any matter related to capital markets, during the last three years: None
- c) Details of establishment of vigil mechanism, whistle blower policy, and affirmation that no personnel have been denied access to the audit committee: Pursuant to Section 177 (9) of the Companies Act, 2013 and Regulation 22 of the Listing Regulations the Company has adopted a Vigil Mechanism/Whistle Blower Policy. The Company believes in professionalism, transparency, integrity and ethical behaviour and had thus established a 'Whistle Blower Policy' to facilitate employees to report concerns of any unethical behaviour, actual or suspected fraud or violation of the Company's code of conduct or ethics policy. No person has been denied access to the Audit Committee.
- d) Details of compliance with mandatory requirements and adoption of the non-mandatory requirements: The Company has complied with all mandatory requirements of Listing Regulations and has implemented the following non mandatory requirements:
  - The Board: Not Applicable since the Company has an Executive Chairman.
  - Shareholders Rights: Presently the Company is not sending half yearly communication or declaration of financial performance including summary of significant events in last six months.
  - Modified opinion(s) in the Audit Report: It is always the Company's endeavor to present unqualified financial statements. There are no audit modified opinions in the Company's financial statement for the year under review.
  - Separate posts of Chairperson and the Managing Director or the Chief Executive Officer: Currently, Mr. Kishorechand Talwar is the Chairman & Managing Director of the Company who is an Executive Director of the Company. Going forward, the Company will strive to have separate posts of Chairperson and the Managing Director.
  - Reporting of Internal Auditor: The Internal Auditor is directly reporting to Audit Committee
- e) Web link where policy for determining 'material' subsidiaries is disclosed: http://www.rexnordindia.com/Policies.aspx
- Web link where policy on dealing with related party transactions; http://www.rexnordindia.com/Policies.aspx
- g) Details of utilization of funds raised through preferential allotment or qualified institutions placement as specified under Regulation 32 (7A). Not Applicable
- h) A certificate from M/s. GMJ & Associates, Company Secretary in practice have been obtained and annexed as Annexure "A" to this report certifying that none of the directors on the board of the company have been debarred or disqualified from being appointed or continuing as directors of companies by the Board/ Ministry of Corporate Affairs or any such statutory authority.
- i) Where the board had not accepted any recommendation of any committee of the board which is mandatorily required, in the relevant financial year: Not Applicable



- j) Total fees for all services paid by the listed entity and its subsidiaries, on a consolidated basis, to the statutory auditors and all entities in the network firm/network entity of which the statutory auditor is a part: Total fees for all the services paid by the Company and its subsidiary on a consolidated basis to the statutory auditors are ₹ 10.60 Lakhs.
- k) Disclosures in relation to the Sexual Harassment of Women at Workplace (Prevention, Prohibition and Redressal) Act, 2013. The details of number of complaints filed and disposed of during the year and pending as on March 31, 2023 is given in the Directors' report. However, there were no cases during the year under review.
- Disclosure by listed entity and its subsidiaries of Loans and advances in the nature of loans to firms/companies in which directors are interested by name and amount':

(₹ in Lakhs)

Name of entity	Amount as at March 31, 2023
Rexnord Enterprise Private Limited (WOS)	33.00

m) Details of material subsidiaries of the listed entity; including the date and place of incorporation and the name and date of appointment of the statutory auditors of such subsidiaries: None

Non-Compliance of any requirement of Corporate Governance Report of sub-paras (2) to (10) of Para C of Corporate Governance Report of Schedule V Annual Report of Listing Regulations:

None

Disclosures of the compliance with corporate governance requirements specified in Regulation 17 To 27 and clauses (b) to (i) of Sub-Regulation (2) of Regulation 46 shall be made in the section on corporate governance of the Annual Report:

The Company has complied with the Corporate Governance Requirements specified in Regulation 17 to 27 and clauses (b) to (i) of Regulation 46(2) of Listing Regulations; required information has been hosted on the Company's website <a href="https://www.rexnordindia.com">www.rexnordindia.com</a>.

#### CODE OF CONDUCT AND DECLARATION:

The Company has adopted a Code of Conduct for the Directors, Senior Management Personnel and Employees of the Company. The members of the Board and Senior Management of the Company have submitted their affirmation on compliance with the code for the effective period. Certificate from the Managing Director affirming compliance of the said code by all the Board members and members of senior management of the Company to whom the code is applicable is annexed separately to this report as **Annexure "B"** 

#### **CEO/CFO CERTIFICATION**

Managing Director / Chief Financial Officer (CFO) have issued certificate as specified in Part B of Schedule II of the regulation 17 (8) SEBI (Listing Obligations and Disclosure Requirements), Regulations, 2015 for the financial year ended March 31, 2023 certifying that the financial statements do not contain any materially untrue statement and these statements represent a true and fair view of the Company's affairs which is annexed to this report as Annexure "C"

# AUDIOTRS CERTIFICATE/REPORT ON COMPLIANCE OF CONDITIONS OF CORPORATE GOVERNANCE:

The Company has obtained a Certificate from Auditors of the Company regarding compliance with the provisions relating to the corporate governance laid down in the Listing Regulations. This Certificate is annexed to this report as **Annexure "D"**.

For and on behalf of the Board of Directors REXNORD ELECTRONICS AND CONTROLS LIMITED

Kishorechand Talwar Chairman & Managing Director (DIN: 00351751)

Registered Office:

92-D Govt. Ind. Estate, Charkop, Kandivali (W), Mumbai- 400 067

Dated: May 30, 2023



#### **ANNEXURE 'G' TO DIRECTORS REPORT 2022-2023**

#### MANAGEMENT DISCUSSION AND ANALYSIS

#### **ECONOMIC OVERVIEW**

Financial year 2022-23 witnessed a mixed operating environment as it had a healthy business outlook while at the same time faced challenges around commodity price fluctuations, rupee depreciation and accelerated inflation rates. In the backdrop of global challenges, India continued its strong growth with a rebound in private consumption and increase in government capital expenditure. During the year, India became the world's fifth largest economy and its GDP is estimated to grow at 6.8% in FY23 (IMF World Economic Outlook). India is expected to maintain leading growth in coming years. The consumer electrical and durables industry continues to perform well with demand expanding on the back of increasing penetration, urbanisation, electrification and higher share of spending for consumers.

The megatrends shaping the business landscape include consumers becoming more informed, demanding and aspirational. Internet of Things (IoT) and smart connected homes are on the rise with the younger population contributing to buying decisions in the home. There is a clear preference for brands of trust and reliability as well as those ensuring deep engagement with consumers using an omni-channel approach

#### **INDUSTRY OVERVIEW**

The Electronic and Refrigeration industry grew substantially, however a large portion predicated on rise of raw material prices. Increase in commodity costs was effectively passed on to the consumers, resulting in cost effectiveness and increase in margins. Shift from unorganised to organise and channel expansion helped the domestic business to register volume growth despite the inflationary deterrents.

Today, more than financial challenges, leading businesses face environmental and social risks. The society at large is facing extreme conditions such as pandemic, unpredictable climate and unprecedented inflation. A fragmented recovery from the crisis created by the COVID-19 pandemic risks widening the global divides at a time when countries urgently need to collaborate to combat Climate Change. Under these circumstances, sustainability initiatives by the business world could become key to resiliency and long-term value.

#### Opportunities

- A. Industry growth and under penetration: Electricals and consumer durables categories are still under penetrated and poised for strong growth on the back of increasing urbanisation and personal disposable income.
- B. Increasing electrification: Government efforts towards enhanced power availability is continually increasing electrification in semi-urban and rural areas, along with stable electricity supply in urban areas. This has translated into better demand for electrical and consumer durable products in new and existing markets.
- C. Infrastructure expansion: The government's strong focus on infrastructure expansion including highway construction, railway modernisation and airport additions is expected to create demand for electrical goods.
- D. Favourable demographics: While the world is rapidly aging, India's population is among the youngest globally. With a median age of less than 29 years and 67% of the population in the working age group of 15-64 years this is a key demographic dividend for India.
- E. Exports: A sizeable global market is looking to diversify its supply chain in order to tide over any probable regional challenges or geopolitical issues. With a strong business environment and enhanced ease of doing business, India is emerging as a strong country and as a manufacturing alternative to other Asian countries.
- F. Product Portfolio: With a strong full stack product portfolio across electricals, industrial consumer the Company is well-positioned to capitalise on a great opportunity to increase shelf space at the retail counter and share of wallet of the consumer. Alongside providing a natural hedge in case of an economic downturn, a complete product portfolio enhances the opportunity to cross sell with channel partners and final consumers.
- G. Accelerated shift from unorganised to organised: A large portion of the consumer electrical market continues to be unorganised. However, increasing brand awareness, formalisation and aspirations, can accelerate the shift in consumer preference from unorganised to organised, which shall be beneficial for the key players.

#### **Risk and Concerns**

A. Economic slowdown: Slowdown in the Indian economy due to global developments could adversely impact growth in the short-term.

- B. Commodity pressures: Sharp increase in commodity prices could lead to increase in cost of finished goods thereby impacting affordability and consumer sentiment.
- C. Competitive intensity: Irrational market behaviour with increased competitive intensity could cause value erosion for the industry as a whole especially with the entry of new disruptive players with access to low cost capital and extended ability to sustain losses to capture market share.
- D. Power disruptions: Any impact on power distribution and electricity delivery can impact the demand for electrical products. Availability of stable and quality power supply continues to be an important factor for the industry's growth prospects.
- E. Pandemic: Deterioration in supply chain and demand due to the COVID-19 pandemic or similar disruptions have emerged as a significant business risk.
- F. Geopolitical crisis: Volatility in the commodity and foreign currency markets may impact raw material availability due to geopolitical challenges in different geographies around the world.

#### FINANCIAL OUTLOOK

Performance was broad-based with each of our Product lines contributing to the growth. The quality and consistency of our results reflect our competitive edge and consumer affinity. Your Company continued to meet consumers' needs and improve the consumer experience, making meaningful progress on the whole.

After three years of COVID-led disruptions, FY 2022-23 was in contrast a wholesome year. The year saw a very encouraging with both B2B and B2C demand momentum continuing from the previous year; however, commodity prices continue to add pressure and impact the B2C end markets. Despite shrinkages in consumer spending, your Company continued the growth trajectory with a strong product portfolio and brand.

Rexnord continues to be a leader in this market segment. Continued commodity price increases asserted pressures on the margins as your Company took calibrated price increases, albeit not commensurate to the raw material cost increases. Margins in the fan prices were very volatile given sharp commodity price fluctuations.

A healthy balance sheet and strong cash flow generation provided us ample headroom to continue investing strategically in our growth.

#### COMPETITION

Your Company maintain a constant focus on sharpening our competitive edge on all fronts – operational efficiency, optimal use of assets, high level of automation and backward integration. Strong relationships with dealers, vendors and an effective governance framework have been the key to our enduring enterprise. An effective organisational culture, environment-friendly and socially responsible practices further help deliver holistic change to achieve long-term social and environmental sustainability.

The following strategies have been adopted in order to suppress competition:

- 1. Your Company continued its strategy of investing in the long-term growth drivers, including brand, omni-channel, innovation, digitisation, and talent. Our brands continue to command top-of-the-mind awareness and is trusted by our customers. Our omni-channel approach ensures that brand reaches out to a wide set of customers giving a seamless experience whether it is traditional channel or modern formats. True to our DNA of continuously innovating, we expanded our team of engineers who are working to boost capabilities and serving consumers even better.
- We continue to ensure a great fusion of professional rigour and entrepreneurial mindset in our talent pool. I am glad to share that our success over the years has been deeply rooted in the human capital we have developed and nurtured at Rexnord.
- Our focussed investments have supported us to deliver across cycles, navigating multiple macroeconomic disruptions. We envisage continuity in our approach to build a strong and durable foundation for the next phase of growth.
- 4. Strengthening Product and Brand positioning- Over the years, we have relentlessly invested in building our brand equity. This has significantly helped us in positioning the brand as an industrial leader. FY 2022-23 witnessed greater heights by the company achieving a remarkable gross sale vale (including GST) of ₹ 10000 lakhs signifying the we are here only to excel.



- We are recognised for our high-quality products and manufacturing strength powered by deep innovation capabilities and sustainable practices. Regular and astute investments in manufacturing and R&D have enabled us to build a varied product line. Our constant endeavour is to sharpen our manufacturing edge on all fronts – quality, operational efficiency, optimal use of assets, high level of automation, and backward integration.
- Marketing advantage: Showcasing our robust manufacturing infrastructure
  to channel partners and key customers serves as a marketing tool to
  enhance our brand recall. It boosts the confidence of the sales team
  and trade partners, assuring them of good quality, consistency, and
  technological superiority.

#### **EXPORTS**

Rexnord's International Business contributes approximately 17.20% of the Company's overall business. Our vision is to increase this contribution with accelerated growth in products including AC fans, DC and EC fans and Shaded Pole motors. We are presently supplying to more than 15 countries across the globe. During the past years, we have invested heavily on HR resources, products, and channels to achieve the accelerated growth in International Business and currently developing a road map to enter the developed markets including Europe, US and Australia. At Rexnord we conduct a detailed Analysis on every stage of our production which leads to lower manufacturing costs, better efficiencies, and productivity improvement.

Our in-house manufacturing operations give us the flexibility to customise products as per diverse customer requirements. This is particularly useful for the B2B business where product offerings can be adapted to the requirements of the customers thus strengthening our position to serve the global markets.

During FY 2022-23, our international business, remained in the same range across all product categories i.e ₹ 1517.48 lakhs compare to ₹ 1516.78 lakhs last year. We are continuing the investment on Certifications, Product Development for Different markets, Brand building & Channel expansions across markets and geographies.

#### INTERNAL CONTROL SYSTEMS AND THEIR ADEQUACY

The Company has robust internal financial controls systems, which is in line with requirement of the Companies Act, 2013, which is intended to increase transparency & accountability in an organisation's process of designing and implementing a system of internal control. The Company has a clearly defined Governance, Standard Operating Procedures, Financial & Operational systems. Our SAP ERP system facilitate mapping with role-based authority to business & functional team to ensure smooth conduct of their operations across the organisation. The Company has well established Internal audit function. Regular audit is performed for all locations (Plants and Head office).

#### FINANCIAL AND OPERATIONAL PERFORMANCE:

Encouraging performance across product segments led to a revenue growth of 24%, however Margins were under pressure due to spiralling cost inflation. We exited the year with a positive momentum recording highest ever revenue. It has been a year of revival despite transitional impact of Covid and commodity inflation. Overheads remained almost in the same range. While the inflationary environment continues to pose a challenge, however, we maintain a positive outlook on demand growth and gradual recovery of margins.

We have developed a strong financial capital framework with adequate foresight and agility to drive effective growth. Our strong balance sheet enables us to direct our growth capital swiftly and efficiently towards emerging opportunities for long-term value creation. Armed with this prudent approach, we navigated through exceptional circumstances brought on by the pandemic, transforming into a future-ready organisation with confidence and purpose.

We continued investing in capacity expansion to fuel our next phase of growth. Our total capital expenditure during the year was  $\ref{eq:total}$  433.59 lakhs, which was primarily directed towards enhancing our infrastructure and capabilities.

#### **HUMAN RESOURCES:**

We differentiate ourselves through our people-centric approach and inculcate a culture of transparency, inclusion, collaboration and excellence, making Rexnord a 'Great Place to Work'. Our policies and practices are aimed at providing a conducive work environment to meet the aspirations of our people, while ensuring their safety and well-being.

We carry out continuous employee training to upgrade skills and equip our people with the latest technologies in the market. We regularly engage with our employees, with a special focus on ensuring their well-being and retention. These training sessions included trainings on functional/behavioural and technical topics, in close coordination with our in-house experts.

Rexnord believes in an equal opportunity approach. The employees within the organisation are evaluated solely on the basis of their qualification and performance. We provide equal opportunities in all aspects of employment, including retirement, training, work conditions, and career progression, among others. This reinforces our commitment that equal employment opportunities are key element of our growth and competitiveness. Further, Rexnord is also committed to maintaining a workplace where each employee's privacy and personal dignity is respected and protected.

We have always strived to maintain the health and safety of our employees and contractual workers, making it an utmost priority for the organisation. We have undertaken several initiatives to prevent and reduce injuries at our plants, and ensuring safety for all. Periodical Health check-ups are done to ensure the health the wellbeing of our employees.

We at Rexnord believe in providing a homely environment for all its employees with minimal stress in these difficult times. Under this initiative the company provides Mid-day Meals to all its Employees at its cost to maintain a hygienic as well as a work friendly environment. The total number of employees at the end of the year (including executive directors) are 87.

#### DETAILS OF SIGNIFICANT CHANGES IN KEY FINANCIAL RATIOS:

Ratio	2022-23	2021-22
Debtors' Turnover ratio (times)	20.25	26.62
Inventory turnover (times)	2.57	2.34
Interest coverage ratio (times)	7.90	16.98
Current ratio (times)	3.14	3.00
Debt equity ratio (times)	0.22	0.27
Operating Profit Margin Ratio (%)	11.60%	18.60%
Net Profit Margin Ratio (%)	7.26%	12.97%

#### RETURN ON NET WORTH:

The return on net worth of the Company remained 11.74% for the year as against 19.66% in the previous year. The reduction in the return on net worth are mainly on account of increase in material costs and effect of exceptional items.

#### **CAUTIONARY STATEMENT:**

Statement in the Management Discussion and Analysis describing the Company's objectives, expectations, estimates or predictions may be forward looking within the meaning of applicable securities laws and regulations. Actual results may differ materially from those expressed in the statement due to external factors. Important factors that could influence the Company's operations include global and domestic supply and demand conditions affecting selling prices of finished goods, input availability and prices, changes in Government regulations, tax laws, economic developments within the country, Covid-19 situation in the Country and other incidental factors. The Company assumes no responsibility to publicly amend, modify or revise any forward-looking statements, on the basis, of any subsequent developments, events or information.



#### ANNEXURE 'A' TO CORPORATE GOVERNANCE REPORT

#### CERTIFICATE OF NON-DISQUALIFICATION OF DIRECTORS

(Pursuant to Regulation 34(3) and Schedule V Para C clause (10)(i) of the SEBI (LODR) Regulations, 2015)

Tο

#### **Rexnord Electronics and Controls Limited**

92-D, Govt. Industrial Estate, Charkop, Kandivali (West), Mumbai – 400 067

We have examined the relevant registers, records, forms, returns and disclosures received from the Directors of **Rexnord Electronics and Controls Limited** having Corporate Identification Number: **L31200MH1988PLC047946** and having registered office at 92-D, Govt. Industrial Estate, Charkop, Kandivli (West), Mumbai – 400 067 (hereinafter referred to as 'the Company'), produced before us by the Company for the purpose of issuing this Certificate, in accordance with Regulation 34(3) read with Schedule V Para – C, Sub-clause 10(i) of the SEBI (LODR) Regulations, 2015.

In our opinion and to the best of our information and according to the verifications (including Directors Identification Number (DIN) status at the portal (www.mca.gov.in) as considered necessary and explanations furnished to us by the Company & its officers, we hereby certify that none of the Directors on the Board of the Company as stated below for the Financial Year ending on March 31, 2023 have been debarred or disqualified from being appointed or continuing as Directors of companies by the Securities and Exchange Board of India, Ministry of Corporate Affairs, or any such other Statutory Authority.

Sr. No.	Name of Director	DIN	Date of Appointment in Company
1.	Kishorechand Talwar	00351751	04/07/1988
2.	Nainy Kunal Tanna	00351762	01/08/2001
3.	Ayyaswami Sundaram	02997721	03/03/2010
4.	Sriram Shrinivasan	08129642	16/05/2018
5.	Krishnamoorthy Krishnan	08129657	16/05/2018

Ensuring the eligibility of, for the appointment / continuity of every Director on the Board is the responsibility of the management of the Company. Our responsibility is to express an opinion on these based on our verification. This certificate is neither an assurance as to the future viability of the Company nor of the efficiency or effectiveness with which the management has conducted the affairs of the Company.

#### For GMJ & Associates

Company Secretaries ICSI Unique Code P2011MH023200

#### Mahesh Soni

PARTNER Membership No: FCS 3706 Certificate of Practice No.:2324 UDIN: F003706E000436710

Peer Review Certificate No.: 647/2019



# ANNEXURE 'B' TO CORPORATE GOVERNANCE REPORT

#### **DECLARATION REGARDING AFFIRMATION OF CODE OF CONDUCT**

In terms of the requirements of regulation 26(3) of SEBI (Listing Obligation and Disclosure Requirements) Regulations, 2015, this is to confirm that all the members of the Board and the senior managerial personnel have affirmed compliance with the code of conduct for the year ended March 31, 2023.

Kishorechand Talwar Chairman & Managing Director (DIN: 00351751)



# ANNEXURE 'C' TO CORPORATE GOVERNANCE REPORT CERTIFICATION BY CHIEF EXECUTIVE OFFICER / CHIEF FINANCIAL OFFICER

То

The Board of Directors

#### **Rexnord Electronics and Controls Limited**

92-D, Govt. Industrial Estate,

Charkop, Kandivali (West),

Mumbai - 400 067

We, the undersigned, in our capacity as Chairman & Managing Director and Chief Financial Officer of Rexnord Electronics and Controls Limited ("the Company"), to the best of our knowledge and belief certify that:

- a. We have reviewed the financial statements and the cash flow statement of the Company for the year ended March 31, 2023 and that to the best of our knowledge and belief:
  - (i) these statements do not contain any materially untrue statement or omit any material fact or contain statement that might be misleading;
  - (ii) these statements present a true and fair view of the Company's affairs and are in compliance with existing accounting standards, applicable laws and regulations.
- b. We further state that to the best of our knowledge and belief, no transactions entered into by the Company during the year which are fraudulent, illegal or violative of the Company's Code of Conduct.
- c. We are responsible for establishing and maintaining internal controls for financial reporting and that we have evaluated the effectiveness of the internal control systems of the Company pertaining to financial reporting and we have disclosed to the Auditors and the Audit Committee, deficiencies in the design or operation of internal controls, if any, of which we are aware and the steps taken or proposed to take to rectify these deficiencies.
- d. We have indicated, based on our most recent evaluation, wherever applicable, to the Auditors and the Audit Committee
  - (i) significant changes in internal control over financial reporting during the year;
  - (ii) significant changes in accounting policies during the year and that the same have been disclosed in the notes to the financial statements; and
  - (iii) instances of significant fraud of which we have become aware and the involvement therein, if any, of the management or an employee having a significant role in the Company's internal control system over financial reporting.

Kishore Chand Talwar Chairman & Managing Director (DIN: 00351751) Kundan Talwar Chief Financial Officer



#### ANNEXURE 'D' TO CORPORATE GOVERNANCE REPORT

# INDEPENDENT AUDITOR'S CERTIFICATE ON COMPLIANCE WITH THE CONDITIONS OF CORPORATE GOVERNANCE

To,
The Members,
Rexnord Electronics and Controls Limited
92-D, Govt. Industrial Estate,
Charkop, Kandivali (West),
Mumbai – 400 067,

1. The Corporate Governance Report prepared by Rexnord Electronics and Controls Limited ("the Company"), contains details as stipulated in regulations 17 to 27, clauses (b) to (i) of regulation 46(2) and paragraphs C and D of Schedule V of Securities and Exchange Board of India (Listing Obligations and Disclosure Requirements) Regulations, 2015, as amended ("the Listing Regulations") ('applicable criteria') with respect to Corporate Governance for the year ended March 31, 2023. This report is required by the Company for annual submission to the Stock exchange and to be sent to the Shareholders of the Company.

#### Management's Responsibility

- The preparation of the Corporate Governance Report is the responsibility of the Management of the Company including the preparation and maintenance of all relevant supporting records and documents. This responsibility also includes the design, implementation and maintenance of internal control relevant to the preparation and presentation of the Corporate Governance Report.
- 3. The Management along with the Board of Directors are also responsible for ensuring that the Company complies with the conditions of Corporate Governance as stipulated in the Listing Regulations, issued by the Securities and Exchange Board of India.

#### Auditor's Responsibility

- 4. Our responsibility is to provide a reasonable assurance in the form of an opinion whether the Company has complied with the condition of Corporate Governance, as stipulated in the Listing Regulations.
- 5. We conducted our examination of the Corporate Governance Report in accordance with the Guidance Note on Reports or Certificates for Special Purposes and the Guidance Note on Certification of Corporate Governance, both issued by the Institute of Chartered Accountants of India ("ICAI"). The Guidance Note on Reports or Certificates for Special Purposes (Revised 2016) requires that we comply with the ethical requirements of the Code of Ethics issued by ICAI.
- 6. We have complied with the relevant applicable requirements of the Standard on Quality Control (SQC) 1, Quality Control for Firms that Perform Audits and Reviews of Historical Financial Information, and Other Assurance and Related Services Engagements.
- 7. The procedures selected depend on the auditor's judgement, including the assessment of the risks associated in compliance of the Corporate Governance Report with the applicable criteria. The procedures include but not limited to verification of secretarial records and financial information of the Company and obtained necessary representations and declarations from directors including independent directors of the Company.
- 8. The procedures also include examining evidence supporting the particulars in the Corporate Governance Report on a test basis. Further, our scope of work under this report did not involve us performing audit tests for the purposes of expressing an opinion on the fairness or accuracy of any of the financial information or the financial statements of the Company taken as a whole.

#### Opinior

9. Based on the procedures performed by us as referred in paragraph 7 and 8 above and according to the information and explanations given to us, we are of the opinion that the Company has complied with the conditions of Corporate Governance as stipulated in the Listing Regulations, as applicable for the year ended March 31, 2023, referred to in paragraph 1 above.

#### Other Matter & Restriction on use

- 10. This report is neither an assurance as to the future viability of the Company nor the efficiency or effectiveness with which the management has conducted the affairs of the Company.
- 11. This report is addressed to and provided to the members of the Company solely for the purpose of enabling it to comply with its obligations under the Listing Regulations and should not be used by any other person or for any other purpose. Accordingly, we do not accept or assume any liability or any duty of care or for any other purpose or to any other party to whom it is shown or into whose hands it may come without our prior consent in writing. We have no responsibility to update this report for events and circumstances occurring after the date of this report

For **R. S. Agrawal & Associates** *Chartered Accountants*(Firm Registration No. 100156W)

O. P. Agrawal
Partner
Membership No. 045862
UDIN:23045862BGWMPK2713



#### INDEPENDENT AUDITOR'S REPORT

To

The Members of

#### REXNORD ELECTRONICS AND CONTROLS LIMITED

#### Report on the Audit of the Standalone Financial Statements

#### Opinion

We have audited the accompanying standalone financial statements of **Rexnord Electronics and Controls Limited** ("the Company"), which comprise the Standalone Balance Sheet as at 31 March 2023, the Standalone Statement of Profit and Loss (including Other Comprehensive Income), the Standalone Statement of Changes in Equity and the Standalone Cash Flow Statement for the year then ended, and notes to the standalone financial statements, including a summary of significant accounting policies and other explanatory information (hereinafter referred to as "the standalone financial statements").

In our opinion and to the best of our information and according to the explanations given to us, the aforesaid standalone financial statements give the information required by the Companies Act, 2013 ("the Act") in the manner so required and give a true and fair view in conformity with the Indian Accounting Standards prescribed under section 133 of the Act read with the Companies (Indian Accounting Standards) Rules, 2015, as amended, ("Ind AS") and other accounting principles generally accepted in India, of the state of affairs of the Company as at 31 March 2023, its profit (including other comprehensive income), its changes in equity and its cash flows for the year ended on that date.

#### **Basis for Opinion**

We conducted our audit of the standalone financial statements in accordance with the Standards on Auditing ("SAs") specified under section 143(10) of the Act. Our responsibilities under those Standards are further described in the Auditor's Responsibilities for the Audit of the standalone financial statements section of our report. We are independent of the Company in accordance with the Code of Ethics issued by the Institute of Chartered Accountants of India together with the ethical requirements that are relevant to our audit of the standalone financial statements under the provisions of the Act and the Rules thereunder, and we have fulfilled our other ethical responsibilities in accordance with these requirements and the Code of Ethics. We believe that the audit evidence we have obtained is sufficient and appropriate to provide a basis for our audit opinion on the standalone financial statements.

#### **Key Audit matters**

Key audit matters are those matters that, in our professional judgment, were of most significance in our audit of the standalone financial statements of the current period. These matters were addressed in the context of our audit of the standalone financial statements as a whole, and in forming our opinion thereon, and we do not provide a separate opinion on these matters.

We have determined the matter described below to be the key audit matters to be communicated in our report:

Key audit matter	How our audit addressed the key audit matter		
Appropriateness of revenue recognition on sale of goods.	Our audit procedures relating to revenue recognition include the following:		
Refer note 2.2 and Note 30 of the standalone financial statements.	Understood and performed procedures to assess the design and test the operating effectiveness of relevant controls related to recording		
The Company has revenue from sale of goods.	of revenue.		
Revenue from sale of goods is recognized under Ind AS	<ul> <li>Assessed whether the policy of recognizing revenue was in line with Ind AS - 115.</li> </ul>		
115- 'Revenue from Contracts with Customers' at a point in time when the control has been transferred, which generally coincides with dispatch of products to customers in case of domestic sales and on the basis of bill of lading in the case of export sales.	<ul> <li>Tested the reconciliation of the amounts as per the sales register to the general ledger.</li> </ul>		
	<ul> <li>Performed tests, on sample basis by validating the amounts recorded with the underlying documents which inter - alia includes invoices, dispatch documents, customer orders/ contracts, receipt of consideration</li> </ul>		
We determined this to be a key audit matter due to significant	from customers, where applicable.  e. Performed cut off testing, on sample		
time and effort involved in assessing the appropriateness of revenue recognition and	basis and ensured that the revenue from sale of goods is recognised in the appropriate period.		
covering the aspects of completeness, accuracy, occurrence and cut off.	Based on the above procedures performed, we did not identify any exceptions in revenue recognition on sale of goods.		

### Information other than the Standalone Financial Statements and Auditor's Report thereon

The Company's Management and Board of Directors are responsible for preparation of the other information. The other information comprises the information included in Company's Board's Report including annexures to the Board's Report, but does not include the standalone financial statements and our auditor's report thereon.

Our opinion on the standalone financial statements does not cover the other information and we do not express any form of assurance conclusion thereon.

In connection with our audit of the standalone financial statements, our responsibility is to read the other information and in doing so, consider whether the other information is materially inconsistent with the standalone financial statements or our knowledge obtained during the course of our audit or otherwise appears to be materially misstated.

If based on the work we have performed, we conclude that there is a material misstatement of this other information, we are required to report that fact. We have nothing to report in this regard.

### Management's and Board of Directors' Responsibilities for the Standalone Financial Statements

The Company's Management and the Board of Directors are responsible for the matters stated in section 134(5) of the Act with respect to the preparation of these standalone financial statements that give a true and fair view of the state of affairs, profits (including other comprehensive income), changes in equity and cash flows of the Company in accordance with the accounting principles generally accepted in India, including the Indian Accounting Standards ("Ind AS") specified under Section 133 of the Act. This responsibility also includes the maintenance of adequate accounting records in accordance with the provisions of the Act for safeguarding of the assets of the Company and for preventing and detecting frauds and other irregularities; selection and application of appropriate accounting policies; making judgments and estimates that are reasonable and prudent; and design, implementation and maintenance of adequate internal financial controls, that were operating effectively for ensuring the accuracy and completeness of the accounting records, relevant to the preparation and presentation of the standalone financial statements that give a true and fair view and are free from material misstatement, whether due to fraud or error.

In preparing the standalone financial statements, the Management and the Board of Directors is responsible for assessing the Company's ability to continue as a going concern, disclosing, as applicable, matters related to going concern and using the going concern basis of accounting unless the Board of Directors either intends to liquidate the Company or to cease operations, or has no realistic alternative but to do so.

The Board of Directors is also responsible for overseeing the Company's financial reporting process.

# Auditor's Responsibilities for the Audit of the Standalone Financial Statements

Our objectives are to obtain reasonable assurance about whether the standalone financial statements as a whole are free from material misstatement, whether due to fraud or error, and to issue an auditor's report that includes our opinion. Reasonable assurance is a high level of assurance, but is not a guarantee that an audit conducted in accordance with SAs will always detect a material misstatement when it exists. Misstatements can arise from fraud or error and are considered material if, individually or in the aggregate, they could reasonably be expected to influence the economic decisions of users taken on the basis of these standalone financial statements.

As part of an audit in accordance with SAs, we exercise professional judgment and maintain professional skepticism throughout the audit. We also:

- Identify and assess the risks of material misstatement of the standalone financial statements, whether due to fraud or error, design and perform audit procedures responsive to those risks, and obtain audit evidence that is sufficient and appropriate to provide a basis for our opinion. The risk of not detecting a material misstatement resulting from fraud is higher than for one resulting from error, as fraud may involve collusion, forgery, intentional omissions, misrepresentations, or the override of internal control.
- Obtain an understanding of internal control relevant to the audit in order to design audit procedures that are appropriate in the circumstances. Under Section 143(3)(i) of the Act, we are also responsible for expressing our opinion on whether the Company has adequate internal financial controls with reference to financial statements in place and the operating effectiveness of such controls.
- Evaluate the appropriateness of accounting policies used and the reasonableness of accounting estimates and related disclosures made by the Management and Board of Directors.



- Conclude on the appropriateness of Management's and Board of Directors' use of the going concern basis of accounting in preparation of standalone financial statements and, based on the audit evidence obtained, whether a material uncertainty exists related to events or conditions that may cast significant doubt on the Company's ability to continue as a going concern. If we conclude that a material uncertainty exists, we are required to draw attention in our auditor's report to the related disclosures in the standalone financial statements or, if such disclosures are inadequate, to modify our opinion. Our conclusions are based on the audit evidence obtained up to the date of our auditor's report. However, future events or conditions may cause the Company to cease to continue as a going concern.
- Evaluate the overall presentation, structure and content of the standalone financial statements, including the disclosures, and whether the standalone financial statements represent the underlying transactions and events in a manner that achieves fair presentation.

Materiality is the magnitude of misstatements in the standalone financial statements that individually or in aggregate makes it probable that the economic decisions of a reasonably knowledgeable user of the standalone financial statements may be influenced. We consider quantitative materiality and qualitative factors in (i) planning the scope of our audit work and in evaluating the results of our work; and (ii) to evaluate the effect of any identified misstatements in the standalone financial statements.

We communicate with those charged with governance regarding, among other matters, the planned scope and timing of the audit and significant audit findings, including any significant deficiencies in internal control that we identify during our audit

We also provide those charged with governance with a statement that we have complied with relevant ethical requirements regarding independence, and to communicate with them all relationships and other matters that may reasonably be thought to bear on our independence, and where applicable, related safeguards.

From the matters communicated with those charged with governance, we determine those matters that were of most significance in the audit of the standalone financial statements of the current period and are therefore the key audit matters. We describe these matters in our auditor's report unless law or regulation precludes public disclosure about the matter or when, in extremely rare circumstances, we determine that a matter should not be communicated in our report because the adverse consequences of doing so would reasonably be expected to outweigh the public interest benefits of such communication.

#### Other Matter

The standalone financial statements of the Company for the year ended  $31^{\rm st}$  March 2022 were audited by other auditor M/s. Rakesh Soni & Co. whose report dated  $30^{\rm th}$  May 2022 had expressed an unmodified opinion. Our opinion is not modified in respect of this matter.

#### Report on other Legal and Regulatory Requirements

- As required by the Companies (Auditor's Report) Order, 2020 ("the Order") issued by the Central Government of India in terms of sub-section (11) of Section 143 of the Act, we give in the "Annexure A" a statement on the matters specified in paragraphs 3 and 4 of the Order, to the extent applicable.
- 2. (A) As required by section 143 (3) of the Act, we report that:
  - a) we have sought and obtained all the information and explanations which to the best of our knowledge and belief were necessary for the purposes of our audit;
  - in our opinion, proper books of account as required by law have been kept by the Company so far as it appears from our examination of those books;
  - c) the Standalone Balance Sheet, the Standalone Statement of Profit and Loss (including other comprehensive income), the Standalone Statement of Changes in Equity and the Standalone Cash Flow Statement dealt with by this Report are in agreement with the books of account:
  - in our opinion, the aforesaid standalone financial statements comply with the Accounting Standards specified under Section 133 of the Act, read with the Companies (Indian Accounting Standards) Rules, 2015, as amended;
  - e) on the basis of written representations received from the directors as on 31 March 2023, taken on record by the Board of Directors, none of the directors is disqualified as on 31 March 2023, from being appointed as a director in terms of Section 164 (2) of the Act;
  - f) with respect to the adequacy of the internal financial controls with reference to standalone financial statements of the Company and the operating effectiveness of such controls, refer to our separate report in "Annexure B"; and

- g) With respect to the matter to be included in the Auditor's Report in accordance with the requirements of section 197(16) of the Act. as amended:
  - In our opinion and according to the information and explanations given to us, the remuneration paid by the Company to its directors during the year is in accordance with the provisions of section 197 read with schedule V of the Act.
- (B) with respect to the other matters to be included in the Auditor's Report in accordance with Rule 11 of the Companies (Audit and Auditors) Rules 2014, in our opinion and to our best of our information and according to the explanations given to us:
  - (a) The Company has disclosed the impact of pending litigations on its financial position in its standalone financial statements. Refer Note 39(i)(d) to the standalone financial statements;
  - (b) The Company did not have any long-term contracts including derivatives contracts for which there were any material foreseeable losses:
  - (c) There were no amounts which were required to be transferred to the Investor Education and Protection Fund by the Company;
  - (d) i) The management of the Company has represented that, to the best of its knowledge and belief, as disclosed in note 54(x)(A) to the standalone financial statements, no funds have been advanced or loaned or invested (either from borrowed funds or share premium or any other sources or kind of funds) by the Company to or in any other person(s) or entity(ies), including foreign entities ("Intermediaries"), with the understanding, whether recorded in writing or otherwise, that the Intermediary shall:
    - directly or indirectly lend or invest in other persons or entities identified in any manner whatsoever by or on behalf of the Company ("Ultimate Beneficiaries") or
    - provide any guarantee, security or the like to or on behalf of the Ultimate Beneficiaries;
    - ii) The management of the Company has represented, that, to the best of its knowledge and belief, as disclosed in note 54(x)(B) to the standalone financial statements, no funds have been received by the Company from any person(s) or entity(ies), including foreign entities ("Funding Parties"), with the understanding, whether recorded in writing or otherwise, that the Company shall:
      - directly or indirectly, lend or invest in other persons or entities identified in any manner whatsoever by or on behalf of the Funding Party ("Ultimate Beneficiaries") or
      - provide any guarantee, security or the like from or on behalf of the Ultimate Beneficiaries; and
    - (iii) Based on such audit procedures performed that have been considered reasonable and appropriate in the circumstances, nothing has come to our notice that has caused us to believe that the representations under sub clause (i) and (ii) of Rule 11(e), as provided under (d)(i) and (d)(ii) above, contain any material mis-statement;
  - (e) The Company has not declared or paid any dividend during the year therefore, the provisions of Section 123 of the Act are not applicable; and
  - (f) Proviso to Rule 3(1) of the Companies (Accounts) Rules, 2014 for maintaining books of account using accounting software which has a feature of recording audit trail (edit log) facility is applicable to the Company with effect from April 1, 2023, and accordingly, reporting under Rule 11(g) of Companies (Audit and Auditors) Rules, 2014 is not applicable for the financial year ended March 31, 2023.

For **R S Agrawal & Associates** *Chartered Accountants*(Firm Registration No. 100156W)

O. P. Agrawal
Partner
Membership No. 045862
UDIN:23045862BGWMPI9657



#### ANNEXURE A TO INDEPENDENT AUDITOR'S REPORT - 31 MARCH 2023

Referred to in paragraph 1 under the heading of "Report on Other Legal and Regulatory Requirements" of our report of even date

Based on the audit procedures performed for the purpose of reporting a true and fair view on the standalone financial statements of the Company and taking into consideration the information and explanations given to us and the books of account and other records examined by us in the normal course of audit, we report that:

- In respect of the Company's Property, Plant and Equipment and Intangible Assets:
  - (a) (A) The Company has maintained proper records, showing full particulars, including quantitative details and situation of Property, Plant and Equipment and relevant details of right-ofuse assets:
    - (B) The Company has maintained proper records showing full particulars Intangible Assets;
  - (b) As explained to us, the Company has a program of physical verification of Property, Plant and Equipment and right-of-use assets so as to cover all the assets once every year which, in our opinion, is reasonable having regards to the size of the Company and nature of its assets. Pursuant to the program, Property, Plant and Equipment and right-of-use assets, were physically verified by the Management. According to the information and explanations given to us, no material discrepancies were noticed on such verification;
  - (c) According to the information and explanations given to us and on the basis of records/documents examined by us, in our opinion, the title deeds of immoveable properties (other than properties where the company is lessee and lease agreements are executed in favour of the lessee) disclosed in the financial statements included under Property plant & equipment are held in the name of the Company except in the case of a plot of land purchased during the financial year 2016-17 by the Company as detailed below;

•	•	•	-		
Description of the property	Gross Carrying Value (₹ in lakhs)	Held in the name of	Whether promoter, director or their relative or employee	Period held- indicate range where appropriate	Reason for not being held in the name of the Company.
A plot of land situated at S. No. 61, H. No. 1 Part at Village- Kaman, Taluka -Vasai District -Palghar (MS)	14.50	1. Mrs. Nayana Anant Gangda 2. Mrs. Vimal Jagdish Ghatal	No	6 years 3 months	Refer note 3A(v) to the standalone financial statements
		3. Ms. Hemangi Jagdish Ghatal			
		4. Mr. Tejas Jagdish Ghatal			

- The Company has not revalued any of its Property, Plant and Equipment (including right-of-use assets) and Intangible Assets during the year; and
- e) No proceedings have been initiated during the year or are pending against the Company as at 31<sup>st</sup> March 2023 for holding any benami property under the Prohibition of Benami Property Transactions Act 1988 as amended and rules made thereunder.
- (ii) a) As certified by the management, physical verification of inventories was conducted by the Management during the year except goods in transit and stock lying with third parties. As explained to us, in our opinion, the coverage and procedure of such verification by the Management is reasonable having regards to the size of the Company and nature of its inventories. No discrepancies of 10% or more in the aggregate of each class of inventories were noticed on such physical verification of inventories as compared to book records; and

- b) As per the sanction letter produced to us, the Company has been sanctioned working capital limits in excess of ₹ 500 lakhs, in aggregate, during the year, from a bank on the basis of security of current assets. The quarterly returns and statements filed by the Company with the bank are materially in agreement with the books of accounts.
- (iii) The Company has not provided any guarantee or security or granted any advances in the nature of loans, secured or unsecured, to the companies, firms, limited liability partnerships or any other parties. The Company has made investments in other parties and granted unsecured loans to its subsidiary company and other parties during the year, in respect which:
  - The Company has granted unsecured loans to other entities. The Company has not granted any advances in the nature of loans, provided guarantees or any security to any other entities;
    - (A) The aggregate amount granted during the year and balance outstanding at the balance sheet date with respect to such loans to the subsidiary company as given hereunder:

Particulars	Amount (₹ in lakhs)
Aggregate amount granted during the year to subsidiary company	5.00
Balance outstanding as at balance sheet date in respect of above case	33.00

(B) The aggregate amount granted during the year and balance outstanding at the balance sheet date with respect to such loans to parties other than subsidiary company as given hereunder:

Particulars	Amount (₹ in lakhs)
Aggregate amount granted during the year to others (staff)	2.00
Balance outstanding as at balance sheet date in respect of above cases (staff)	5.78

- In our opinion, the terms and conditions of the unsecured loans granted, during the year, prima facie, not prejudicial to the interest of the Company;
- c) In respect of the loans granted by the Company, the schedule of repayment of principal and payment of interest has been stipulated and repayment of principal amounts and receipts of interest have generally been regular as per stipulation;
- In respect of loans granted by the Company, there is no overdue amount remaining outstanding as at the balance sheet date;
- e) No loans granted by the Company which has fallen due during the year, has been renewed or extended or fresh loans granted to settle the overdues of existing loans given to same parties. Accordingly, the provisions of paragraph 3 (iii) (e) of the Order are not applicable; and
- f) The Company has not granted any loans or advances in the nature of loans either repayable on demand or without specifying any terms or period of repayment during the year. Accordingly, the provisions of paragraph 3 (iii) (e) of the Order are not applicable.
- (iv) The Company has complied with the provisions of section 185 and 186 of the Companies Act 2013 in respect of loans granted and investments made, as applicable.
- (v) The Company has not accepted any deposit or amount which are deemed to be deposits during the year in accordance with the provisions of sections 73 to 76 of the Act and rules framed there under. Accordingly, the provisions of paragraph 3 (v) of the Order are not applicable.
- (vi) We have broadly reviewed the books of account maintained by the Company in respect of the products where, pursuant to the rules made by the Central Government of India, the maintenance of cost records has been specified under sub section (1) of Section 148 of the Act, and are of the opinion that, prima facie, the prescribed accounts and records have been made and maintained. We have not, however, made a detailed examination of the records with a view of determine whether they are accurate or complete.



- (vii) (a) On the basis of books and records examined by us, amount deducted/accrued in the books of account in respect of undisputed statutory dues including goods and services tax, provident fund, employees state insurance, income-tax, sales-tax, service tax, duty of customs, duty of excise, value added tax, cess and other statutory dues have generally been regularly deposited with the appropriate authorities. There are no arrears of undisputed statutory dues as at the last day of financial year concerned, outstanding for a period of more than six months from the date they became payable; and
  - (b) On the basis of books and records examined by us, there are no statutory dues referred to in sub clause (a) above which have not been deposited with appropriate authorities on account of any dispute.
- (viii) There were no transactions relating to previously unrecorded income that have been surrendered or disclosed as income during the year in the tax assessments under the Income Tax Act, 1961.
- (ix) a) On the basis of selective checks carried out during the course of audit, we are of the opinion that the Company has not defaulted in the repayment of loans and other borrowing and in the payment of interest thereon.
  - The Company has not been declared willful defaulter by any bank or financial institution or government or any government authority;
  - The Company has not taken any term loan during the year. Accordingly, provisions of paragraph 3(ix)(c) of the Order are not applicable to the Company;
  - d) On an overall examination of the Standalone Financial Statements of the Company, funds raised on short-term basis have, prima facie, not been used for long-term purposes by the Company;
  - e) On an overall examination of the Standalone Financial Statements of the Company, the Company has not taken any funds from any entity or person on account of or to meet the obligation of its subsidiary company; and
  - f) The Company has not raised any loans during the year on pledge of securities held in its subsidiary company.
- (x) a) As per the records of the Company, the Company did not raise any money by way of initial public offer or further public offer (including debt instruments) during the year. Accordingly, provisions of paragraph 3(x)(a) of the Order are not applicable to the Company.
  - b) According to the information and explanations given to us, the Company has not made any preferential allotment or private placement of shares or convertible debentures (fully or partially or optionally convertible) during the year. Accordingly, provisions of paragraph 3(x)(b) of the Order are not applicable to the Company.
- (xi) a) According to the information and explanations given to us, no fraud by the Company or on the Company has been noticed or reported during the course of our audit;
  - b) No report under sub-section 12 of section 143 of the Companies Act has been filed in Form ADT-4 as prescribed in rule 13 of the Companies (Audit and Auditors) Rules, 2014 with the Central Government, during the year and upto date of this report; and
  - As per the records of the Company, no whistle blower complaint has been received by the Company during the year and upto date of this report.
- (xii) In our opinion and according to the information and explanations given to us, the Company is not a nidhi company. Accordingly, provisions of paragraph 3(xii) of the Order are not applicable to the Company.
- (xiii) According to the information and explanations given to us, transactions with the related parties are in compliance with Section 177 and Section 188 of the Act as applicable and details of such transactions have been disclosed in the standalone financial statements as required by the applicable accounting standards.

- (xiv) a) In our opinion, the Company has an adequate internal audit system commensurate with the size and nature of its business.
  - b) We have considered, the internal audit reports for the year under audit, issued to the Company during the year and till date, in determining the nature, timing and extent of our audit procedures.
- (xv) According to the information and explanations given to us and based on our examination of the records of the Company, the Company has not entered into non-cash transactions with directors or persons connected with him. Accordingly, provisions of paragraph 3(xv) of the Order are not applicable to the Company.
- (xvi) a) In our opinion, the Company is not required to be registered under Section 45-IA of the Reserve Bank of India Act, 1934. Accordingly, provisions of paragraph 3(xvi)(a), (b) and (c) of the Order are not applicable to the Company.
  - b) In our opinion, there is no core investment company within the Group (as defined in the Core Investment Companies (Reserve Bank) Direction 2016) and accordingly, provisions of paragraph 3 (xvi) (d) of the Order are not applicable to the Company.
- (xvii) The Company has not incurred cash losses during the financial year under audit and immediately preceding financial year.
- (xviii) There has been no resignation of the statutory auditors of the Company during the year.
- (xix) On the basis of the financial ratios, ageing and expected dates of the realization of financial assets and payment of financial liabilities, other information accompanying the financial statements and our knowledge of Board of Directors and Management plans and based on our examination of the evidence supporting the assumptions, nothing has come to our attention, which causes us to believe that any material uncertainty exists as on the date of the audit report indicating that Company is not capable of meeting its liabilities existing at the date of the balance sheet as and when they fall due within a period of one year from the balance sheet date. We, however state that this is not an assurance as to future viability of the Company. We further state that our reporting is based on the facts up to the date of the audit report and we neither give any guarantee nor any assurance that all liabilities falling due within a period of one year from the balance sheet date, will get discharged by the Company as and when they fall due.
- (xx) a) There is no unspent amount towards Corporate Social Responsibility (CSR) on other than ongoing projects requiring a transfer of a Fund specified in Schedule VII to the Act in compliance with the second proviso to sub section (5) of Section 135 of the Act. Accordingly, provisions of paragraph 3 (xx) (a) of the Order are not applicable to the Company.
  - b) Since the Company does not have any unspent amount under sub section (5) of Section 135 of the Act pursuant to any ongoing project and accordingly does not require any amount to transfer to special account in compliance to provisions of sub section (6) of Section 135 of the Act.
- (xxi) The reporting under clause (xxi) is not applicable in respect of audit of standalone financial statements of the Company. Accordingly, no comment has been included in respect of said clause under this report.

For **R S Agrawal & Associates** *Chartered Accountants*(Firm Registration No. 100156W)

O. P. Agrawal
Partner
Membership No. 045862
UDIN:23045862BGWMPI9657



#### ANNEXURE B TO INDEPENDENT AUDITOR'S REPORT - 31 MARCH 2023

Referred to in paragraph 2A(f) under the heading of "Report on Other Legal and Regulatory Requirements" of our report of even date

Report on the Internal Financial Controls with reference to standalone financial statements under Clause (i) of Sub-section 3 of Section 143 of the Companies Act, 2013 ("the Act")

#### Opinion

We have audited the internal financial controls with reference to standalone financial statements of **Rexnord Electronics and Controls Limited** ("the Company") as of 31 March 2023 in conjunction with our audit of the standalone financial statements of the Company for the year ended on that date.

In our opinion, the Company has, in all material respects, an adequate internal financial controls with reference to standalone financial statements and such internal financial controls were operating effectively as at 31 March 2023, based on the internal financial controls with reference to financial statements criteria established by the Company considering the essential components of such internal controls stated in the Guidance Note on Audit of Internal Financial Controls over Financial Reporting issued by the Institute of Chartered Accountants of India ("the Guidance Note").

# Management's and Board of Directors' Responsibility for Internal Financial Controls

The Company's management and the Board of Directors are responsible for establishing and maintaining internal financial controls based on the internal financial controls with reference to standalone financial statements criteria established by the Company considering the essential components of internal control stated in the Guidance Note. These responsibilities include the design, implementation and maintenance of adequate internal financial controls that were operating effectively for ensuring the orderly and efficient conduct of its business, including adherence to the Company's policies, the safeguarding of its assets, the prevention and detection of frauds and errors, the accuracy and completeness of the accounting records, and the timely preparation of reliable financial information, as required under the Act.

#### Auditors' Responsibility

Our responsibility is to express an opinion on the Company's internal financial controls with reference to standalone financial statements based on our audit. We conducted our audit in accordance with the Guidance Note and the Standards on Auditing prescribed under section 143(10) of the Act, to the extent applicable to an audit of internal financial controls with reference to standalone financial statements. Those Standards and the Guidance Note require that we comply with ethical requirements and plan and perform the audit to obtain reasonable assurance about whether adequate internal financial controls with reference to the standalone financial statements were established and maintained and if such controls operated effectively in all material respects.

Our audit involves performing procedures to obtain audit evidence about the adequacy of the internal financial controls with reference to standalone financial statements and their operating effectiveness. Our audit of internal financial controls with reference to standalone financial statements included obtaining an understanding of internal financial controls with reference to standalone financial statements, assessing the risk that a material weakness exists, and testing and evaluating the design and operating effectiveness of internal control based on

the assessed risk. The procedures selected depend on the auditor's judgement, including the assessment of the risks of material misstatement of the standalone financial statements, whether due to fraud or error.

We believe that the audit evidence we have obtained is sufficient and appropriate to provide a basis for our audit opinion on the Company's internal financial controls with reference to standalone financial statements.

# Meaning of Internal Financial Controls with reference to Standalone Financial Statements

A company's internal financial control with reference to standalone financial statements is a process designed to provide reasonable assurance regarding the reliability of financial reporting and the preparation of standalone financial statements for external purposes in accordance with generally accepted accounting principles. A company's internal financial controls with reference to standalone financial statements includes those policies and procedures that (1) pertain to the maintenance of records that, in reasonable detail, accurately and fairly reflect the transactions and dispositions of the assets of the company; (2) provide reasonable assurance that transactions are recorded as necessary to permit preparation of financial statements in accordance with generally accepted accounting principles, and that receipts and expenditures of the company are being made only in accordance with authorisations of management and directors of the company; and (3) provide reasonable assurance regarding prevention or timely detection of unauthorised acquisition, use, or disposition of the company's assets that could have a material effect on the standalone financial statements.

# Inherent Limitations of Internal Financial Controls with reference to Standalone Financial Statements

Because of the inherent limitations of internal financial controls with reference to standalone financial statements, including the possibility of collusion or improper management override of controls, material misstatements due to error or fraud may occur and not be detected. Also, projections of any evaluation of the internal financial controls with reference to standalone financial statements to future periods are subject to the risk that the internal financial controls with reference to standalone financial statements may become inadequate because of changes in conditions, or that the degree of compliance with the policies or procedures may deteriorate.

For **R S Agrawal & Associates** *Chartered Accountants*(Firm Registration No. 100156W)

O. P. Agrawal
Partner
Membership No. 045862
UDIN:23045862BGWMPI9657



### STANDALONE BALANCE SHEET AS AT 31ST MARCH 2023

				/ A ma	الما تجينه الجينية
Particulars	Note		As at 31.03.2023	•	ount in ₹ Lakł s at 31.03.202
ASSETS					
Non-current assets	3A	2044.73		2420.99	
Property, plant and equipment Right-of-use asset	3B	770.21		771.39	
Capital-work-in-progress (CWIP)	3C	3.04		0.00	
Intangible assets	3D	5.12		2.23	
Financial assets	30	J.12		2.20	
Investments	4	200.00		200.00	
Loans	5	36.46		32.85	
Other financial assets	6	213.28		15.55	
Income tax assets (net)	7	15.22		0.00	
Other non-current assets	8	112.81		113.02	
Total non-current assets	Ü		3400.87	110.02	3556.0
Current assets			0-100.01		0000.
Inventories	9	2292.29		1801.00	
Financial assets	Ü				
Investments	10	0.07		82.63	
Trade receivables	11	594.75		278.94	
Cash and cash equivalents	12	168.14		145.40	
Bank balances other than cash and cash equivalents	13	1300.00		1400.00	
Loans	14	2.32		3.31	
Other financial assets	15	12.26		9.77	
Other current assets	16	166.47		132.36	
otal current assets	10	100.47	4536.30	102.00	3853.
OTAL ASSETS			7937.17		7409.
OTAL AUGLIU					7403.
QUITY AND LIABILITIES					
Equity Equity share capital	17	1115.91		1115.91	
Other equity	18	4674.41		4033.22	
Total equity	10		5790.32	1000.22	5149.
iabilities			0730.02		0140.
Ion-current liabilities					
Financial Liabilities					
Borrowings	19	36.71		50.15	
Lease liabilities	20	600.68		764.32	
Provisions	21				
	22	25.91		21.18	
Deferred tax liabilities (net)  Total non-current liabilities	22	39.40	702.70	138.35	974.
Otal non-current habilities Current liabilities			702.70		974.
Financial Liabilities					
Borrowings	23	497.05		580.67	
Lease liabilities	24	138.11		19.14	
Trade payables	25	130.11		13.14	
i) Total outstanding dues of micro enterprises and small		0.48		0.00	
enterprises		0.40		0.00	
ii) Total outstanding dues of creditors other than micro		470.26		454.95	
enterprises and small enterprises					
Other financial liabilities	26	110.46		74.04	
Other current liabilities	27	216.61		141.58	
Provisions	28	11.18		10.53	
Income-tax liabilities (Net)	29	0.00		5.40	
Total current liabilities	23	0.00	1444.15	3.40	1286.
TOTAL EQUITY AND LIABILITIES			7937.17		7409.
OTAL EGOTT AND EMBILITIES					
Contingent liabilities and commitments	39				
To the extent not provided for)					
Significant accounting policies	2				
The accompanying notes form part of the financial statements	1 to 55				
. , ,	For and on he	half of the Board	of Directors of		
		tronics and Cont			
s per our attached report of even date					
s per our attached report of even date or R. S. Agrawal & Associates	Rexnord Elec		5		
s per our attached report of even date or R. S. Agrawal & Associates nartered Accountants	Rexnord Elec	1H1988PLC047946	i .		
s per our attached report of even date or R. S. Agrawal & Associates	Rexnord Elec CIN: L31200M Kishore Char	1H1988PLC047946	Nainy K. Tanna	Krishnamoort	hy Krishnar
s per our attached report of even date or R. S. Agrawal & Associates nartered Accountants	Rexnord Elec CIN: L31200M Kishore Char Chairman & M	1H1988PLC047946 nd Talwar 1anaging Director	Nainy K. Tanna Wholetime Director	Director	-
s per our attached report of even date or R. S. Agrawal & Associates nartered Accountants	Rexnord Elec CIN: L31200M Kishore Char	1H1988PLC047946 nd Talwar 1anaging Director	Nainy K. Tanna		-
s per our attached report of even date  or R. S. Agrawal & Associates  nartered Accountants  irm Registration No. 100156W)	Rexnord Elec CIN: L31200M Kishore Char Chairman & M DIN 00351751	MH1988PLC047946 Ind Talwar Managing Director	Nainy K. Tanna Wholetime Director DIN 00351762	Director	-
s per our attached report of even date  or R. S. Agrawal & Associates  nartered Accountants  irm Registration No. 100156W)  P. Agrawal	Rexnord Elec CIN: L31200M Kishore Char Chairman & M DIN 00351751 Kundan Talwa	fil1988PLC047946 and Talwar flanaging Director I ar	Nainy K. Tanna Wholetime Director DIN 00351762 Shweta Kalantri	Director	-
s per our attached report of even date  or R. S. Agrawal & Associates nartered Accountants irm Registration No. 100156W)  P. Agrawal artner	Rexnord Elec CIN: L31200M Kishore Char Chairman & M DIN 00351751	fil1988PLC047946 and Talwar flanaging Director I ar	Nainy K. Tanna Wholetime Director DIN 00351762	Director	-
s per our attached report of even date  or R. S. Agrawal & Associates nartered Accountants irm Registration No. 100156W)  P. Agrawal artner	Rexnord Elec CIN: L31200M Kishore Char Chairman & M DIN 00351751 Kundan Talwa	MH1988PLC047946  Ind Talwar  Ianaging Director  I  ar  I Officer	Nainy K. Tanna Wholetime Director DIN 00351762 Shweta Kalantri	Director	-



## STANDALONE STATEMENT OF PROFIT AND LOSS FOR THE YEAR ENDED 31ST MARCH 2023

				(Amo	unt in ₹ Lakhs)
Particulars	Note	For the year end	ed 31.03.2023	For the year end	ded 31.03.2022
Revenue from operations	30		8846.81		7107.16
Other income	31		126.36		109.41
Total Income			8973.17		7216.57
Expenses:					
Cost of materials consumed	32	5461.11		3970.75	
Changes in inventories of finished goods and work in progress	33	(197.98)		94.32	
Employee benefits expense	34	620.15		527.73	
Finance costs	35	160.94		88.67	
Depreciation and amortisation expense	3	245.30		183.98	
Other expenses	36	1580.20		1256.00	
Total expenses			7869.72		6121.45
Profit before exceptional items and tax			1103.45		1095.12
Less: Exceptional items	37		238.40		(138.18)
Profit before tax			865.05		1233.30
Tax expense:					
Current tax			321.97		281.12
Deferred tax			(98.67)		29.76
Tax adjustment for earlier years			(0.25)		0.51
			223.05		311.39
Profit for the year (A)			642.00		921.91
Other comprehensive income					
Items that will not be reclassified subsequently to profit or loss					
Remeasurements of the net defined benefit plans			(1.08)		(2.19)
Income tax on above			(0.27)		(0.55)
Other comprehensive income for the year (B)		_	(0.81)	_	(1.64)
Total comprehensive income for the year (A+B)			641.19		920.27
Earning per equity share	39				
Basic ₹			5.75		8.26
Diluted ₹			5.75		8.26
Significant accounting policies	2				
The accompanying notes form part of the financial statements	1 to 55				

As per our attached report of even date

For R. S. Agrawal & Associates

Chartered Accountants

(Firm Registration No. 100156W)

O. P. Agrawal

Partner Membership No. 045862

Place : Mumbai Dated: May 30, 2023

For and on behalf of the Board of Directors of **Rexnord Electronics and Controls Limited** CIN: L31200MH1988PLC047946

Nainy K. Tanna

DIN 00351762

Shweta Kalantri

Company Secretary

Wholetime Director

Kishore Chand Talwar Chairman & Managing Director

DIN 00351751

Kundan Talwar Chief Financial Officer

Place : Mumbai

Dated: May 30, 2023

Krishnamoorthy Krishnan Director

DIN 08129657



### STANDALONE STATEMENT OF CHANGES IN EQUITY FOR THE YEAR ENDED 31ST MARCH 2023

#### **Equity Share Capital**

(Amount in ₹ Lakhs)

Particulars	Value
Balance at the beginning of the reporting period i.e. 1st April, 2022	1115.91
Changes during the year	0.00
Balance at the end of the reporting period i.e. 31st March, 2023	1115.91
Balance at the beginning of the reporting period i.e. 1st April, 2021	1115.91
Changes during the year	0.00
Balance at the end of the reporting period i.e. 31st March, 2022	1115.91

#### Other Equity

(Amount in ₹ Lakhs)

Particulars	Reserves and	Surplus	Other Comprehensive income	Total	
	Securities Premium Reserve	Retained Earnings	Remeasurements of the net defined benefit plans		
Balance at the beginning of the reporting period i.e. 1st April, 2022	292.28	3738.40	2.54	4033.22	
Profit for the year	0.00	642.00	0.00	642.00	
Other Comprehensive Income for the year*	0.00	0.00	(0.81)	(0.81)	
Balance at the end of the reporting period i.e. 31st March, 2023	292.28	4380.40	1.73	4674.41	
Balance at the beginning of the reporting period i.e. 1st April, 2021	292.28	2816.49	4.18	3112.95	
Profit for the year	0.00	921.91	0.00	921.91	
Other Comprehensive Income for the year*	0.00	0.00	(1.64)	(1.64)	
Balance at the end of the reporting period i.e. 31st March, 2022	292.28	3738.40	2.54	4033.22	

<sup>\*</sup> Net of taxes.

#### Nature of reserves

Significant accounting policies

2

The accompanying notes form part of the financial statements

1 to 55

As per our attached report of even date

For R. S. Agrawal & Associates

Chartered Accountants (Firm Registration No. 100156W)

O. P. Agrawal

Partner

Membership No. 045862

Place : Mumbai Dated: May 30, 2023 For and on behalf of the Board of Directors of **Rexnord Electronics and Controls Limited** 

CIN: L31200MH1988PLC047946

Kishore Chand Talwar Chairman & Managing Director DIN 00351751

Kundan Talwar Chief Financial Officer DIN 00351762 Shweta Kalantri

Nainy K. Tanna

Wholetime Director

Krishnamoorthy Krishnan

Director DIN 08129657

Company Secretary

Place: Mumbai Dated: May 30, 2023

Securities Premium Reserve: Securities premium reserve is used to record the premium on issue of shares. The reserve is utilised in accordance with the provision of the Companies Act, 2013.

Retained Earnings: Retained earnings are the profits that the Company has earned till date, less any transfers to other reserve, dividends or other distributions paid to shareholders.



## STANDALONE CASH FLOW STATEMENT FOR THE YEAR ENDED 31ST MARCH 2023

(Amount in ₹ Lakhs)

Par	iculars	For the year ended	31.03.2023	For the year end	ded 31.03.2022
A)	CASH FLOWS FROM OPERATING ACTIVITIES				
	Profit before tax	865.05		1233.30	
	Adjustments for				
	Depreciation and amortization	245.30		183.98	
	Allowance for doubtful debt/loan s provided/written back (net)	0.00		0.00	
	(Profit)/loss on sale of property, plant & equipment and intangible assets (net)	1.00		(111.48)	
	Loss on compensation of building structure on termination of lease	232.15		0.00	
	Gain on termination of lease	(33.21)		0.00	
	Allowance for impairment in value of investment in debentures	6.25		0.00	
	Allowance for impairment in the value of investments no longer required	0.00		(9.78)	
	Unrealised exchange (gain)/ loss	0.51		14.59	
	Net (gain)/loss on investments	(0.41)		(5.19)	
	Interest income	(78.94)		(58.19)	
	Dividend income	0.00		0.00	
	Interest and other borrowing costs	127.62		67.79	
	Operating profit before working capital changes	1365.32		1315.02	
	Adjustments for :				
	Trade receivables	(315.76)		(23.87)	
	Other receivables	(31.51)		202.78	
	Inventories	(491.29)		(122.15)	
	Trade payables	15.75		(16.23)	
	Other payables	112.10		18.26	
	Cash generated from operations	654.61		1373.81	
	Direct taxes paid	(342.34)		(292.28)	
	Cash flow before extraordinary items	312.27		1081.53	
	Extraordinary items	0.00		0.00	
	NET CASH FROM/(USED IN) OPERATING ACTIVITIES		312.27		1081.53
B)	CASH FLOWS FROM INVESTING ACTIVITIES				
	Proceeds from sale of property, plant & equipment	2.43		185.26	
	Compensation for building structure on termination of lease	405.00		0.00	
	Purchase of property, plant & equipment including ROU, CWIP and Capital Advances	(476.47)		(728.94)	
	Proceeds from sale of intangible assets	0.00		0.29	
	Purchase of intangible assets	(4.41)		(2.18)	
	Proceeds from sale of investments	76.71		186.47	
	Purchase of investments	0.00		(76.00)	
	Loan given to subsidiary	(14.00)		(5.00)	
	Loan refund received from subsidiary	9.00		0.00	
	(Increase)/ decrease in deposits	(27.86)		1.55	
	(Increase)/ decrease in lease deposits	(68.29)		0.00	
	(Increase)/ decrease in bank fixed deposits	0.00		(885.00)	
	Interest income	74.86		53.56	
	Dividend income	0.00		0.00	
	NET CASH FROM/(USED IN) INVESTING ACTIVITIES		(23.03)		(1269.99)



## STANDALONE CASH FLOW STATEMENT FOR THE YEAR ENDED 31ST MARCH 2023 (Contd..)

(Amount in ₹ Lakhs)

For the year ended 31.03.2023	For the year ended 31.03.2022
0.00	70.00
(168.59)	(7.32)
1369.59	879.94
(1334.01)	(876.18)
(44.94)	(16.09)
35.42	0.00
(123.97)	(69.48)
(266.50)	(19.13)
22.74	(207.59)
145.40	352.99
168.14	145.40
	0.00 (168.59) 1369.59 (1334.01) (44.94) 35.42 (123.97) (266.50) 22.74

#### Notes:

2. Change in liability arising from financing activities

Particulars	Non-current borrowing*	Current borrowing**
Balance as at 1st April 2021	151.72	398.07
Net cash flows	62.68	3.76
Effect of unrealised exchange gain/loss	4.34	10.25
Balance as at 31st March 2022	218.74	412.08
Balance as at 1st April 2022	218.74	412.08
Net cash flows	(168.59)	71.00
Effect of unrealised exchange gain/loss	0.00	0.52
Balance as at 31st March 2023	50.15	483.60

<sup>\*</sup> Non current borrowings include the current maturities of non current borrowings

5. Figures of the previous year have been regrouped wherever necessary.

Significant accounting policies 2

The accompanying notes form part of the financial statements 1 to 55

As per our attached report of even date

For R. S. Agrawal & Associates

Chartered Accountants

(Firm Registration No. 100156W)

O. P. Agrawal

Partner

Membership No. 045862

Place : Mumbai Dated : May 30, 2023 For and on behalf of the Board of Directors of **Rexnord Electronics and Controls Limited** 

CIN: L31200MH1988PLC047946

Kishore Chand Talwar Chairman & Managing Director DIN 00351751

Kundan Talwar Chief Financial Officer

Shweta Kalantri Company Secretary

Nainy K. Tanna

DIN 00351762

Wholetime Director

Place : Mumbai Dated : May 30, 2023 Krishnamoorthy Krishnan

Director DIN 08129657

<sup>1.</sup> The above cash flow statement has been prepared under the indirect method as set out in Indian Accounting Standard 7 on "Statement of Cash Flow" notified u/s 133 of Companies Act, 2013 ("Act") read with relevant rules issued thereunder and the relevant provisions of the Act.

<sup>\*\*</sup> Current borrowings include the movement in working capital borrowings

<sup>3.</sup> Refer note 12 for details of cash and cash equivalents.

<sup>4.</sup> All figures in brackets reflects cash outflow.



#### Note 1: CORPORATE INFORMATION

Rexnord Electronics and Controls Limited ("the Company") is a public limited Company domiciled in India with its registered office located at 92-D, Government Industrial Estate, Sahyadrinagar Charkop, Kandivali (West), Mumbai-400067. The Company is listed on the Bombay Stock Exchange (BSE). The Company is manufacturer of fans & motors. The Company has its manufacturing facility at Survey no. 62, 74, 75, 20, Village Devdal (Sagpada), Opp Sagar Hotel Kaman Bhiwandi Road, Kaman Tal- Vasai, Dist Thane- 401208 and sells its products in the Indian and Overseas Markets.

#### Note 2: SIGNIFICANT ACCOUNTING POLICIES

#### 2.1) BASIS OF PREPARATION

#### A) Statement of Compliance

- a) These financial statements have been prepared in accordance with the Indian Accounting Standards (hereinafter referred to as the 'Ind AS') as notified by Ministry of Corporate Affairs pursuant to section 133 of the Companies Act, 2013 read with Rule 3 of the Companies (Indian Accounting Standards) Rules, 2015 and Companies (Indian Accounting Standards) Amendment Rules, 2016.
- b) The financial statements have been prepared on accrual and going concern basis. The accounting policies are applied consistently to all the periods presented in the financial statements. All assets and liabilities have been classified as current or non-current as per the Company's normal operating cycle and other criteria as set out in the Division II of Schedule III to the Companies Act, 2013. Based on the nature of products and the time between acquisition of assets for processing and their realization in cash and cash equivalents, the Company has ascertained its operating cycle as 12 months for the purpose of current or non-current classification of assets and liabilities.
- c) The financial statements of the Company for the year ended 31st March, 2023 were approved for issue in accordance with the resolution of the Board of Directors on 30th May, 2023.

#### B) Basis of Measurement

The financial statements have been prepared on a historical cost basis, except for the following:

- certain financial assets and liabilities (including derivative instruments) that are measured at fair value (refer accounting policy regarding financial instruments and derivatives and hedging activities); and
- defined benefit plans –present value of defined benefit obligation unless otherwise indicated.

#### C) Functional and Presentation Currency

These financial statements are presented in Indian Rupees, the functional currency of the Company. All amounts have been rounded-off to the nearest lakhs, unless otherwise indicated. Items included in the financial statements of the Company are recorded using the currency of the primary economic environment in which the Company operates (the 'functional currency').

#### D) Use of Estimates

- a) The preparation of financial statements in conformity with Ind AS requires the management to make judgments, estimates and assumptions that affect the reported amounts of revenues, expenses, assets and liabilities and the disclosure of contingent liabilities, at the end of the reporting period. Although these estimates are based on the management's best knowledge of current events and actions, uncertainty about these assumptions and estimates could result in the outcomes requiring a material adjustment to the carrying amounts of assets or liabilities prospectively.
- b) Information about critical judgments in applying accounting policies, as well as estimates and assumptions that have the most significant effect to the carrying amounts of assets and liabilities within the next financial year, are included in the following notes:
  - i) Measurement of defined benefit obligations Note 41.

- Measurement and likelihood of occurrence of provisions and contingencies - Note 21 & 28 and 39.
- iii) Recognition of deferred tax liabilities Note 22.

#### E) Measurement of fair values

The Company's accounting policies and disclosures require the measurement of fair values for, both financial assets and liabilities.

The Company has an established control framework with respect to the measurement of fair values. The management regularly reviews significant unobservable inputs and valuation adjustments. If third party information is used to measure fair values, then the management assesses the evidence obtained from the third parties to support the conclusion that such valuations meet the requirements of Ind AS, including the level in the fair value hierarchy in which such valuations should be classified.

When measuring the fair value of a financial asset or a financial liability, the Company uses observable market data as far as possible. Fair values are categorized into different levels in a fair value hierarchy based on the inputs used in the valuation techniques as follows.

- Level 1: quoted prices (unadjusted) in active markets for identical assets or liabilities.
- Level 2: inputs other than quoted prices included in Level 1 that are observable for the asset or liability, either directly (i.e. as prices) or indirectly (i.e. derived from prices).
- Level 3: inputs for the asset or liability that are not based on observable market data (unobservable inputs).

If the inputs used to measure the fair value of an asset or a liability fall into different levels of the fair value hierarchy, then the fair value measurement is categorized in its entirety in the same level of the fair value hierarchy as the lowest level input that is significant to the entire measurement.

Further information about the assumptions made in measuring fair values is included in the Note 43.

#### 2.2) REVENUE RECOGNITION

The Company derives revenues primarily from sale of manufactured goods.

#### Sale of products

Revenue from sale of products is recognised when control of the products has transferred, being when the products are delivered to the customer. Delivery occurs when the products have been shipped or delivered to the specific location as the case may be, the risks of loss has been transferred, and either the customer has accepted the products in accordance with the sales contract, or the Company has objective evidence that all criteria for acceptance have been satisfied. Sale of products include related ancillary services, if any.

The Company does not expect to have any contracts where the period between the transfer of the promised goods or services to the customer and payment by the customer exceeds one year. As a consequence, it does not adjust any of the transaction prices for the time value of money.

#### Other operating revenue - Export incentives

The benefits, on account of entitlement to import duty free raw material under the Advance License Scheme in respect of goods already exported, are not valued and brought into the books in the year of export. The raw materials are recorded at cost at which they are procured in the year of import.

The benefits under RODTEP Schemes and Duty Drawback Scheme are recognized when the exports are made.

### 2.3) EMPLOYEE BENEFITS

#### a) Short term employee benefits

All employee benefits payable wholly within twelve months of rendering services are classified as short-term employee benefits. Short-term employee benefits are expensed as the related service is provided. A liability is recognised for the amount expected to be paid if the Company has a present legal or constructive obligation to pay this amount as a result of past service provided by the employee and the obligation can be estimated reliably.

Short-term benefits such as salaries, wages, bonus, ex gratia, short-term compensation absences, etc., are determined on an undiscounted basis and recognized in the period in which the employee renders the related service.



#### b) Post-employment benefits

#### Defined contribution plans

Obligations for contributions to defined contribution plans such as Provident Fund maintained with Regional Provident Fund Office is expensed as the related service is provided.

#### Defined benefit plans

The following post – employment benefit plans are covered under the defined benefit plans:

#### Gratuity

The Company provides for gratuity, a defined benefit retirement plan covering eligible employees. The Gratuity Plan provides a lump-sum payment to vested employees at retirement, death, incapacitation or termination of employment, of an amount based on the respective employee's salary and the tenure of employment with the Company. The calculation of defined benefit obligations is performed annually by a qualified actuary using the projected unit credit method.

Remeasurement gains and losses arising from experience adjustments and changes in actuarial assumptions are recognized in the period in which they occur, directly in other comprehensive income.

#### c) Other long-term employee benefits

#### Compensated absences

The Company does not have any leave encashment policy. Further any unutilized leave at the end of the year is lapsed and not eligible for carry forward.

#### 2.4) FOREIGN CURRENCY TRANSACTIONS AND TRANSCLATION

Transactions in foreign currencies are recorded in the functional currency, by applying to the foreign currency amount the exchange rate between the functional currency and the foreign currency at the date of the transaction.

Foreign currency monetary items (assets and liabilities) are restated using the exchange rate prevailing at the reporting date.

Exchange differences arising on settlement or translation of monetary items are recognised in Statement of Profit and Loss except to the extent of exchange differences which are regarded as an adjustment to finance costs on foreign currency borrowings that are directly attributable to the acquisition or construction of qualifying assets, are capitalized as cost of assets

Non-monetary items that are measured in terms of historical cost in a foreign currency are recorded using the exchange rates at the date of the transaction. Non-monetary items measured at fair value in a foreign currency are translated using the exchange rates at the date when the fair value was measured. The gain or loss arising on translation of non-monetary items measured at fair value is treated in line with the recognition of the gain or loss on the change in fair value of the item (i.e., translation differences on items whose fair value gain or loss is recognised in OCI or Statement of Profit and Loss, respectively).

### 2.5) ACCOUNTING FOR TAXES ON INCOME

Income tax expense for the period comprises of current tax and deferred tax. It is recognised in the Statement of Profit and Loss except to the extent it relates to a business combination or to an item which is recognized directly in equity or in other comprehensive income.

Current tax is the expected tax payable on the taxable income for the year using applicable tax rates at the Balance Sheet date, and any adjustment to taxes in respect of previous years.

Deferred tax is recognised in respect of temporary differences between the carrying amount of assets and liabilities for financial reporting purposes and the corresponding amounts used for taxation purposes.

A deferred tax liability is recognised based on the expected manner of realization or settlement of the carrying amount of assets and liabilities, using tax rates enacted, or substantively enacted, by the end of the reporting period. Deferred tax assets are recognised only to the extent that it is probable that future taxable profits will be available against which the asset can be utilized. Deferred tax assets are reviewed at each reporting date and reduced to the extent that it is no longer probable that the

related tax benefit will be realized; such reductions are reversed when the probability of future taxable profits improves. Unrecognized deferred tax assets are reassessed at each reporting date and recognised to the extent that it has become probable that future taxable profits will be available against which they can be used.

Current tax assets and current tax liabilities are offset when there is a legally enforceable right to set off the recognised amounts and there is an intention to settle the asset and the liability on a net basis. Deferred tax assets and deferred tax liabilities are offset when there is a legally enforceable right to set off current tax assets against current tax liabilities; and the deferred tax assets and the deferred tax liabilities relate to income taxes levied by the same taxation authority.

MAT credit entitlement is recognized and carried forward only if there is a reasonable certainty of it being set off against regular tax payable within the stipulated statutory period.

#### 2.6) PROPERTY, PLANT & EQUIPMENT

Property, plant and equipment are stated at acquisition cost net of accumulated depreciation and accumulated impairment losses, if any. Cost comprises of purchase price and any attributable cost such as duties, freight, borrowing costs, erection and commissioning expenses incurred in bringing the asset to its working condition for its intended use. If significant parts of an item of property, plant and equipment have different useful lives, then they are accounted and depreciated for as separate items (major components) of property, plant and equipment.

Subsequent costs are included in the asset's carrying amount or recognised as a separate asset, as appropriate, only when it is probable that future economic benefits associated with the item will flow to the Company and the cost of the item can be measured reliably. All other repairs and maintenance are charged to the Statement of profit and loss during the period in which they are incurred.

Gains or losses arising on retirement or disposal of property, plant and equipment are recognised in the Statement of profit and loss.

Property, plant and equipment which are not ready for intended use as on the date of Balance Sheet are disclosed as "Capital work-in-progress".

#### 2.7) INTANGIBLE ASSETS

Intangible Assets are stated at cost of acquisition net of recoverable taxes, trade discount and rebates less accumulated amortization/depletion and impairment loss, if any. Such cost includes purchase price, borrowing costs, and any cost directly attributable to bringing the asset to its working condition for the intended use, net charges on foreign exchange contracts and adjustments arising from exchange rate variations attributable to the intancible assets

Subsequent costs are included in the asset's carrying amount or recognised as a separate asset, as appropriate, only when it is probable that future economic benefits associated with the item will flow to the entity and the cost can be measured reliably.

Gains or losses arising from derecognition of an intangible asset are measured as the difference between the net disposal proceeds and the carrying amount of the asset and are recognised in the Statement of Profit and Loss when the asset is derecognized.

Upon first-time adoption of Ind AS, the Company has elected to measure all its intangible assets at the Previous GAAP carrying amount as its deemed cost on the date of transition to Ind AS i.e., 1st April, 2016.

#### 2.8) RESEARCH AND DEVELOPMENT EXPENDITURE

Revenue expenditure pertaining to research is charged to the Statement of Profit and Loss. Development costs of products are charged to the Statement of Profit and Loss unless a product's technological and commercial feasibility has been established, in which case such expenditure is capitalized.

#### 2.9) DEPRECIATION

Depreciation on Property, Plant & Equipment is provided on straight line method at the rates and in the manner specified in Schedule II to the Companies Act, 2013. In the case of revalued assets, depreciation is calculated on straight line method on the revalued amounts as determined by the valuer.

Depreciation on Property, Plant & Equipment added/disposed off/discarded during the period is provided on the pro-rata basis with reference to the date of addition/disposal/discarding.



The residual values, useful lives and method of depreciation of property, plant and equipment is reviewed at each financial year end and adjusted prospectively, if appropriate.

#### 2.10) AMORTIZATION

Intangible assets (Application Software) acquired by the Company are amortized on a straight-line basis over its useful life i.e. three years, as decided by the management.

Right of use asset (Leasehold land) is amortized over the primary period of lease

Amortization methods, useful lives and residual values are reviewed at each reporting date and adjusted prospectively, if appropriate.

#### 2.11) BORROWING COSTS

Borrowing costs include exchange differences arising from foreign currency borrowings to the extent they are regarded as an adjustment to the interest cost. Borrowing costs that are directly attributable to the acquisition or construction of qualifying assets are capitalized as part of the cost of such assets. A qualifying asset is one that necessarily takes substantial period of time to get ready for its intended use.

Interest income earned on the temporary investment of specific borrowings pending their expenditure on qualifying assets is deducted from the borrowing costs eligible for capitalization.

All other borrowing costs are charged to the Statement of Profit and Loss for the period for which they are incurred.

#### **2.12) LEASES**

#### As a lessee:

The Company assesses whether a contract is, or contains a lease, at inception of the contract. A contract is, or contains, a lease if the contract conveys the right to control the use of an identified asset for a period of time in exchange for consideration. To assess whether a contract conveys the right to control the use of an identified asset, the Company assesses whether: i) the contract involves the use of an identified asset ii) the Company has substantially all of the economic benefits from use of the asset through the period of the lease and iii) the Company has the right to direct the use of the asset.

At the commencement date of the lease, the Company recognizes a right-of-use asset and a corresponding lease liability for all lease arrangements in which it is lessee, except for short-term leases (leases with a term of twelve months or less), leases of low value assets and, for contract where the lessee and lessor has right to terminate a lease without permission from the other party with no more than an insignificant penalty. The lease expense of such short-term leases, low value assets leases and cancellable leases, are recognized as an operating expense on a straight-line basis over the term of the lease.

At commencement date, lease liability is measured at the present value of the lease payments to be paid during non-cancellable period of the contract, discounted using the incremental borrowing rate. The right-of-use assets is initially recognized at the amount of the initial measurement of the corresponding lease liability, lease payments made at or before commencement date less any lease incentives received and any initial direct costs.

Subsequently the right-of-use asset is measured at cost less accumulated depreciation and any impairment losses. Lease liability is subsequently measured by increasing the carrying amount to reflect interest on the lease liability (using effective interest rate method) and reducing the carrying amount to reflect the lease payments made. The right-of-use asset and lease liability are also adjusted to reflect any lease modifications or revised in-substance fixed lease payments.

#### As a lessor:

Leases for which the Company is a lessor is classified as finance or operating leases. Whenever the terms of the lease transfer substantially all the risks and rewards of ownership to the lessee, the contract is classified as a finance lease. All other leases are classified as operating leases.

Income from operating leases where the Company is a lessor is recognized as income on a straight-line basis over the lease term unless the receipts are structured to increase in line with expected general inflation to compensate for the expected inflationary cost increases. The respective leased assets are included in the Standalone Balance Sheet

based on their nature. Leases of property, plant and equipment where the Company as a lessor has substantially transferred all the risks and rewards are classified as finance lease. Finance leases are capitalized at the inception of the lease at the fair value of the leased property or, if lower, the present value of the minimum lease payments. The corresponding rent receivables, net of interest income, are included in other financial assets. Each lease receipt is allocated between the asset and interest income. The interest income is recognized in the Standalone Statement of Profit and Loss over the lease period so as to produce a constant periodic rate of interest on the remaining balance of the asset for each period.

#### 2.13) PROVISION, CONTINGENT LIABILITIES & CONTINGENT ASSETS

Provisions are recognized when the Company has a present obligation, as a result of past events, for which it is probable that an outflow of economic benefits will be required to settle the obligation and a reliable estimate can be made for the amount of the obligation.

If the effect of the time value of money is material, provisions are discounted to reflect its present value using a current pre-tax rate that reflects the current market assessments of the time value of money and the risks specific to the obligation. When discounting is used, the increase in the provision due to the passage of time is recognised as a finance cost.

A contingent liability is a possible obligation that arise from past events whose existence will be confirmed by the occurrence or non-occurrence of one or more uncertain future events beyond the control of the company or a present obligation that is not recognised because it is probable that an outflow of resources will not be required to settle the obligation. However, if the possibility of outflow of resources, arising out of present obligation, is remote, it is not even disclosed as contingent liability. The company does not recognize a contingent liability but discloses its existence in the financial statement.

Contingent assets are neither recognized nor disclosed in the financial statements.

#### 2.14) IMPAIRMENT OF NON-FINANCIAL ASSETS

At each reporting date, the Company reviews the carrying amounts of its non-financial assets (other than deferred tax assets) to determine whether there is any indication of impairment. If any such indication exists, then the asset's recoverable amount is estimated. For impairment testing, assets are grouped together into the smallest group of assets that generates cash inflows from continuing use that are largely independent of the cash inflows of other assets or Cash generating units ("CGU"). The recoverable amount of an asset or CGU is the greater of its value in use and its fair value less costs to sell. Value in use is based on the estimated future cash flows, discounted to their present value using a pre-tax discount rate that reflects current market assessments of the time value of money and the risks specific to the asset or CGU. An impairment loss is recognised if the carrying amount of an asset or CGU exceeds its recoverable amount. Impairment losses are recognised in profit or loss. An impairment loss is reversed only to the extent that the asset's carrying amount does not exceed the carrying amount that would have been determined, net of depreciation or amortization, if no impairment loss had been recognized.

#### 2.15) EARNINGS PER SHARE

Basic earnings per share are calculated by dividing the net profit for the period attributable to equity shareholders by the weighted-average number of equity shares outstanding during the period. The weighted-average number of equity shares outstanding during the period and for all years presented is adjusted for events such as bonus issue; bonus element in a rights issue to existing shareholders; share split; and reverse share split (consolidation of shares) that have changed the number of equity-shares outstanding, without a corresponding change in resources.

For the purpose of calculating diluted earnings per share, the net profit or loss for the period attributable to equity shareholders and the weighted-average number of shares outstanding during the period are adjusted for the effects of all dilutive potential equity shares.

#### 2.16) INVENTORIES

Inventories are valued at lower of cost and estimated net realizable value. Obsolete, defective and unserviceable stocks are provided for. Materials-in-process are valued at raw material cost and estimated cost of conversion. Cost of finished goods includes conversion and other costs incurred in bringing the inventories to their present location and condition

Cost of Inventories is computed on FIFO basis. Goods in transit, if any, are stated at actual cost incurred upto the date of balance sheet.



#### 2.17) FINANCIAL INSTRUMENTS

#### I. FINANCIAL ASSETS

#### A) Initial Recognition and Measurement

Financial assets are recognised when the Company becomes a party to the contractual provisions of the instrument. Financial assets which are recognised at fair value through profit and loss (FVTPL), its transaction cost is recognized in the statement of profit and loss. In other cases, the transaction cost is attributed to the acquisition value of the financial asset. Trade receivables and debt securities are initially recognised when they are originated. All other financial assets and financial liabilities are initially recognised when the Company becomes a party to the contractual provisions of the instrument.

#### B) Classification And Subsequent Measurement

- a) Amortized cost: A financial asset is measured at amortized cost if it is held within a business model whose objective is to hold the asset in order to collect contractual cash flows and the contractual terms of the financial asset give rise on specified dates to cash flows that are solely payments of principal and interest on the principal amount outstanding.
- b) Fair value through other comprehensive income (FVOCI): A financial asset is measured at FVTOCI if it is held within a business model whose objective is achieved by both collecting contractual cash flows and selling financial assets and the contractual terms of the financial asset give rise on specified dates to cash flows that are solely payments of principal and interest on the principal amount outstanding.
- Fair value through profit and loss (FVTPL): A financial asset which is not classified in any of the above categories are measured at FVTPL.

Financial assets are not reclassified subsequent to their recognition, except if and in the period the Company changes its business model for managing financial assets.

#### C) Cash and bank balances

- (i) Cash and cash equivalents which includes cash in hand, deposits held at call with banks and other short-term deposits which are readily convertible into known amounts of cash, are subject to an insignificant risk of change in value and have maturities of 3 months or less from the date of such deposits. These balances with banks are unrestricted for withdrawal and usage.
- (ii) Other bank balances which include balances and deposits with banks that are restricted for withdrawal and usage.

### D) Investments in subsidiaries

Investments in subsidiaries are carried at cost less accumulated impairment losses, if any. Where an indication of impairment exists, the carrying amount of the investment is assessed and written down immediately to its recoverable amount. On disposal of investments in subsidiaries, the difference between net disposal proceeds and the carrying amounts are recognized in the Statement of Profit and Loss.

#### E) Equity instruments

All other equity investments are measured at fair value, with value changes recognised in Statement of Profit and Loss, except for those equity investments for which the Company has elected to present the value changes in 'Other Comprehensive Income'.

#### F) Trade receivables and loans

Trade receivables are initially recognised at fair value. Subsequently, these assets are held at amortized cost, using the effective interest rate (EIR) method net of any expected credit losses. The EIR is the rate that discounts estimated future cash income through the expected life of financial instrument.

#### G) Debt Instruments

Debt instruments are initially measured at amortized cost, fair value through other comprehensive income ('FVOCI') or fair value through profit or loss ('FVTPL') till derecognition on the basis of (i) the entity's business model for managing the financial assets and (ii) the contractual cash flow characteristics of the financial asset.

#### H) Impairment of Financial Asset

In accordance with Ind-AS 109, the Company applies Expected Credit Loss (ECL) model for measurement and recognition of impairment loss on the following financial assets and credit risk exposure:

 Financial assets that are debt instruments, and are measured at amortized cost e.g., loans, security deposits, bank deposits and bank balance.

#### b) Trade receivables

The Company follows 'simplified approach' for recognition of impairment loss allowance on trade receivables which do not contain a significant financing component. The application of simplified approach does not require the Company to track changes in credit risk. Rather, it recognizes impairment loss allowance based on lifetime ECLs at each reporting date, right from its initial recognition.

For recognition of impairment loss on other financial assets and risk exposure, the Company determines that whether there has been a significant increase in the credit risk since initial recognition. If credit risk has not increased significantly, 12 months ECL is used to provide for impairment loss. However, if credit risk has increased significantly, lifetime ECL is used. If, in a subsequent period, credit quality of the instrument improves such that there is no longer a significant increase in credit risk since initial recognition, then the entity reverts to recognizing impairment loss allowance based on 12-month ECL.

The impairment losses and reversals are recognised in Statement of Profit and Loss.

#### I) Income recognition

#### Interest income

Interest income is accrued on a time proportion basis, by reference to the principal outstanding and effective interest rate applicable.

#### Dividend income

Dividend income from investments is recognised when the right to receive payment has been established.

#### II. FINANCIAL LIABILITIES

#### A) Initial Recognition and Measurement

Financial liabilities are recognised when the Company becomes a party to the contractual provisions of the instrument. Financial liabilities are initially measured at the amortized cost unless at initial recognition, they are classified as fair value through profit and loss. In case of trade payables, they are initially recognised at fair value and subsequently, these liabilities are held at amortized cost, using the effective interest method.

#### B) Classification And Subsequent Measurement

Financial liabilities are subsequently measured at amortized cost using the EIR method. Financial liabilities carried at fair value through profit or loss are measured at fair value with all changes in fair value recognised in the Statement of Profit and Loss.

#### III. DERECOGNITION OF FINANCIAL INSTRUMENTS

The Company derecognizes a financial asset when the contractual rights to the cash flows from the financial asset expire or it transfers the financial asset and the transfer qualifies for derecognition under Ind AS 109. A financial liability (or a part of a financial liability) is derecognized from the Company's Balance Sheet when the obligation specified in the contract is discharged or cancelled or expires.

## IV. OFFSETTING OF FINANCIAL ASSETS AND FINANCIAL LIABILITIES

Financial assets and liabilities are offset and the net amount presented in the statement of financial position when, and only when, the Company has a legal right to offset the amounts and intends either to settle on a net basis or to realize the asset and settle the liability simultaneously.



#### 2.18) DERIVATIVES AND HEDGING ACTIVITIES:

The Company holds derivative financial instruments such as foreign exchange forward, interest rate swaps, currency swaps and currency options to mitigate the risk of changes in exchange rates or interest rate. The counterparty for these contracts is generally a bank.

i) Financial assets or financial liabilities, at fair value through profit or loss:

This category has derivative financial assets or liabilities which are not designated as hedges.

Although the Company believes that these derivatives constitute hedges from an economic perspective, they may not qualify for hedge accounting under Ind AS 109, Financial Instruments. Any derivative that is either not designated a hedge, or is so designated but is ineffective as per Ind AS 109, is categorized as a financial asset or financial liability, at fair value through profit or loss.

Derivatives not designated as hedges are recognized initially at fair value and attributable transaction costs are recognized in net profit in the Standalone Statement of Profit and Loss, when incurred. Subsequent to initial recognition, these derivatives are measured at fair value through profit or loss and the resulting gains or losses are included in other income or other expenses. Assets / liabilities in this category are presented as current assets / current liabilities if they are either held for trading or are expected to be realized within 12 months after the Standalone Balance Sheet date.

#### ii) Cash flow hedge:

The Company designates certain foreign exchange forward and options contracts as cash flow hedges to mitigate the risk of foreign exchange exposure on firm commitment and highly probable forecast transactions.

When a derivative is designated as a cash flow hedging instrument, the effective portion of changes in the fair value of the derivative is recognized in other comprehensive income and accumulated in the cash flow hedging reserve. Any ineffective portion of changes in the fair value of the derivative is recognized immediately in the net profit in the Statement of Profit and Loss. If the hedging instrument no longer meets the criteria for hedge accounting, then hedge accounting is discontinued prospectively. If the hedging instrument expires or is sold, terminated or exercised, the cumulative gain / (loss) on the hedging instrument recognized in cash flow hedging reserve till the period the hedge was effective remains in cash flow hedging reserve until the forecasted transaction occurs. The cumulative gain/(loss) previously recognized in the cash flow hedging reserve is transferred to the Statement of Profit and Loss upon the occurrence of the related forecasted transaction.

If the forecasted transaction is no longer expected to occur, then the amount accumulated in cash flow hedging reserve is reclassified to net profit in the Statement of Profit and Loss.

#### 2.19) SEGMENT REPORTING

Operating segments are reported in a manner consistent with the internal reporting provided to the chief operating decision maker.

#### 2.20) RECENT INDIAN ACCOUNTING STANDARDS (IND AS)

Ministry of Corporate Affairs ("MCA") notifies new standard or amendments to the existing standards under Companies (Indian Accounting Standards) Rules as issued from time to time. On March 31, 2023, MCA amended the Companies (Indian Accounting Standards) Rules, 2015 by issuing the Companies (Indian Accounting Standards) Amendment Rules, 2023, applicable from April 1, 2023, as below:

#### Ind AS 1 - Presentation of Financial Statements

The amendments require entities to disclose their material accounting policies rather than their significant accounting policies. Accounting policy information, together with other information, is material when it can reasonably be expected to influence decisions of primary users of general-purpose financial statements. The Company does not expect this amendment to have any significant impact in its financial statements.

## Ind AS 8 – Accounting Policies, Changes in Accounting Estimates and Errors

This amendment has introduced a definition of 'accounting estimates' and included amendments to Ind AS 8 to help entities distinguish changes in accounting policies from changes in accounting estimates. Under the new definition, accounting estimates are "monetary amounts in financial statements that are subject to measurement uncertainty". Entities develop accounting estimates if accounting policies require items in financial statements to be measured in a way that involves measurement uncertainty. The Company does not expect this amendment to have any significant impact in its financial statements.

#### Ind AS 12 - Income Taxes

The amendments clarify how entities account for deferred tax on transactions such as leases and decommissioning obligations. The amendment narrows the scope of the recognition exemption in paragraphs 15 and 24 of Ind AS 12 (recognition exemption) so that it no longer applies to transactions that, on initial recognition, give rise to equal taxable and deductible temporary differences. The Company does not expect this amendment to have any significant impact in its financial statements.



#### NOTE 3A: PROPERTY, PLANT AND EQUIPMENT

(Amount in ₹ Lakhs)

PARTICULARS	Gross carrying value as at 1st April 2022	Additions	Disposals	Gross carrying value as at 31st March 2023	Accumulated Depreciation as at 1st April 2022	Depreciation	Accumulated Depreciation on disposals	Accumulated Depreciation as at 31st March 2023	Net Carrying Value as at 31st March 2023
Property, plant & equipment									
Land	736.33	0.00	0.00	736.33	0.00	0.00	0.00	0.00	736.33
Factory buildings	856.05	0.00	855.80	0.25	194.26	24.38	218.64	0.00	0.25
Residential flats	15.83	0.00	0.00	15.83	2.09	0.35	0.00	2.44	13.39
Plant and machineries	865.84	370.75	5.35	1231.24	271.26	65.33	1.98	334.61	896.63
Moulds and dies	158.58	8.43	0.00	167.01	101.70	13.75	0.00	115.45	51.56
Furniture and fixtures	101.06	14.27	0.00	115.33	57.64	9.46	0.00	67.10	48.23
Office equipments	31.37	8.52	0.55	39.34	23.31	4.33	0.50	27.14	12.20
Vehicles	294.50	0.00	0.00	294.50	41.34	36.01	0.00	77.35	217.15
Computers	26.94	11.55	0.00	38.49	17.16	3.43	0.00	20.59	17.90
Factory equipments	77.96	15.66	0.00	93.62	34.71	7.82	0.00	42.53	51.09
Total as at 31.03.2023	3164.46	429.18	861.70	2731.94	743.47	164.86	221.12	687.21	2044.73

PARTICULARS	Gross carrying value as at 1st April 2021	Additions	Disposals	Gross carrying value as at 31st March 2022	Accumulated Depreciation as at 1st April 2021	Depreciation	Accumulated Depreciation on disposals		Net Carrying Value as at 31st March 2022
Property, plant & equipment									
Land	492.27	244.06	0.00	736.33	0.00	0.00	0.00	0.00	736.33
Factory buildings	870.73	0.00	14.68	856.05	176.16	32.36	14.26	194.26	661.79
Residential flats	15.83	0.00	0.00	15.83	1.74	0.35	0.00	2.09	13.74
Plant and machineries	698.67	221.08	53.91	865.84	236.39	57.95	23.08	271.26	594.58
Moulds and dies	171.47	1.40	14.29	158.58	94.38	17.08	9.76	101.70	56.88
Furniture and fixtures	101.06	0.00	0.00	101.06	47.58	10.06	0.00	57.64	43.42
Office equipments	33.35	2.68	4.66	31.37	22.71	4.35	3.75	23.31	8.06
Vehicles	113.96	246.86	66.32	294.50	48.57	23.86	31.09	41.34	253.16
Computers	24.48	6.43	3.97	26.94	19.05	1.97	3.86	17.16	9.78
Factory equipments	77.30	6.43	5.77	77.96	30.93	7.83	4.05	34.71	43.25
Total as at 31.03.2022	2599.12	728.94	163.60	3164.46	677.51	155.81	89.85	743.47	2420.99

<sup>3</sup>A(i) Cost of factory building include ₹ 0.01 Lakhs (P.Y. ₹ 0.01 Lakhs) being cost of shares in the Kandivali Co-operative Industrial Estate Limited.

Property, plant and equipment are hypothecated /mortgaged against borrowings refer note 19 and 23.

3A(iv) Factory buildings includes part of premises at Kandivali (W) (value for the same not acertainable) given on operating lease for certain period during the year.

3A(v) The title deeds of all the immoveable properties (other than properties where the company is lessee and lease agreements are executed in favour of the lessee) disclosed in the financial statements included under Property plant & equipment are held in the name of the Company except in the case of a plot of land purchased during the financial year 2016-17 by the Company as detailed below:

Description of the property	Gross Carrying Value (₹ in lakhs)	Held in the name of	Whether promoter, director or their relative or employee	Period held - Indicate range where appropriate	Reason for not being held in the name of the Company.
A plot of land situated at S. No. 61, H. No. 1 Part at Village- Kaman, Taluka -Vasai District - Palghar (MS)	14.50	Mrs. Nayana Anant Gangda     Mrs. Vimal Jagdish Ghatal     Ms. Hemangi Jagdish Ghatal     Mr. Tejas Jagdish Ghatal	No	6 years 3 months	The plot was purchased from persons belonging to tribal communities by executing the Memorandum of Understanding which can be transferred/registered in the name of Company only after getting the permission from Collector. The Company is in process of getting the said permission from the Collector.

<sup>3</sup>A(ii) Disposal of factory building represents surrender of building structure to the lessor on termination of lease on payment of compensation.

<sup>3</sup>A(iii) Security



### NOTE 3B: RIGHT-OF-USE ASSET

(Amount in ₹ Lakhs)

							(,	unt in C Lakins,
Gross carrying value as at 1 <sup>st</sup> April 2022	Additions	Disposals	Gross carrying value as at 31 <sup>st</sup> March 2023	Accumulated Depreciation as at 1st April 2022	Depreciation			, ,
0.00	813.79	0.00	813.79	0.00	43.58	0.00	43.58	770.21
799.98	0.00	799.98	0.00	28.59	35.34	63.93	0.00	0.00
799.98	813.79	799.98	813.79	28.59	78.92	63.93	43.58	770.21
Gross	Additions	Disposals	Gross	Accumulated	Depreciation	Accumulated	Accumulated	Net Carrying
	carrying value as at 1st April 2022  0.00  799.98  799.98	carrying value as at 1st April 2022  0.00 813.79  799.98 0.00  799.98 813.79	carrying value as at 1st April 2022  0.00 813.79 0.00  799.98 0.00 799.98  799.98 813.79 799.98	carrying value as at 1st April 2022         carrying value as at 31st March 2023           0.00         813.79         0.00         813.79           799.98         0.00         799.98         0.00           799.98         813.79         799.98         813.79	carrying value as at 1st April 2022         carrying value as at 31st March 2023         Depreciation as at 1st April 2022           0.00         813.79         0.00         813.79         0.00           799.98         0.00         799.98         0.00         28.59           799.98         813.79         799.98         813.79         28.59	carrying value as at 1st April 2022         carrying value as at 31st March 2023         Depreciation as at 1st April 2022           0.00         813.79         0.00         813.79         0.00         43.58           799.98         0.00         799.98         0.00         28.59         35.34           799.98         813.79         799.98         813.79         28.59         78.92	carrying value as at 1st April 2022         Carrying value as at 31st March 2023         Depreciation as at 1st April 2022         Depreciation on disposals           0.00         813.79         0.00         813.79         0.00         43.58         0.00           799.98         0.00         799.98         0.00         28.59         35.34         63.93           799.98         813.79         799.98         813.79         28.59         78.92         63.93	Additions   Disposals   Gross   Carrying value as at 1st   April 2022   April 2023   Accumulated Depreciation as at 1st   April 2022   April 2023   Accumulated Depreciation as at 1st   April 2022   Accumulated Depreciation as at 31st   March 2023   Accumulated Depreciation as at 31st   Accumulated Depreciation as at 31st   Accumulated Depreciation as at 31st   March 2023   Accumulated Depreciation as at 31st   Accumulated D

PARTICULARS	Gross carrying value as at 1 <sup>st</sup> April 2021	Additions	Disposals	Gross carrying value as at 31 <sup>st</sup> March 2022	Accumulated Depreciation as at 1st April 2021	Depreciation	Accumulated Depreciation on disposals	Accumulated Depreciation as at 31st March 2022	, ,
Leasehold land	10.77	789.21	0.00	799.98	1.11	27.48	0.00	28.59	771.39
Total as at 31.03.2022	10.77	789.21	0.00	799.98	1.11	27.48	0.00	28.59	771.39

**<sup>3</sup>B(i)** The aggregate depreciation expense on right-of-use asset is included under depreciation and amortisation expense in the Statement of Profit and Loss.

#### NOTE 3C: CAPITAL WORK-IN-PROGRESS

(Amount in ₹ Lakhs)

PARTICULARS		Net Carrying Value as at 31st March 2022
Capital work-in-progress		
Office Building	3.04	0.00
Total as at 31.03.2023	3.04	0.00

#### **CWIP AGEING SCHEDULE**

	Amount in CWIP for a period of				
CWIP	Less than 1 year	1-2 yeasrs	2-3 years	More than 3 years	
Project in progress	3.04	0.00	0.00	0.00	3.04
Project temporarily suspended	0.00	0.00	0.00	0.00	0.00

### NOTE 3D: INTANGIBLE ASSETS

(Amount in ₹ Lakhs)

(Amount in Claure)									
PARTICULARS	Gross carrying value as at 1 <sup>st</sup> April 2022	Additions	Disposals	Gross carrying value as at 31 <sup>st</sup> March 2023	Accumulated Amortization as at 1st April 2022		Accumulated Amortization on disposals	Accumulated Amortization as at 31 <sup>st</sup> March 2023	, ,
Intangible assets									
Computer software - acquired	8.88	4.41	0.00	13.29	6.65	1.52	0.00	8.17	5.12
Total as at 31.03.2023	8.88	4.41	0.00	13.29	6.65	1.52	0.00	8.17	5.12

PARTICULARS	Gross carrying value as at 1 <sup>st</sup> April 2021	Additions	Disposals	Gross carrying value as at 31 <sup>st</sup> March 2022	Accumulated Amortization as at 1st April 2021	Amortization	Accumulated Amortization on disposals	Accumulated Amortization as at 31st March 2022	, ,
Intangible assets									
Computer software - acquired	7.26	2.18	0.56	8.88	6.20	0.69	0.24	6.65	2.23
Total as at 31.03.2022	7.26	2.18	0.56	8.88	6.20	0.69	0.24	6.65	2.23



				(Amount in ₹ Lakhs)
Particulars		As at 31.03.2023		As at 31.03.2022
	Numbers	Amount	Numbers	Amount
NOTE 4: NON-CURRENT INVESTMENTS				
Investments measured at Cost				
In equity shares of subsidiary company Unquoted, fully paid up				
Rexnord Enterprise Private Limited of ₹ 10 each	2000000	200.00	2000000	200.00
Total		200.00	200000	200.00
Aggregate amount of Unquoted Investments		200.00		200.00
Aggregate provision for diminution in the value of Investments		0.00		0.00
NOTE 5: NON-CURRENT LOANS				
Loans considered good-Unsecured				
Loan to wholly owned subsidiary company		33.00		28.00
Loan to employees		3.46		4.85
Total		36.46		32.85
NOTE 6: OTHER NON-CURRENT FINANCIAL ASSETS				
Security deposits		43.26		15.55
Lease deposits *		68.28		0.00
Interest accrued on lease deposit		1.74		0.00
Bank deposits with more than 12 months maturity **		100.00		0.00
Total		213.28		15.55
* Lease deposits include ₹ 62.20 Lakhs given to related party refer note ** Fixed deposits with banks held as margin money for overdraft against	` '			
NOTE 7: INCOME TAX ASSETS (NET)				
Taxes paid/adjustments during the year		337.19		(0.01)
Opening balance	0.00		(0.01)	
Add: Current tax payable for the year	321.97	321.97	0.00	(0.01)
Total		15.22		0.00
NOTE 8: OTHER NON-CURRENT ASSETS				
Unsecured, considered good				
Capital advances (Refer note 39(i)(d))		110.77		110.00
Prepaid expenses		2.04		3.02
Total		112.81		113.02
NOTE 9: INVENTORIES				
Raw Materials and components including packing materials*		1528.04		1308.07
Work in progress		546.89		433.18
Finished goods		143.45		59.18
Stores and spares		73.91		0.57
Total		2292.29		1801.00
Refer note 2.16 for mode of valuaion of inventories				
* Includes stock in transit		40.78		81.79



				(Amount in ₹ Lakhs)
Particulars		As at 31.03.2023		As at 31.03.2022
	Numbers	Amount	Numbers	Amount
NOTE 10: CURRENT INVESTMENTS				
Investments measured at fair value through Profit & Loss				
In equity shares (Quoted)				
Infosys Limited of face value of ₹ 5 each share	5	0.07	5	0.10
In mutual funds (Unquoted)				
SBI Liquid Fund Regular Growth of face value of ₹ 1000/- each unit	0	0.00	788.21	26.09
UTI Liquid Cash Plan-Regular Plan-Growth of face value of ₹ 1000/- each unit	0	0.00	723.84	25.09
ICICI Prudential Banking and PSU Debt Fund - Growth of face value of $\overline{}$ 10/- each unit	0	0.00	96120.57	25.10
Investments measured at Amortized cost				
Investment in debentures				
Unquoted, fully paid up				
Reliance Capital Limited (face value of ₹ 1 Lakh each debenture)	25	31.12	25	31.12
		31.19		107.50
Less: Allowance for impairment in value of investment in debentures		24.42		04.07
Reliance Capital Limited		31.12 0.07		24.87 82.63
Total		0.07		82.63
Iotal		<u> </u>		02.03
Aggregate amount of quoted investments		0.07		0.10
Market Value of quoted investments		0.07		0.10
Aggregate amount of unquoted investments		31.12		107.40
Aggregate amount of impairment in value of investments		31.12		24.87
NOTE 11: TRADE RECEIVABLES				
Trade receivable considered good - Unsecured		594.75		278.94
Total		594.75		278.94

Trade receivables ageing schedules for the year ended 31st March, 2023 and 31st March 2022

(Amount in ₹ Lakhs)

Particulars	Not due	Outstar	Outstanding for following periods from due date of payment				
		Less than 6 months	6 months - 1 year	1-2 years	2-3 years	More than 3 years	
i) Undisputed Trade receivable - considered good	388.29	206.46	0.00	0.00	0.00	0.00	594.75
	236.80	42.14	0.00	0.00	0.00	0.00	278.94
ii) Disputed Trade receivable - considered good	0.00	0.00	0.00	0.00	0.00	0.00	0.00
	0.00	0.00	0.00	0.00	0.00	0.00	0.00
Total	388.29	206.46	0.00	0.00	0.00	0.00	594.75
	236.80	42.14	0.00	0.00	0.00	0.00	278.94

Figures in italic represent the figures for previous year

Particulars NOTE 12: CASH AND CASH EQUIVALENTS	As at 31.03.2023	(Amount in ₹ Lakhs) As at 31.03.2022
Balances with banks		
In cash credit account	163.96	139.81
In current accounts	3.62	3.39
Cash on hand	0.56	2.20
Total	168.14	145.40



			(	(Amount in ₹ Lakhs
Particulars		As at 31.03.2023		As at 31.03.2022
		Amount		Amount
NOTE 13: BANK BALANCES OTHER THAN CASH AND CASH EQUI	VALENTS			
Other bank balances:				
In fixed deposit account with maturity less than 12 months		75.00		1185.00
Fixed deposits with banks held as margin money for letter of credit issued and overdraft against fixed deposits				
With maturity period less than 12 months*		1225.00		215.00
With maturity period more than 12 months	100.00		0.00	
Less : Amount disclosed under other non current assets	100.00	0.00	0.00	0.00
Total		1300.00		1400.00
*Details of lien on fixed deposit as under:				
Lien for margin money for letter of credit issued		161.16		138.26
Lien for overdraft against fixed deposits		35.42		0.00
NOTE 14: CURRENT LOANS				
Loans considered good -Unsecured				
Loan to employees		2.32		3.31
Total		2.32		3.31
NOTE 15: OTHER CURRENT FINANCIAL ASSETS				
Security deposits		0.15		0.00
Interest accrued on deposits		11.87		9.53
Other financial assets		0.24		0.24
Total		12.26		9.77
NOTE 16: OTHER CURRENT ASSETS				
Unsecured, considered good				
Advances to suppliers		99.90		61.31
GST input credit receivable		15.98		26.07
Duty drawback receivable  Export benefits in Duty Credit Scrips receivable		0.06 0.95		2.24 3.02
Prepaid expenses		49.58		38.18
Other receivables		0.00		1.54
Total		166.47		132.36
	Numbers	Amount	Numbers	Amount
NOTE 17: EQUITY SHARE CAPITAL				
Authorised				
Equity shares of ₹ 10/- each	15000000	1500.00	15000000	1500.00
Total		1500.00		1500.00
Issued, subscribed and paid-up				<u> </u>
Equity shares of ₹ 10/- each fully paid up	11160000	1116.00	11160000	1116.00
Less: calls in arrears by others		0.09		0.09
Total		1115.91		1115.91
. Reconciliation of number of equity shares outstanding at the begi	nning and at the end	of the year :		
Particulars	Numbers	Amount	Numbers	Amount
At the beginning of the year	11160000	1116.00	11160000	1116.00

Particulars	Numbers	Amount	Numbers	Amount
At the beginning of the year	11160000	1116.00	11160000	1116.00
At the end of the year	11160000	1116.00	11160000	1116.00

The company has issued only one class of equity shares having a par value of ₹ 10/- per share. Each shareholder is entitled to one vote per share. The dividend proposed by the board of directors is subject to the approval of shareholders, except in case of interim dividend. In the event of liquidation, the equity shareholders are eligible to receive the remaining assets of the company, after distribution of preferential amounts, in proportion of their shareholding.

## Shareholders holding more than 5% of share capital at the end of the year :

Naı	ne of shareholders	Numbers	% of Holding	Numbers	% of Holding
1	Shri Kishore Chand Talwar	5325446	47.72	5325446	47.72
2	Smt. Sharda Talwar	1926400	17.26	1926400	17.26
3	Smt. Sangeetha S	585000	5.24	585000	5.24



#### d. Shareholding of promoters

Share held by promoters as at 31st March 2023

Sr. No	Promoters name	No. of Shares	% of total shares	% Change during the year
1	Shri Kishore Chand Talwar	5325446	47.72	0.00
2	Smt. Sharda Talwar	1926400	17.26	0.00
3	Smt. Nainy Kunal Tanna	362200	3.25	0.00
4	Shri Kundan Talwar	180000	1.61	0.00

(Amount in ₹ Lakhs)

Particulars		As at 31.03.2023		As at 31.03.2022
NOTE 18: OTHER EQUITY				
Securities Premium Reserve				
Balance at the beginning and at the end of the year		292.28		292.28
Retained Earnings				
Balance at the beginning of the year	3738.40		2816.49	
Add : Profit (loss) after tax for the year	642.00		921.91	
Balance at the end of the year		4380.40		3738.40
Other Comprehensive income				
Balance at the beginning of the year	2.54		4.18	
Add: Movement in OCI (Net) during the year	(0.81)		(1.64)	
Balance at the end of the year		1.73		2.54
Total		4674.41		4033.22
NOTE 19: NON-CURRENT BORROWINGS				
Secured loans:				
Term loans				
From bank		36.71		50.15
Total		36.71		50.15

#### a) Secured Loans:

#### (I) Terms of repayment of vehicle loan from HDFC Bank Ltd.

Vehicle Loan from HDFC Bank was sanctioned on 25th August 2021 at an interest rate of 7.10% p.a. repayable in 60 monthly installments of ₹ 1.38 lakhs commencing from 5th September 2021. As on reporting date, It carries an interest rate of 7.10% p.a, and repayable in 41 monthly installement of ₹ 1.38 lakhs each from the reporting date.

### (II) Nature of security:

Vehicle loan from HDFC Bank is secured by hypothecation of specific vehicle acquired from the loan.

- b) The Company has not defaulted in repayment of loans and other borrowings and payment of interest thereon.
- c) The Company has utilized the borrowings from banks for the specific purpose for which it was taken.

### NOTE 20: NON-CURRENT LEASE LIABILITIES

Lease liability	600.68	764.32
Total	600.68	764.32
NOTE 21: NON-CURRENT PROVISIONS		
Provision for employees benefits (Refer note 41)	25.91	21.18
Total	25.91	21.18



#### **NOTE 22: INCOME TAX**

A) The reconciliation of estimated income tax expense at Indian statutory income tax rate to income tax expense reported in statement of profit and loss is as follows:

(Amount in ₹ Lakhs)

Particulars	For the year ended		
Particulars	31.03.2023	31.03.2022	
Profit before Tax	865.05	1,233.30	
Enacted tax rate	25.168%	25.168%	
Expected income tax expense at statutory income tax rate	217.72	310.40	
Tax on Income exempt from tax/Items not tax deductible (net)	5.58	4.03	
Adjustment for deferred tax of prior periods	0.00	(3.55)	
Tax in respect of earlier years	(0.25)	0.51	
Tax expense as reported	223.05	311.39	

#### B) Deferred tax liabilities (net)

Particulars	As at 31.03.2023	As at 31.03.2022
Deferred tax liabilities	52.53	151.04
Deferred tax assets	13.13	12.69
Total	39.40	138.35

#### The movement in deferred tax assets and liabilities during the year ended March 31, 2023 and March 31, 2022:

Particulars	As at 31.03.2021 Deferred Tax Liabilities/(Asset)	Charge/(Credit) in statement of Profit and Loss	As at 31.03.2022 Deferred Tax Liabilities/(Asset)	Charge/(Credit) in statement of Profit and Loss	As at 31.03.2023 Deferred Tax Liabilities/(Asset)
Depreciation	116.19	34.78	150.97	(98.44)	52.53
Income Taxable in the year of realisation	0.00	0.07	0.07	(0.07)	0.00
Expenses allowed in the year of payment	(7.05)	(5.64)	(12.69)	(0.44)	(13.13)

Note: Deferred tax assets have not been recognised in respect of the provision for dimunition in the value of investment, in absence of convincing evidence that future taxable profit (capital gain) will be available against which the Company can use these assets.

(Amount in ₹ Lakhs) **Particulars** As at 31.03.2023 As at 31.03.2022 **NOTE 23: CURRENT BORROWINGS** Secured loans: Working capital loans 0.00 From a bank 0.00 Current maturities of long term borrowings (Refer note 19) 13.45 12.53 Overdraft aginst fixed deposits From a bank 35.42 0.00 **Unsecured loans:** Suppliers credit in foreign currency 423.18 412.08 0.00 156.06 Current maturities of long term borrowings (Refer note 19) Loan from a director \* 25.00 0.00 Total 497.05 580.67

#### a) Secured Loans:

\* Interest free

#### I Nature of security:

- (i) Working capital loans including the non fund based facilities from HDFC Bank Limited are :
  - (a) primarily secured by hypothecation of stocks and book debts of the company;
  - (b) further collaterally secured by way of equitable mortgage of land and building at Plot No. 92-D Government Industrial Estate, Charkop, Kandivali (W), Mumbai 400067;
  - (c) also personally guaranteed by Chairman & Managing Director, Wholetime Director and one relative of the Chairman & Managing Director of the Company i.e Smt. Sharda Talwar.
- (ii) Overdraft against the fixed deposits are secured by lien on the fixed deposits.
- The Compnay has borrowed money from bank on the basis of security of current assets and the quarterly statements of current aseets filed by the Company with the Bank are materially in agreement with the books of accounts.
- b) The Company has not defaulted in repayment of loans and other borrowings and payment of interest thereon.
- c) The Company has utilized the borrowings from banks for the specific purpose for which it was taken.



		(Amount in ₹ Lakhs)
Particulars	As at 31.03.2023	As at 31.03.2022
NOTE 24: CURRENT LEASE LIABILITIES		
Current maturities of leased liabilities	138.1 <u>1</u>	19.14
Total	138.11	19.14
NOTE 25: TRADE PAYABLES		
Total outstanding dues of micro enterprises and small enterprises (Refer note 47)	0.48	0.00
Total outstanding dues of creditors other than micro enterprises and small enterprises*	470.26	454.95
Total	470.74	454.95
* Other trade payables include acceptances	0.00	0.00

Trade payables ageing schedule for the year ended 31st March, 2023 and 31st March 2022

(Amount in ₹ Lakhs)

Particulars	Not due	Outstanding for following periods from due date of payment				ayment
		Less than 1 year	1-2 years	2-3 years	More than 3 years	Total
i) Undisputed Trade Payables -MSME	0.48	0.00	0.00	0.00	0.00	0.48
	0.00	0.00	0.00	0.00	0.00	0.00
ii) Undisputed Trade Payables - Others	326.02	144.15	0.00	0.09	0.00	470.26
	365.09	89.77	0.09	0.00	0.00	454.95
Total	326.50	144.15	0.09	0.09	0.00	470.74
	365.09	89.77	0.09	0.00	0.00	454.95

Figures in italics represents the figures for previous year

		(Amount in ₹ Lakhs)
Particulars	As at 31.03.2023	As at 31.03.2022
NOTE 26: OTHER CURRENT FINANCIAL LIABILITIES		
Interest accrued but not due	5.47	1.83
Security deposits	0.00	7.00
Creditors for capital expenditure*	3.56	2.92
Accrued expenses	101.43	62.29
Total	110.46	74.04
*Includes micro and small enterprises (Refer note 47)	0.00	0.00
NOTE 27: OTHER CURRENT LIABILITIES		
Advances from customers	185.09	116.26
Statutory dues	31.52	25.32
Total	216.61	141.58
NOTE 28: CURRENT PROVISIONS		
Provision for employees benefits (Refer note 41)	11.18	10.53
Total	<u>11.18</u>	10.53
NOTE 29: CURRENT INCOME-TAX LIABILITIES (NET)		
Provision for current tax (Net of advance tax ₹ Nil P.Y. ₹ 275.72 lakhs)	0.00	5.40
Total	0.00	5.40



(Amount in ₹ Lakhs)

Particulars	For the year ended 31.03.2023	For the year ended 31.03.2022
NOTE 30: REVENUE FROM OPERATIONS		
Sale of products	8824.64	7100.38
Other operating revenue		
Scrap sales	7.55	0.00
Export incentives	14.62	6.78
	22.17	6.78
Total	<u>8846.81</u>	<u>7107.16</u>
Sale of products (Categories wise)		
Instrument cooling fans	5488.63	4473.25
Shaded pole motors	3007.54	2362.25
Components	328.47	264.88
Sale of Products (Geography wise)		
Domestic	7307.16	5583.60
Export	1517.48	1516.78
Revenue based on timing of recognition		
Revenue recognition at a point in time	8824.64	7100.38
Revenue recognition over period of time	0.00	0.00
Reconciliation of revenue recognised with contract price		
Contract price	8849.98	7105.58
Less: Discount	0.00	0.00
Less: Sales return	25.34	5.20
Revenue from operations	8824.64	7100.38
NOTE 31: OTHER INCOME		
Interest Income :	72.56	54.54
On fixed deposits with banks On security deposits	1.25	0.55
On staff loans	1.26	0.84
On subsidiary loans	2.14	2.17
On delay payment by customers	0.00	0.09
On unwinding of discount on lease deposit	<u>1.74</u> 78.95	0.00 58.19
Profit on sale of investments	0.38	1.28
Loss/(Gain) on investments carried at fair value through Profit & Loss	0.00	0.32
Gain/(Loss) on investments carried at amortised cost	0.00	3.58
Rental Income (Refer note 46) Insurance claim received	10.80 0.00	19.67 1.56
Allowances for impairment in value of investment in debentures no longer required	0.00	9.78
Dividend received	0.00	0.00
Net gain on exchange rate fluctuations	0.00	15.03
Sundry balances written off / back (net)	3.02	0.00
Gain on termination of lease  Total	33.21 126.36	
NOTE 32: COST OF MATERIALS CONSUMED*		
(Raw materials and components including packing materials)		
Opening stock	1308.07	1091.14
Add : Cost of purchases	5681.08	4187.68
Less: Closing stock	1528.04	1308.07
Total	<u>5461.11</u>	<u>3970.75</u>
*Cost of materials consumed		
Aluminium ingots	962.42	711.34
Aluminium sheets	114.04 103.92	49.55 75.31
Ball bearings Brass Insert	236.70	234.02
Copper wires	1040.95	666.35
Plastic powders	364.41	389.65
Rotor lamination	376.83	179.51
Stator lamination	926.76	489.64
Others	1335.08	1175.38



			(Amo	unt in ₹ Lakhs)
Particulars	For the year end	ed 31.03.2023	For the year end	led 31.03.2022
NOTE 33: CHANGES IN INVENTORIES OF FINISHED GOODS AND WORK IN PROGRESS				
Opening stocks:				
Finished goods	59.18		144.77	
Work in progress	433.18		441.91	
		492.36		586.68
Less:Closing stocks:			50.40	
Finished goods	143.45		59.18	
Work in progress	546.89	COO 24	433.18	400.00
Total		690.34		492.36
Total		<u>(197.98)</u>		94.32
NOTE 34: EMPLOYEE BENEFITS EXPENSE				
Salaries and wages		539.27		466.32
Contribution to provident and other funds		15.29		13.13
Staff welfare expenses		65.59		48.28
Total		620.15		527.73
NOTE 35: FINANCE COSTS				
Interest expense on:				
Borrowings		27.93		7.43
Lease liability		67.43		33.41
Others		4.21		5.18
Other Borrowing Costs		28.05		21.77
Net loss(gain) on foreign currency transactions		33.32		20.88
Total		160.94		88.67
NOTE 36: OTHER EXPENSES				
Manufacturing expenses				
Consumption of stores and spares		22.65		31.52
Processing and labour charges		824.19		730.28
Power and fuel		224.43		163.87
Repairs to :				
factory buildings	19.73		6.86	
machineries	35.81		22.05	
mould & dies	23.16		13.19	
others	72.36	151.06	19.55	61.65
Inward transportation and freight		5.24		3.13
Administrative and other expenses				
Auditors' remuneration (Refer note 40)		10.35		9.94
Communication expenses		12.40		8.60
Directors' sitting fees		1.80		2.00
Electricity expenses		5.14		4.52
Insurance		11.42		9.75
Loss on sale of property plant and equipments		1.00		26.71
Loss/(Gain) on investments carried at fair value through Profit & Loss		0.02		0.00
Professional charges		38.12		20.19
Repairs and maintenance		21.19		14.82
Rates and taxes		7.75		10.90
Travelling and conveyance		73.54		51.66
Contribution for CSR Expenditure		15.00		11.00
Net loss(gain) on foreign currency transactions		15.55		0.00
Miscellaneous expenses		88.33		73.32
Selling and distribution expenses		00.44		40.44
Advertisement and business promotion		26.44		13.44
Outward transportation and freight		24.58		8.70
Total		1580.20		1256.00



(Amount in ₹ Lakhs)

Particu	ulars		For the year end	ed 31.03.2023	For the year e	ended 31.03.2022
NOTE	37: EXC	CEPTIONAL ITEMS				
		pensation received for structure/factory building at leas Refer note 49 (a) )	ed land on termination of lease	232.15		0.00
Allowar	nce for ir	mpairment in value of investment in debentures (Refer note	10 and 49(b))	6.25		0.00
Profit o	n sale o	of industrial premises (Refer note 49(c))		0.00		(138.18)
Total				238.40		(138.18)
				2022-2023		2021-2022
NOTE	38: EAF	RNING PER EQUITY SHARE				
Net pro	ofit / (loss	s) after tax	₹ in Lakhs	642.00		921.91
Weighte	ed avera	age number of shares	Numbers in Lakhs	111.60		111.60
Basic e	earnings	per share	₹	5.75		8.26
	•	is per share	₹	5.75		8.26
					(.	Amount in ₹ Lakhs)
Particu	ulars			А	s at 31.03.2023	As at 31.03.2022
NOTE	39: COI	NTINGENT LIABILITIES AND COMMITMENTS (TO THE	EXTENT NOT PROVIDED FOR)			
(i) C	Continger	nt liabilities:				
(a	a) Lett	ter of credit issued by the bankers of the company			123.64	343.90
(b	b) Bon	nds/Undertakings given under duty exemption under advance lic	ence scheme pending fulfilment of export	obligation.	1470.00	920.00
(c	c) Bon	nds/Undertakings given under duty exemption under EPCG licer	nce scheme pending fulfilment of export ob	ligation.	21.00	32.00
(d	for the (East constitution of the Constitution of the Constitution of the Reg	e capital advances include ₹ 110.00 lakhs paid as earnest right the sale of Land & Building situated at Plot No A-7, Arol Indust) Mumbai 400093 ("Premises") where the Company declare sideration of ₹ 1100/- lakhs for the said premises. The e-auctiouidator of Shrenuj & Co. Ltd. Certain dispute arose on accour he premises which has been now been decided in favour of mpany was also the Respondent No. 2. The Company is in pe approached the Hon'ble NCLT to direct the Liquidator to homent of balance consideration of ₹ 990.00 lakhs without charg date of handing over the possession. Schedule 1 of Insolvency gulations 2016 mandates payment of the interest at the rate of the before Hon'ble NCLT, Mumbai. The matter yet to be heard and	estrial Area, Vill- Mulgaon, MIDC Road Noted successful bidder for the said E-Auction was carried out by Mr. Brijendra Kumar at of alleged tenancy rights claimed by the the Liquidator by the Hon'ble NCLAT, ir rocess of taking the possession of the proand over the vacant and peaceful posseing the interest for the period from 13th A and Bankruptcy Board of India (Liquidation 12% for 90 days, which Company has content of the said Parket Possession of the period from 13th A and Bankruptcy Board of India (Liquidation 12% for 90 days, which Company has content processed in the said Possession of the said Possession of the period from 13th A and Bankruptcy Board of India (Liquidation 12% for 90 days, which Company has content processed in the said Possession of the said Possession of the period Possession of the peri	o.5, Andheri on at a full Mishra, the e Occupant hinch the emises and ssion upon pril 2022 till on Process)		
(ii) C	Continger	nt commitments				
(a	a) Esti	imated amount of contracts remaining to be executed on capital	account and not provided for (net of adva	nces).	990.00	990.00
						Amount in ₹ Lakhs)
NOTE	40: PAY	/MENT TO AUDITORS*			2022-23	2021-22
Statuto	ry audit	fees			5.00	3.50
Tax aud	dit fees				4.00	3.50
Certifica	ation wo	ork			1.13	2.63
Out of p	pocket e	expenses			0.22	0.31
Total					10.35	9.94

# \*excluding GST wherever input tax credit taken NOTE 41: EMPLOYEE BENEFITS EXPENSE

The disclosures required under Indian Accounting Standard 19 "Employee Benefits" are given below:

### (a) Defined contribution plan

The Company makes contributions, determined as a specified percentage of employee salaries, in respect of qualifying employees towards Provident Fund, which is a defined contribution plan. The Company has no obligations other than to make the specified contributions. The contributions are charged to the Statement of Profit and Loss as they accrue.

(Amount in ₹ Lakhs)

2021-22
Contribution to defined contribution plan recognised, charged off for the year, are as under:
Employer's contribution to provident fund
12.18
9.93

### (b) Defined benefit plan:

#### Gratuity:

The Company provides for gratuity for employees as per the Payment of Gratuity Act, 1972. Employees who are in continuous service for a period of 5 years are eligible to gratuity at the rate of fifteen days wages for every completed year of service or part thereof in excess of six months, based on the rate of wages last drawn by the employee.



The employee's gratuity scheme is non -fund based. The present value of obligation is determined based on actuarial valuation using the Projected Unit Credit Method, which recognizes each period of service as giving rise to additional unit of employee benefit entitlement and measures each unit separately to build up the final obligation.

Based on the actuarial valuation obtained in this respect, the following table sets out the details of the employee benefit obligation as at balance sheet date.

			(Amount in ₹ Lakhs)
		2022-23	2021-22
I)	Reconciliation of defined benefit obligation		
	Present value of defined benefit obligation at start of year	31.71	25.72
	Recognised in Statement of Profit and Loss		
	Current service cost	3.49	2.93
	Interest cost	2.21	1.69
	Benefits paid	1.40	0.82
	Recognised in Other Comprehensive Income -Actuarial (gains)/losses on obligations		
	Remeasurements - due to demographic assumptions	0.00	0.00
	Remeasurements - due to financial assumptions	2.28	(0.95)
	Remeasurements - due to experience adjustments	(1.20)	3.14
	Past service cost	0.00	0.00
	Present value of defined benefit obligation at end of the year*	37.09	31.71
II)	Net liability / (asset) recognised in the balance sheet		
•	Present value of defined benefit obligation	37.09	31.71
	Fair value of plan assets	0.00	0.00
	Net liability / (asset)	37.09	31.71
	Effect of asset ceiling / onerous liabilities	0.00	0.00
	Liability / (asset) recognised in the balance sheet	37.09	31.71
	Of which short term defined benefit obligation at end of the year	11.18	10.53
	Expenses recognized during the year		
	Current service cost	3.49	2.93
	Interest cost	2.21	1.69
	Defined benefit cost included in Statement of profit and loss	5.70	4.62
	Remeasurements of the net defined benefit plans-Actuarial (gains)/losses on obligations	1.08	2.19
	Defined benefit cost included in Other Comprehensive Income	1.08	2.19
	Total defined benefit recognized in Statement of profit & loss and Other Comprehensive Income	6.79	6.81
,	Actuarial assumptions	E 000/	4.00%
	Salary growth rate Discount rate	5.00% 7.35%	4.00% 7.13%
	Nithdrawal rate	1% to 3%	1% to 3%
	Mortality Rate (as % of IALM 2012-14 Ult. Mortality Table)	1/0 10 3 %	100%
	Normal retairement age	58 years	58 years
	Adjusted average future service	15 Years	13 years
	Bifurcation of present value of defined benefit obligations		•
-	Current liabilities	11.18	10.53
	Non current liabilities	25.91	21.18
	Total	37.09	31.71

#### VI) Sensitivity Analysiss

Discount Rate, Salary Escalation Rate and Withdrawal Rate are significant actuarial assumptions. The change in the Present Value of Defined Benefit Obligation for a change of 100 Basis Points from the assumed assumption is given below:

(Amount in ₹ Lakhs)

Assumption	Change in assumption	Denfined benfit obligations as on 31.03.2023	% Change	Denfined benfit obligations as on 31.03.2022	% Change
Salary rate	Increase by 1%	40.23	8.5%	34.32	8.3%
	Decrease by 1%	34.31	-7.5%	29.44	-7.1%
Withdrawal rate	Increase by 1%	37.61	1.4%	32.31	1.9%
	Decrease by 1%	36.50	-1.6%	31.01	-2.2%
Discount rate	Increase by 1%	34.62	-6.7%	29.73	-6.2%
	Decrease by 1%	40.01	7.9%	34.03	7.3%



VII) The Company's philosophy is to not to externally fund these liabilities but instead create an accounting provisions in its books of accounts and pay the gratuity to its employees directly from its own resources as and when the employee leaves the Company. The expected contribution payable to the plan next year is therefore NiI. If the Company opts for externally fund these liabilities in the next year, the best estimate contribution for the Company during the next year would be ₹ 18.55 Lakhs. (Previous year ₹ 15.85 Lakhs).

#### VIII) The expected maturity profile of defined benefit obligations is as follows:

(Amount in ₹ Lakhs)

Particulars	Up to 1 year	Between 1-2 years	Between 2-5 years	Between 5-10 years
31.03.2023	11.18	2.15	3.97	12.63
31.03.2022	10.53	1.85	4.61	10.66

The weighted average duration of the above defined benefit obligation is 14.22 years( 31.03.2022 - 13.55 years)

IX) Discontinuance Liability: Amount payable upon discontinuance of all employment is ₹ 42.99 Lakhs (31.03.2021 - ₹ 39.25 Lakhs)

#### **NOTE 42: CAPITAL MANAGEMENT**

The Company's policy is to maintain a strong capital base so as to maintain creditors and market confidence and to sustain future development of the business. Management monitors the return on capital as well as the level of dividends to ordinary shareholders. The board of directors seeks to maintain a balance between the higher returns that might be possible with higher levels of borrowings and the advantages and security afforded by a sound capital position.

The Company monitors capital using a ratio of 'net debt' to 'equity'. For this purpose, net debt is defined as total borrowings less cash & cash equivalents, bank deposit (including earmarked balances) and current investments.

The table below summarises the capital, net debt and net debt to equity ratio of the Company.

	(Am	ount in ₹ Lakhs)
	2022-23	2021-22
Equity share capital	1115.91	1115.91
Other equity	4674.41	4033.22
Total Equity (A)	5790.32	5149.13
Non-current borrowings	36.71	50.15
Current borrowings	497.05	580.67
Lease liabilities (Non-current and current)	738.79	783.46
Gross Debt (B)	1272.55	1414.28
Gross Debt as above	1272.55	1414.28
Less: Current investments	0.07	82.63
Less: Cash and cash equivalents	168.14	145.40
Less: Bank deposits (including earmarked balances)	1400.00	1400.00
Net Debt (C)	(295.66)	(213.75)
Net debt to equity	(0.05)	(0.04)

#### NOTE 43: FINANCIAL INSTRUMENTS AND RISK REVIEW

#### A) Financial Instruments

#### Fair value measurement hierarchy

The fair value of financial instruments as below have been classified into three categories depending on the inputs used in the valuation technique. The hierarchy gives the highest priority to quoted prices in active markets for identical assets or liabilities (Level 1 measurements) and lowest priority to unobservable inputs (Level 3 measurements).

The categories used are as follows

**Level 1:** Quoted prices (unadjusted) in active markets: This level of hierarchy includes financial assets or liabilities that are measured by reference to quoted prices (unadjusted) in active markets for identical assets or liabilities. This category consists of mutual fund and equity investments.

Level 2: Valuation techniques with observable inputs: This level of hierarchy includes financial assets and liabilities, measured using inputs other than quoted prices included within Level 1 that are observable for the asset or liability, either directly (i.e., as prices) or indirectly (i.e., derived from prices). This category includes the derivatives financial assets designated as hedges.

Level 3: Valuation techniques with significant unobservable inputs: This level of hierarchy includes financial assets and liabilities measured using inputs that are not based on observable market data (unobservable inputs). Fair values are determined in whole or in part, using a valuation model based on assumptions that are neither supported by prices from observable current market transactions in the same instrument nor are they based on available market data.



The following tables presents the carrying value and Fair value measurement hierarchy of each category of financial assets and liabilities

(Amount in ₹ Lakhs)

	31.03.2023			31.03.2022			
	Carrying Amount	Fair Value - Level 1	Fair Value - Level 2	Carrying Amount	Fair Value - Level 1	Fair Value - Level 2	
Financial Assets							
Financial assets measured at fair value through profit and loss							
Investments*	0.07	0.07	0.00	76.38	76.38	0.00	
Financial assets measured at amortised cost							
Investments*	0.00	0.00	0.00	6.25	0.00	0.00	
Trade receivables	594.75	0.00	0.00	278.94	0.00	0.00	
Cash and cash equivalents	168.14	0.00	0.00	145.40	0.00	0.00	
Bank balances other than cash and cash equivalents	1400.00	0.00	0.00	1400.00	0.00	0.00	
Loans	38.78	0.00	0.00	36.16	0.00	0.00	
Other financial assets	125.54	0.00	0.00	25.32	0.00	0.00	
	2327.28	0.07	0.00	1968.45	76.38	0.00	
Financial Liabilities							
Financial liabilities measured at amortised cost							
Borrowings	533.76	0.00	0.00	630.82	0.00	0.00	
Lease liabilities	738.79	0.00	0.00	783.46	0.00	0.00	
Trade payables	470.74	0.00	0.00	454.95	0.00	0.00	
Other financial liabilities	110.46	0.00	0.00	74.04	0.00	0.00	
	1853.75	0.00	0.00	1943.27	0.00	0.00	
* Evolution financial accord measured at Cost							

<sup>\*</sup> Excludes financial assets measured at Cost

There have been no financial assets and financial liabilities which has been fair valued under level 3 category therefore no details for the same given in the table above.

#### Valuation

The fair values of the financial assets and liabilities are defined as the price that would be received to sell an asset or paid to transfer a liability in an orderly transaction between market participants at the measurement date. Methods and assumptions used to estimate the fair values are consistent.

#### Financial assets and liabilities measured at fair value as at Balance Sheet date:

- (i) Current financial assets and liabilities are stated at carrying value which is approximately equal to their fair value.
- (ii) The fair values of investments in mutual fund units is based on the net asset value ('NAV') as stated by the issuers of these mutual fund units in the published statements as at Balance Sheet date.
- (iii) Management uses its best judgement in estimating the fair value of its financial instruments. However, there are inherent limitations in any estimation technique. Therefore, for substantially all financial instruments, the fair value estimates presented above are not necessarily indicative of the amounts that the Company could have realised or paid in sale transactions as of respective dates. As such, fair value of financial instruments subsequent to the reporting dates may be different from the amounts reported at each reporting date.

#### B) Financial Risk Management Framework

The Company's business activities are exposed to a variety of financial risks, namely credit risk, liquidity risk and market risk (currency risk and interest rate risk). The Company's management and the Board of Directors has the overall responsibility for establishing and governing the Company's risk management framework. The Board of Directors which is responsible for developing and monitoring the Company's risk management policies. The Company's risk management policies are established to identify and analyse the risks faced by the Company, to set and monitor appropriate risk limits and controls, periodically review the changes in market conditions and reflect the changes in the policy accordingly. The key risks and mitigating actions are also placed before the Audit Committee and Board of Directors of the Company.

#### i) Credit Risk

Credit risk is the risk of financial loss to the Company if a customer or counter-party fails to meet its contractual obligations. Financial instruments that are subject to credit risk principally consist of trade receivables, investments, loans, cash and cash equivalents, other balances with banks and other financial assets. None of the financial instruments of the Company result in material credit risk.

Credit risk with respect to trade receivables are limited as the Company has a policy of dealing only with credit worthy customers. All trade receivables are reviewed and assessed for default on a quarterly basis. Our historical experience of collecting receivables is that credit risk is very low. Hence, trade receivables are considered to be a single class of financial assets.

Credit risk on cash and cash equivalents, other bank balances with bank is limited as the Company generally invest in deposits with banks. Investments primarily include investment in liquid mutual fund units. The Company reviews credit worthiness of the counter parties to whom security depoits and loans given. The managements belives that there is no credit risk lies with the security deposits given and loans to employees.

The Company's maximum exposure to credit risk as at 31st March, 2023 and 31st March, 2022 is the carrying value of each class of financial assets.

#### ii) Liquidity risk

Liquidity risk refers to the risk that the Company cannot meet its financial obligations. The objective of liquidity risk management is to maintain sufficient liquidity and ensure that funds are available for use as per requirements. The Company's approach in managing liquidity is to ensure that it will have sufficient funds to meet its liabilities when due without incurring unacceptable losses. In doing this, management considers both normal and stressed conditions. The Company maintained a cautious liquidity strategy, with a positive cash balance throughout the year ended 31st March, 2023 and 31st March, 2022. Cash flow from operating activities provides the funds to service the financial liabilities on a day-to-day basis. The Company has obtained fund and non-fund based working capital lines from banks. The Company invests its surplus funds in bank fixed deposit and in mutual funds, which carry no or low market risk

The following table shows a maturity analysis of the anticipated cash flows including interest obligations for the Company's financial liabilities. Cash flows in foreign currencies are translated using the period end spot rates.



(Amount in ₹ Lakhs)

	31.03.2	2023			31.03.	2022	
Carring Value	0-1 years	1-3 years	above 3 years	Carring Value	0-1 years	1-3 years	above 3 years
533.76	497.05	29.92	6.79	630.82	580.67	27.88	22.27
738.79	138.11	310.50	290.18	783.46	19.14	43.42	720.90
470.74	470.74	0.00	0.00	454.95	454.95	0.00	0.00
110.46	110.46	0.00	0.00	74.04	74.04	0.00	0.00
1853.75	1216.36	340.42	296.97	1943.27	1128.80	71.30	743.17
	533.76 738.79 470.74 110.46	Carring Value 0-1 years 533.76 497.05 738.79 138.11 470.74 470.74 110.46 110.46	533.76         497.05         29.92           738.79         138.11         310.50           470.74         470.74         0.00           110.46         110.46         0.00	Carring Value         0-1 years         1-3 years above 3 years           533.76         497.05         29.92         6.79           738.79         138.11         310.50         290.18           470.74         470.74         0.00         0.00           110.46         110.46         0.00         0.00	Carring Value         0-1 years         1-3 years above 3 years         Carring Value           533.76         497.05         29.92         6.79         630.82           738.79         138.11         310.50         290.18         783.46           470.74         470.74         0.00         0.00         454.95           110.46         110.46         0.00         0.00         74.04	Carring Value         0-1 years         1-3 years above 3 years         Carring Value         0-1 years           533.76         497.05         29.92         6.79         630.82         580.67           738.79         138.11         310.50         290.18         783.46         19.14           470.74         470.74         0.00         0.00         454.95         454.95           110.46         110.46         0.00         0.00         74.04         74.04	Carring Value         0-1 years         1-3 years above 3 years         Carring Value         0-1 years         1-3 years           533.76         497.05         29.92         6.79         630.82         580.67         27.88           738.79         138.11         310.50         290.18         783.46         19.14         43.42           470.74         470.74         0.00         0.00         454.95         454.95         0.00           110.46         110.46         0.00         0.00         74.04         74.04         0.00

#### iii) Market Risk

Market risk is the risk that the changes in market prices such as foreign exchange rates, interest rates and equity prices will affect the Company's income or the value of its holdings of financial instruments. Market risk is attributable to all market risk sensitive financial instruments including foreign currency receivables and payables and long-term debt. The objective of market risk management is to manage and control market risk exposures within acceptable parameters, while optimising the return.

#### a) Currency Risk

The Company is subject to the risk that changes in foreign currency values impacting the Company's exports revenue and imports of raw material and property, plant and equipment. The risk also includes highly probable foreign currency cash flows. The objective of the cash flow hedges is to minimise the volatility of the ₹ cash flows of highly probable forecast transaction. It hedges its foreign exchange risk using foreign exchange forward contracts and currency options wherever considered. As at 31st March, 2023 and 31st March, 2022, the net unhedged exposure to the Company on holding assets (trade receivables, advance to suppliers and capital advances) and liabilities (trade payables, advance from customers, borrowing and accured interest) other than in their functional currency is as under.

The Company is exposed to foreign exchange risk arising from US Dollar.

(Amount in Lakhs)

	As at 31.03.2023		As at 31.03.2	022
	USD	₹	USD	₹
Receivables	2.07	170.63	0.73	55.55
Less: Hedged through derivatives-currency options	0.00	0.00	0.00	0.00
Net unhedged exposure to foreign currency (assets)	2.07	170.63	0.73	55.55
Payables	7.55	620.78	8.95	686.14
Net unhedged exposure to foreign currency (liabilities)	7.55	620.78	8.95	686.14
Net unhedged exposure to foreign currency	(5.48)	(450.15)	(8.22)	(630.59)

Sensitivity analysis of 1% change in exchange rate at the end of reporting period net unhedged exposure

(Amount in ₹ Lakhs)

 31.03.2023
 31.03.2022

 1% Depreciation in INR
 (4.50)
 (6.31)

 1% Appreciation in INR
 4.50
 6.31

 Impact on Statement of profit and loss
 4.50
 6.31

#### b) Interest Rate Risk

Interest rate risk is measured by using the cash flow sensitivity for changes in variable interest rates. Any movement in the reference rates could have an impact on the Company's cash flows as well as costs. The Company is subject to variable interest rates on some of its interest bearing liabilities. The Company's interest rate exposure is mainly related to borrowing obligations.

The interest rate profile of the Company's interest-bearing financial liabilities is as follows.

	(A	Amount in ₹ Lakhs)
	31.03.2023	31.03.2022
Long term borrowing-floating rate instruments	0.00	0.00
Long term borrowing-fixed rate instruments	50.16	62.68
Short term borrowing-fixed rate instruments	458.60	568.15
	508.76	630.83

#### Fair value sensitivity analysis for fixed-rate instruments

The Company's fixed rate borrowings are carried at amortised cost. They are therefore not subject to interest rate risk as defined in Ind AS 107, since neither the carrying amount nor the future cash flows will fluctuate because of a change in market interest rates.

#### Cash flow sensitivity analysis for variable-rate instruments

Impact on Interest Expenses for the year on 1% change in Interest rate

(Amount in ₹ Lakhs)

	31.03.2023	31.03.2022
1% Increase in interest rates		
Impact on Statement of profit and loss	0.00	0.00
1% Decrease in interest rates		
Impact on Statement of profit and loss	0.00	0.00

#### **NOTE 44: SEGMENT REPORTING**

The Company is predominantly engaged in the business of manufacturing and selling of Instrument cooling fans/ motors. The company is presenting its Consolidated financial statements which is form parts of this report. In terms of para 4 of Ind AS 108 "Segment Reporting" no disclosures related to segments are required in Standalone financial statements.



#### NOTE 45: RELATED PARTY DISCLOSURES:

- I) Names of related parties and description of relationships
  - a) Enterprises over which exercising control

Rexnord Enterprise Pvt Ltd

- Persons owning directly or indirectly, an interest in the voting power of the Company that gives him significant influence over the Company. Shri Kishore Chand Talwar
- c) Key management personnel:

Executive directors

Shri Kishore Chand Talwar (Chairman & Managing Director)

Smt. Nainy K. Tanna (Wholetime Director)

Non-executive directors (Independent directors)

Shri Ayyaswami Sundram

Shri Krishnamoorthy Krishnan

Shri Sriram Shrinivasan

d) Relatives of persons referred in b) and c) above

Smt. Sharda Talwar (Wife of Chairman and Managing Director of the company)

Shri Kundan Talwar (Son of Chairman and Managing Director of the company)

Smt. Ramandeep Talwar (Daughter in law of Chairman and Managing Director of the company)

Shri Kunal Tanna (Spouse of Smt. Nainy K. Tanna, Wholetime Director of the company)

e) Enterprises over which any person described in (d ) above is able to exercise significant influence. Excelum Enterprises (A proprietary concern of Shri Kunal Tanna)

#### II) Transactions during the year and balances outstanding as at year end with the related parties are as follows:

(Amount in ₹ Lakhs)

Particulars	Parties mentioned in I (a)	Parties mentioned in I (b) & (c)	Parties mentioned in I (d)	Parties mentioned in I (e)	Total
Purchases including taxes	0.00	0.00	0.00	0.57	0.57
	(0.00)	(0.00)	(0.00)	(0.00)	(0.00)
Interest Income	2.14	0.00	0.00	0.00	2.14
	(2.17)	(0.00)	(0.00)	(0.00)	(2.17)
Interest Income on lease deposit	0.00	0.00	1.51	0.00	1.51
	(0.00)	(0.00)	(0.00)	(0.00)	(0.00)
Compensation for building structure on termination of lease	0.00	0.00	405.00	0.00	405.00
	(0.00)	(0.00)	(0.00)	(0.00)	(0.00)
Director's Remuneration (including commission if any)	0.00	221.58	0.00	0.00	221.58
	(0.00)	(220.89)	(0.00)	(0.00)	(220.89)
Director sitting fees	0.00	1.80	0.00	0.00	1.80
	(0.00)	(2.00)	(0.00)	(0.00)	(2.00)
Salary	0.00	0.00	85.42	0.00	85.42
	(0.00)	(0.00)	(85.50)	(0.00)	(85.50)
Interest on leased liability	0.00	0.00	65.79	0.00	65.79
	(0.00)	(0.00)	(33.41)	(0.00)	(33.41)
Reimbursement of expenses incurred by others	0.00	19.03	0.00	0.00	19.03
	(0.00)	(10.59)	(0.00)	(0.00)	(10.59)
Lease liability paid	0.00	0.00	42.21	0.00	42.21
	(0.00)	(0.00)	(16.09)	(0.00)	(16.09)
Loan given	14.00	0.00	0.00	0.00	14.00
	(5.00)	(0.00)	(0.00)	(0.00)	(5.00)
Loan refund received	9.00	0.00	0.00	0.00	9.00
	(0.00)	(0.00)	(0.00)	(0.00)	(0.00)
Unsecured loan taken	0.00	25.00	0.00	0.00	25.00
	(0.00)	(0.00)	(0.00)	(0.00)	(0.00)
Unsecured loan repaid	0.00	0.00	0.00	0.00	0.00
	(0.00)	(0.00)	(0.00)	(0.00)	(0.00)
Lease additions / modifications*	0.00	0.00	711.40	0.00	711.40
	(0.00)	(0.00)	(789.21)	(0.00)	(789.21)
Lease termination	0.00	0.00	769.26	0.00	769.26
	(0.00)	(0.00)	(0.00)	(0.00)	(0.00)
Advance lease rentals for ROU	0.00	0.00	39.31	0.00	39.31
	(0.00)	(0.00)	(0.00)	(0.00)	(0.00)
Lease deposit given	0.00	0.00	60.69	0.00	60.69
	(0.00)	(0.00)	(0.00)	(0.00)	(0.00)



(Amount in ₹ Lakhs)

Particulars	Parties mentioned in I (a)	Parties mentioned in I (b) & (c)	Parties mentioned in I (d)	Parties mentioned in I (e)	Total
Outstanding Balances					
Investments	200.00	0.00	0.00	0.00	200.00
	(200.00)	(0.00)	(0.00)	(0.00)	(200.00)
Loan given	33.00	0.00	0.00	0.00	33.00
	(28.00)	(0.00)	(0.00)	(0.00)	(28.00)
Lease Deposit including accrued interest	0.00	0.00	62.20	0.00	62.20
	(0.00)	(0.00)	(0.00)	(0.00)	(0.00)
Director's Remuneration/Commission Payable	0.00	13.50	0.00	0.00	13.50
	(0.00)	(18.70)	(0.00)	(0.00)	(18.70)
Salary payable	0.00	0.00	2.35	0.00	2.35
	(0.00)	(0.00)	(4.15)	(0.00)	(4.15)
Unsecured loan taken	0.00	25.00	0.00	0.00	25.00
	(0.00)	(0.00)	(0.00)	(0.00)	(0.00)
Lease liabilities	0.00	0.00	683.40	0.00	683.40
	(0.00)	(0.00)	(783.46)	(0.00)	(783.46)
Lease rentals payable	0.00	0.00	48.60	0.00	48.60
	(0.00)	(0.00)	(0.00)	(0.00)	(0.00)
Reimbursement of expenses incurred by others	0.00	1.20	0.00	0.00	1.20
	(0.00)	(0.95)	(0.00)	(0.00)	(0.95)

- Related party relationship is identified by the Company and relied upon by the auditors.
- Figure in the brackets pertains to previous year.

  Personal guarantee of the Chairman & Managing Director, Wholetime Director and one relative of the Chairman & Managing Director namely Smt. Sharda Talwar has been provided for the facilities sanctioned to the Company- Refer Note 19 and Note 23.

### Details of transactions with individual related parties are as under

	(Amour	nt in ₹ Lakhs)
Particulars	31.03.2023	31.03.2022
Purchases including taxes		
Excelum Enterprises	0.57	0.00
Interest Income		
Rexnord Enterprise Pvt Ltd	2.14	2.17
Interest Income on lease deposit		
Shri Kundan Talwar	1.51	0.00
Compensation for building structure on termination of lease		
Shri Kundan Talwar	405.00	0.00
Director's Remuneration (including commission if any)		
Shri Kishore Chand Talwar	166.31	165.92
Smt. Nainy K. Tanna	55.27	54.97
Director sitting fees		
Shri Ayyaswami Sundaram	0.60	0.60
Shri Krishnamoorthy Krishnan	0.60	0.70
Shri Sriram Shrinivasan	0.60	0.70
Salary		
Shri Kundan Talwar	48.00	48.00
Smt. Sharda Talwar	27.82	27.90
Smt. Ramandeep Talwar	9.60	9.60
Interest on lease liability		
Shri Kundan Talwar	65.79	33.41
Reimbursement of expenses incurred by others		
Smt. Nainy K. Tanna	17.83	9.19
Shri Sriram Shrinivasan	0.60	0.70
Shri Krishnamoorthy Krishnan	0.60	0.70
Lease liability paid		
Shri Kundan Talwar	42.21	16.09



Particulars         31.03.2023         31.03.
Rexnord Enterprise Pvt Ltd       14.00         Loan refund received       9.00         Rexnord Enterprise Pvt Ltd       9.00         Unsecured loan taken       25.00         Shri Kishore Chand Talwar       25.00         Lease additions / modifications*       711.00       7         Shri Kundan Talwar       769.26       7         Shri Kundan Talwar       769.26       7         Advance lease rentals for ROU       39.31       1         Shri Kundan Talwar       39.31       1         Lease deposit given       60.69       1         Shri Kundan Talwar       60.69       1         Outstanding Balances       200.00       2         Investments       200.00       2         Rexnord Enterprise Pvt Ltd       33.00       2         Lean given       33.00       2
Loan refund received       8.000       1.000
Rexnord Enterprise Pvt Ltd         9.00           Unsecured loan taken         25.00           Shri Kishore Chand Talwar         25.00           Lease additions / modifications*         711.40         7           Shri Kundan Talwar         711.40         7           Lease termination         769.26         4           Advance lease rentals for ROU         39.31         4           Shri Kundan Talwar         39.31         4           Lease deposit given         60.69         4           Shri Kundan Talwar         60.69         4           Outstanding Balances         5         4           Investments         200.00         2           Rexnord Enterprise Pvt Ltd         200.00         2           Loan given         33.00         4
Unsecured loan taken  Shri Kishore Chand Talwar Lease additions / modifications*  Shri Kundan Talwar Shri Kundan Talwar Thinatur Shri Kundan Talwar Shri Kundan Talwa
Shri Kishore Chand Talwar       25.00         Lease additions / modifications*       711.40       7         Shri Kundan Talwar       711.40       7         Lease termination       769.26       7         Shri Kundan Talwar       769.26       7         Advance lease rentals for ROU       39.31       7         Shri Kundan Talwar       39.31       8         Lease deposit given       60.69       8         Shri Kundan Talwar       60.69       8         Outstanding Balances       8       8         Investments       200.00       2         Rexnord Enterprise Pvt Ltd       200.00       2         Loan given       33.00       8
Lease additions / modifications*  Shri Kundan Talwar  Lease termination  Shri Kundan Talwar  Lease deposit given  Shri Kundan Talwar  Cutstanding Balances  Investments  Rexnord Enterprise Pvt Ltd  Rexnord Enterprise Pvt Ltd  Rexnord Enterprise Pvt Ltd  33.00
Shri Kundan Talwar       711.40       7         Lease termination       769.26       7         Shri Kundan Talwar       39.31       7         Lease deposit given       39.31       7         Shri Kundan Talwar       60.69       60.69         Outstanding Balances       1       7         Investments       200.00       2         Rexnord Enterprise Pvt Ltd       200.00       2         Loan given       33.00       33.00
Lease terminationT69.26Shri Kundan Talwar769.26Advance lease rentals for ROU39.31Shri Kundan Talwar39.31Lease deposit given60.69Shri Kundan Talwar60.69Outstanding BalancesInvestmentsRexnord Enterprise Pvt Ltd200.002Loan given33.00
Shri Kundan Talwar Advance lease rentals for ROU Shri Kundan Talwar Sh
Advance lease rentals for ROU       39.31         Shri Kundan Talwar       39.31         Lease deposit given       60.69         Shri Kundan Talwar       60.69         Outstanding Balances       Fexnord Enterprise Pvt Ltd         Rexnord Enterprise Pvt Ltd       200.00       2         Loan given         Rexnord Enterprise Pvt Ltd       33.00
Shri Kundan Talwar       39.31         Lease deposit given       60.69         Shri Kundan Talwar       60.69         Outstanding Balances       Fexnord Enterprise Pvt Ltd         Rexnord Enterprise Pvt Ltd       200.00       2         Loan given       33.00
Lease deposit given       60.69         Shri Kundan Talwar       60.69         Outstanding Balances       100.00         Investments       200.00       200.00         Rexnord Enterprise Pvt Ltd       200.00       200.00         Loan given       33.00       30.00
Shri Kundan Talwar  Outstanding Balances Investments  Rexnord Enterprise Pvt Ltd  Coan given  Rexnord Enterprise Pvt Ltd  Rexnord Enterprise Pvt Ltd  33.00
Outstanding BalancesInvestments200.002Rexnord Enterprise Pvt Ltd200.002Loan givenRexnord Enterprise Pvt LtdRexnord Enterprise Pvt Ltd33.00
InvestmentsRexnord Enterprise Pvt Ltd200.002Loan givenExxnord Enterprise Pvt Ltd33.00
Rexnord Enterprise Pvt Ltd 200.00 2  Loan given Rexnord Enterprise Pvt Ltd 33.00
Loan given Rexnord Enterprise Pvt Ltd  33.00
Rexnord Enterprise Pvt Ltd 33.00
·
Lease Deposit including accrued interest
Shri Kundan Talwar 62.20
Director's Remuneration Payable
Shri Kishore Chand Talwar 12.24
Smt. Nainy K. Tanna 1.26
Salary payable
Shri Kundan Talwar 0.00
Smt. Sharda Talwar 1.66
Smt. Ramandeep Talwar 0.69
Unsecured loan taken
Shri Kishore Chand Talwar 25.00
Lease liabilities
Shri Kundan Talwar 683.40 7
Lease rental payable
Shri Kundan Talwar 48.60
Reimbursement of expenses incurred by others
Smt. Nainy K. Tanna 1.20
Compensation of Key management personnel 31.03.2023 31.03
Short-term benefits 220.87 2
Post employment benefits** 0.72
Sitting fees paid to independent director
<b>223.39</b> 2

<sup>\*</sup> Present value of lease payments for the lease period on addition to lease / the remaining period of lease on modifications of lease terms

#### IV) Terms and conditions of transactions with related parties:

Outstanding balances at the year-end are unsecured and settlement occurs in cash.

#### **NOTE 46: LEASES**

#### Disclosure as per requirement of Ind AS 116

During the year, the Company eneterd into a contract which contains a lease. In terms of requirement of Ind AS 116, the lease liability has been measured at the present value of the lease payments for the period of contract, discounted using the incremental borrowing rate of the Company, with an equivalent amount for the right-of-use asset. Further the Company has, during the year, also terminated the contract containing the lease for land and accordingly the related balances of ROU asset and lease liabilities have been reduced to Nil.

<sup>\*\*</sup> Post employment benefits do not include the gratuity as the partywise break is not available



#### a) As a lessee

#### Right-of-use assets

					(Amour asehold	nt in ₹ Lakhs)
Cost				31.03.2		31.03.2022
At the beginning of the year					9.98	10.77
Additions/modification on account of lease					3.79	789.21
Deletions on account of lease termination				79	9.98	0.00
At the close of the year				81	3.79	799.98
Accumulated depreciation and impairme	ent					
At the beginning of the year				_	8.59	1.11
Depreciation					8.92	27.48
Impairment loss					0.00	0.00
Eliminated on deletions of assets  At the close of the year					3.93 3.58	28.59
Carrying amounts					3.56	
At the beginning of the year				77	1.39	9.66
At the close of the year					0.21	771.39
-					,.	
				Year er	•	nt in ₹ Lakhs) Year ended
					ided arch	Year ended March
					2023	31, 2022
Breakdown of lease expenses				•		
Short-term lease expense					0.11	0.00
Total lease expense					0.11	0.00
Cash outflow on leases				_		40.00
Repayment of lease liabilities					4.94	16.09
Interest on lease liabilities					7.43	33.41
Short-term lease expense  Total cash outflow on leases					0.11	0.00
					2.48	49.50
Movement in lease liability						
Balance at the begning of the year				78	3.46	10.34
Additions on account of new lease / lease i	modifications			76	9.52	789.21
Interest on lease liabilities accrued during t	he year			6	7.43	33.41
Deletions				76	9.25	0.00
Payment of lease liabilities				11	2.37	49.50
Balance at the closing of the year				73	8.79	783.46
Maturity analysis of lease liability					(Amour	nt in ₹ Lakhs)
	Total Lease Payable	Less than 1 year	1 and 5 years	Over 5 years	effecti	ed average ve interest ate %
March 31, 2023 Lease liabilities	738.79	138.11	600.68	0.00		10.51
,						

#### b) As a lessor

#### Operating Lease:

#### Cancellable leases

The Company has given part of its premise under operating lease or on leave and licence basis. The agreement for the same is not non-cancellable for a period of less than 11 months and is renewable at mutual consent on mutually agreeable terms. The company has taken refundable interest free security deposits in accordance with the agreed terms. The rent received ₹ 10.80 lakhs (Previous year ₹ 07.35 lakhs) in accordance with the agreement is credited to the statement of profit and loss for the year.

### Non-cancellable leases

The Company had given its part of the premise under operating lease for the period of 5 years during the previous year. The company had taken refundable interest free security deposit in accordance with the agreed terms. The lease rentals income for the previous year recognized in the Statement of profit and loss and future lease rental receivable as per the rentals stated in respective agreement are as follows:

		(Amount in ₹ Lakhs)
Particulars	2022-23	2021-22
Lease rental recognised in Statement of Profit and Loss	0.00	12.32
	31.03.2023	31.03.2022
Future minimum lease payments under non-cancellable operating lease		
Not later than one year	0.00	0.00
Later than one year and not later than five years	0.00	0.00
Later than five years	0.00	0.00
Total	0.00	0.00



#### NOTE 47: DISCLOSURE UNDER MICRO, SMALL AND MEDIUM ENTERPRISES DEVELOPMENT ACT, 2006

Based on the information available, there are certain vendors who have confirmed that they are registered under the Micro, Small and Medium Enterprises Development Act, 2006 as micro and small enterprises. Disclosures as required by section 22 of 'The Micro, Small and Medium Enterprises Development Act, 2006, are given below:

(Amount in ₹ Lakhs)

SI. No.	Particulars	As at 31.03.2023	As at 31.03.2022
1	The principal amount and the interest due thereon remaining unpaid to any supplier as at the end of the year		
	- principal amount	0.48	0.00
	- interest thereon	0.00	0.00
2	The amount of interest paid in terms of section 16, along with the amount of the payment made to the suppliers beyond the appointed day:		
	- principal amount	0.65	0.00
	- interest thereon	0.00	0.00
3	The amount of interest due and payable for the year of delay in making payment (which have been paid but beyond the appointed day during the year) but without adding the interest specified under the act.	0.06	0.00
4	The amount of interest accrued and remaining unpaid.	0.06	0.00
5	The amount of further interest remaining due and payable even in the succeeding years, until such date when the interest dues about are actually paid to the small enterprise for the purpose of disallowance as a deductible expenditure under section 23 of this act.	0.06	0.00

#### NOTE 48: CORPORATE SOCIAL RESPONSIBILITY:

As per provisions of section 135 of the Companies Act, 2013, the Company has to incur at least 2% of average net profits of the preceding three financial years towards Corporate Social Responsibility (CSR). Accordingly, a CSR committee has been formed for carrying out CSR activities as per the Schedule VII of the Companies Act, 2013. Details of the CSR expenditure are as under:

#### Details of CSR activity expenditure:

	*** *** <b>*</b> * <b>*</b> * <b>*</b> * * * * * * * *		(Amount in ₹ Lakhs)
Par	iculars	Year ended 31.03.2023	Year ended 31.03.2022
i.	Amount required to be spent by the company during the year	13.95	10.08
ii.	Amount of expenditure incured		
	Ongoing project	-	-
	Other than ongoing project	15.00	11.00
iii.	Shortfall at the end of the year	-	-
iv.	Total of previous years shortfall	-	-
V.	Reason for shortfall	Not applicable	Not applicable
vi.	Nature of CSR activities	Promotion of education which inter-alia includes creation of infrastructure and necessary facilities.	
vii.	Details of related party transactions	-	-
viii	Where a provision is made with respect to a liability incurred by entering into a contractual obligation, the movement in the provision during the year shall be shown separately	-	-

#### NOTE 49: EXCEPTIONAL ITEMS INCLUDE:

- a) the loss of ₹ 232.15 lakhs during the year on compensation received from the lessor for the structure/factory building at the leased land at Survey No. 62, 74, 75 & 20 Village Devdal, Kaman, Taluka Vasai Dist Palghar (MS) on termination of lease arrangement of the above said land with the lessor Mr. Kundan K. Taluar a related party
- b) the provision made for ₹ 6.25 lakhs for impairment in value of investment in debenture of Reliance Capital Limited.
- c) the profit on sale of industrial premises at Vasai, Palghar (net of costs and transfer expenses) made during the previous year.

#### NOTE 50: CODE ON SOCIAL SECURITY

The Parliament of India has approved the Code on Social Security, 2020 (the Code) which may impact the contributions by the Company towards Provident Fund and Gratuity. The Ministry of Labour and Employment has released draft rules for the Code on November 13. 2020. Final rules are yet to be notified. The Company will assess the impact of the Code when it comes into effect and will record related impact, if any.

# NOTE 51: Disclosure as per Schedule V of the Securities and Exchange Board of India (Listing Obligations and Disclosure Requirements) Regulations, 2015 and Section 186(4) of the Companies Act, 2013.

a) Loans outstanding from wholly owned subsidiary of the Company for the year ended March 31, 2023:

(Amount in ₹ Lakhs)

			( another t zame)
Name of the Company	Debts outstanding as at March 31, 2023	Maximum balance outstanding during the year	Shares held by Loanee in the Company
Rexnord Enterprise Pvt Ltd	33.00	37.00	NIL
	28.00	28.00	NIL

<sup>(</sup>i) The above loans have been given for business purpose.

<sup>(</sup>ii) Figures in italics represents comparative figures of previous year.



b) Details of investments made

The required details of Investments outstanding as on 31.03.2023 are given in note 4 and 10 to the financial statements. The investments made in subsidiary is to fund the long term working capital of the Subsidiary Company. Other investments were made with a view of cash management.

- c) There are no outstanding debts from directors or other officers of the Company.
- d) Loans to employees outstanding as on 31.03.2023 are given in note 5 and 14 to the financial statements.

#### NOTE 52:

The Company, on 23 May 2023, allotted 2100000 Warrants at a price of ₹ 109.00 per Warrant carrying an entitlement to subscribe to an equivalent number of equity shares of face value of ₹ 10/- each within 18 months from the date of allotment of warrants to promoter/promoter group and non promoter in accordance of Regulations for Preferential Issue contained in Chapter V of the Securities and Exchange Board of India (Issue of Capital and Disclosure Requirements) Regulations, 2018 as amended and received 25% of issue price as warrant allotment money aggregating to ₹ 572.25 lakhs.

#### **NOTE 53: FINANCIAL RATIOS**

Ratio	Numerator	Denominator	FY 2022-23	FY 2021-22	% variance	Remarks for varience more than 25%
Current ratio (in times)	Current assets	Current Laibilities	3.14	3.00	4.67	Not applicable
Debt-Equity Ratio (in times)	Total Debt	Shareholder's Equity	0.22	0.27	-19.00	Not applicable
Debt Service Coverage ratio (in times)	Earning before Interest, depreciation and Tax	Debt Service	2.80	10.66	-74.00	Decrease in ratio is due to increase in interest cost and also decrease in net profit.
Return on Equity ratio (times)	Net profit after tax	Equity	0.12	0.20	-40.00	Decrease in ratio is due to decrease in net profit
Inventory turnover ratio (in times)	Cost of Goods sold	Average Inventory	2.57	2.34	10.00	Not applicable
Trade receivables turnover ratio (in times)	Net Sales	Average accounts receivables	20.25	26.62	-24.00	Not applicable
Trade payables turnover ratio (in times)	Purchase/ Services Utilised	Average accounts payables	15.69	11.76	33.00	Increase in ratio is due to faster churning of inventory.
Net capital turnover ratio (in times)	Net Sales	Average Working Capital	3.13	3.17	-1.00	Not applicable
Net profit ratio (%)	Net profit after tax	Net Sales	7.26%	12.97%	-44.00	Decrease in ratio is due to decrease in net profit
Return on Capital employed (%)	Earning before Interest and Tax	Capital employed	14.45%	19.73%	-27.00	Decrease in ratio is due to decrease in net profit
Return on investment (%)	Income generated from investments	Average Investments	0.15%	1.57%	-90.00	Decrease in ratio due to lower return on investment

NOTE 55: Additional regulatory information required by Schedule III of the Companies Act 2013:

- (i) Investment property: The Company does not have any investment property, therefore the disclosure of fair value of investment property based on the valuation by a Registered Valuer is not applicable to the Company.
- (ii) Valuation of PP&E and intangible assets: The Company has not revalued its property, plant and equipment (including right-of-use assets) or intangible assets or both during the current or previous year.
- (iii) Loans and Advances in the nature of Loans to Promoters, Directors, KMPs and the related parties: The Company has not granted loans and advances in the nature of loans to Promoters, Directors, KMPs and the related parties either severally or jointly with any other person which is repayable on demand or without specifying any terms or period of repayment.
- (iv) **Details of Benami property:** No proceedings have been initiated or are pending against the Company for holding any Benami property under the Prohibition of Benami Property Transactions Act, 1988 and the rules made thereunder.
- (v) Wilful Defaulter: The Company has not been declared wilful defaulter by any bank or financial institution or Government and any Government Authority.
- (vi) Relationship with Struck off Companies: The Company does not have any transaction/relationship with any struck off company.
- (vii) Registration of Charges or Satisfaction with Registrar of Companies: The Company does not have any charges or satisfaction which is yet to be registered with ROC beyond the statutory period.
- (viii) Compliance with number of layers of companies: The Company has complied with the number of layers prescribed under the Companies Act, 2013.
- (ix) Compliance with approved scheme(s) of arrangements: The Company has not entered into any scheme of arrangement which has an accounting impact on current or previous financial year.
- (x) Utilisation of borrowed funds and share premium:
  - A. The Company has not advanced or loaned or invested funds (either from borrowed funds or share premium or any other sources or kind of funds) to any other person(s) or entity(ies), including foreign entities (Intermediaries) with the understanding, whether recorded in writing or otherwise, that the Intermediary shall:



- a. directly or indirectly lend or invest in other persons or entities identified in any manner whatsoever by or on behalf of the company (Ultimate Beneficiaries), or
- b. provide any guarantee, security or the like to or on behalf of the Ultimate Beneficiaries
- B. The Company has not received any fund from any person(s) or entity(ies), including foreign entities (Funding Party) with the understanding, whether recorded in writing or otherwise, that the Company shall
  - a. directly or indirectly lend or invest in other persons or entities identified in any manner whatsoever by or on behalf of the Funding Party (Ultimate Beneficiaries), or
  - b. provide any guarantee, security or the like to or on behalf of the Ultimate Beneficiaries.
- (xi) **Undisclosed income:** There is no income surrendered or disclosed as income during the current or previous year in the tax assessments under the Income Tax Act, 1961, that has not been recorded in the books of account.
- (xii) Details of Crypto Currency or Virtual Currency: The Company has not traded or invested in any crypto currency or virtual currency during the current or previous year.

NOTE 55: Previous year figures have been regrouped, rearranged and recasted to make them comparable with the curent year figures

As per our attached report of even date

For R. S. Agrawal & Associates

Chartered Accountants

(Firm Registration No. 100156W)

O. P. Agrawal

Partner

Membership No. 045862

Place : Mumbai Dated : May 30, 2023 For and on behalf of the Board of Directors of Rexnord Electronics and Controls Limited

CIN: L31200MH1988PLC047946

Kishore Chand Talwar Chairman & Managing Director DIN 00351751

Kundan Talwar Chief Financial Officer

Place : Mumbai Dated : May 30, 2023 Nainy K. Tanna Wholetime Director DIN 00351762

Shweta Kalantri Company Secretary Krishnamoorthy Krishnan Director

DIN 08129657



## **INDEPENDENT AUDITOR'S REPORT**

To

The Members of

#### REXNORD ELECTRONICS AND CONTROLS LIMITED

#### Report on the Audit of Consolidated Financial Statements

#### Opinion

We have audited the accompanying consolidated financial statements of **Rexnord Electronics and Controls Limited** ("Holding Company") and its subsidiary (the Holding Company and its subsidiary together referred to as "the Group"), which comprise the Consolidated Balance Sheet as at 31 March 2023, the Consolidated Statement of Profit and Loss (including Other Comprehensive Income), the Consolidated Statement of Changes in Equity and the Consolidated Cash Flow Statement for the year then ended, and notes to the consolidated financial statements, including a summary of significant accounting policies and other explanatory information (hereinafter referred to as "the consolidated financial statements").

In our opinion and to the best of our information and according to the explanations given to us, and based on consideration of report of other auditor on separate financial statements and on the other financial information of the subsidiary, the aforesaid consolidated financial statements give the information required by the Companies Act, 2013 ("the Act") in the manner so required and give a true and fair view in conformity with the Indian Accounting Standards prescribed under section 133 of the Act read with the Companies (Indian Accounting Standards) Rules, 2015, as amended, ("Ind AS") and other accounting principles generally accepted in India, of the consolidated state of affairs of the Group as at 31 March 2023, its consolidated profit (including consolidated other comprehensive income), its consolidated changes in equity and its consolidated cash flows for the year ended on that date.

#### **Basis for Opinion**

We conducted our audit of the consolidated financial statements in accordance with the Standards on Auditing ("SAs") specified under section 143(10) of the Act. Our responsibilities under those Standards are further described in the Auditor's Responsibilities for the Audit of the consolidated financial statements section of our report. We are independent of the Group in accordance with the Code of Ethics issued by the Institute of Chartered Accountants of India together with the ethical requirements that are relevant to our audit of the consolidated financial statements under the provisions of the Act and the Rules thereunder, and we have fulfilled our other ethical responsibilities in accordance with these requirements and the Code of Ethics. We believe that the audit evidence we have obtained along with consideration of report of the other auditor referred to in paragraph (a) of the "Other Matters" section below, is sufficient and appropriate to provide a basis for our audit opinion on the consolidated financial statements.

#### **Key Audit matters**

Key audit matters are those matters that, in our professional judgment and based on consideration of report of other auditor on separate financial statements of the subsidiary audited by them, where of most significance in our audit of the consolidated financial statements of the current period. These matters were addressed in the context of our audit of the consolidated financial statements as a whole, and in forming our opinion thereon, and we do not provide a separate opinion on these matters.

We have determined the matter described below to be the key audit matters to be communicated in our report.

### Key audit matter

How our audit addressed the key audit matter

Appropriateness of revenue recognition on sale of goods.

Refer note 2.2 and Note 29 of the consolidated financial statements.

The Group has revenue from sale of goods.

Revenue from sale of goods is recognised under IndAS 115-'Revenue from Contracts with Customers' at a point in time when the control has been transferred, which generally coincides with dispatch of products to customers in case of domestic sales and on the basis of bill of lading in the case of export sales.

We determined this to be a key audit matter due to significant time and effort involved in assessing the appropriateness of revenue recognition and covering the aspects of completeness, accuracy, occurrence and cut off.

Our audit procedures relating to revenue recognition include the following:

 Understood and performed procedures to assess the design and test the operating effectiveness of relevant

- controls related to recording of revenue.

  D. Assessed whether the policy of recognising revenue was in line with Ind
- Tested the reconciliation of the amounts as per the sales register to the general ledger.
- d. Performed tests, on sample basis by validating the amounts recorded with the underlying documents which inter - alia includes invoices, dispatch documents, customer orders/ contracts, receipt of consideration from customers, where applicable.
- Performed cut off testing, on sample basis and ensured that the revenue from sale of goods is recognised in the appropriate period.

Based on the above procedures performed, we did not identify any exceptions in revenue recognition on sale of goods.

## Information other than the Consolidated Financial Statements and Auditor's Report thereon

The Holding Company's Management and Board of Directors are responsible for the preparation of the other information. The other information comprises the information included in Holding Company's annual report, but does not include the consolidated financial statements and our auditor's report thereon.

Our opinion on the consolidated financial statements does not cover the other information and we do not express any form of assurance conclusion thereon.

In connection with our audit of the consolidated financial statements, our responsibility is to read the other information and in doing so, consider whether the other information is materially inconsistent with the consolidated financial statements or our knowledge obtained during the course of our audit or otherwise appears to be materially misstated.

If based on the work we have performed and based on the audit report of other auditor we conclude that there is a material misstatement of this other information, we are required to report that fact. We have nothing to report in this regard.

## Management's and Board of Directors' Responsibilities for the Consolidated Financial Statements

The Holding Company's Management and Board of Directors are responsible for the preparation and presentation of these consolidated financial statements in term of the requirements of the Act that give a true and fair view of the consolidated state of affairs, consolidated profit (including consolidated other comprehensive income), consolidated changes in equity and consolidated cash flows of the Group in accordance with the accounting principles generally accepted in India, including the Indian Accounting Standards (Ind AS) specified under Section 133 of the Act. The respective Management and Board of Directors of the companies included in the Group are responsible for maintenance of adequate accounting records in accordance with the provisions of the Act for safeguarding the assets of each company and for preventing and detecting frauds and other irregularities; the selection and application of appropriate accounting policies; making judgments and estimates that are reasonable and prudent; and the design, implementation and maintenance of adequate internal financial controls, that were operating effectively for ensuring the accuracy and completeness of the accounting records, relevant to the preparation and presentation of the consolidated financial statements that give a true and fair view and are free from material misstatement, whether due to fraud or error, which have been used for the purpose of preparation of the consolidated financial statements by the Management and Board of Directors of the Holding Company, as aforesaid.

In preparing the consolidated financial statements, the respective Management and Board of Directors of the companies included in the Group are responsible for assessing of each company to continue as a going concern, disclosing, as applicable, matters related to going concern and using the going concern basis of accounting unless the respective Board of Directors either intends to liquidate the Company or to cease operations, or has no realistic alternative but to do so.

The respective Board of Directors of the companies included in the Group are responsible for overseeing the financial reporting process of each company.

## Auditor's Responsibilities for the Audit of the Consolidated Financial Statements

Our objectives are to obtain reasonable assurance about whether the consolidated financial statements as a whole are free from material misstatement, whether due to fraud or error, and to issue an auditor's report that includes our opinion. Reasonable assurance is a high level of assurance, but is not a guarantee that an audit conducted in accordance with SAs will always detect a material misstatement when it exists. Misstatements can arise from fraud or error and are considered material if, individually or in the aggregate, they could reasonably be expected to influence the economic decisions of users taken on the basis of these consolidated financial statements.

As part of an audit in accordance with Standards on Auditing, we exercise professional judgment and maintain professional skepticism throughout the audit. We also:

- Identify and assess the risks of material misstatement of the consolidated financial statements, whether due to fraud or error, design and perform audit procedures responsive to those risks, and obtain audit evidence that is sufficient and appropriate to provide a basis for our opinion. The risk of not detecting a material misstatement resulting from fraud is higher than for one resulting from error, as fraud may involve collusion, forgery, intentional omissions, misrepresentations, or the override of internal control.
- Obtain an understanding of internal control relevant to the audit in order to



design audit procedures that are appropriate in the circumstances. Under Section 143(3) (i) of the Act, we are also responsible for expressing our opinion on whether the Group has adequate internal financial controls with reference to financial statement in place and the operating effectiveness of such controls.

- Evaluate the appropriateness of accounting policies used and the reasonableness of accounting estimates and related disclosures made by the Management and Board of Directors.
- Conclude on the appropriateness of Management's and Board of Directors' use of the going concern basis of accounting and, based on the audit evidence obtained, whether a material uncertainty exists related to events or conditions that may cast significant doubt on the ability of the Group to continue as a going concern. If we conclude that a material uncertainty exists, we are required to draw attention in our auditor's report to the related disclosures in the consolidated financial statements or, if such disclosures are inadequate, to modify our opinion. Our conclusions are based on the audit evidence obtained up to the date of our auditor's report. However, future events or conditions may cause the Group to cease to continue as a going concern.
- Evaluate the overall presentation, structure and content of the consolidated financial statements, including the disclosures, and whether the consolidated financial statements represent the underlying transactions and events in a manner that achieves fair presentation.
- Obtain sufficient appropriate audit evidence regarding the financial information of the entities or business activities within the Group to express an opinion on the consolidated financial statements. We are responsible for the direction, supervision and performance of the audit of the financial statements of such entities included in the consolidated financial statements of which we are the independent auditors. For the other entities included in the consolidated financial statements, which have been audited by other auditor, such other auditor remains responsible for the direction, supervision and performance of the audits carried out by them. We remain solely responsible for our audit opinion. Our responsibilities in this regard are further described in paragraph (a) of "Other Matters" section below.

Materiality is the magnitude of misstatements in the financial statements that individually or in aggregate makes it probable that the economic decisions of a reasonably knowledgeable user of the financial statements may be influenced. We consider quantitative materiality and qualitative factors in (i) planning the scope of our audit work and in evaluating the results of our work; and (ii) to evaluate the effect of any identified misstatements in the financial statements.

We communicate with those charged with governance of Holding Company and such other companies included in consolidated financial statements of which we are independent auditors regarding, among other matters, the planned scope and timing of the audit and significant audit findings, including any significant deficiencies in internal control that we identify during our audit.

We also provide those charged with governance with a statement that we have complied with relevant ethical requirements regarding independence, and to communicate with them all relationships and other matters that may reasonably be thought to bear on our independence, and where applicable, related safeguards.

From the matters communicated with those charged with governance, we determine those matters that were of most significance in the audit of the consolidated financial statements of the current period and are therefore the key audit matters. We describe these matters in our auditor's report unless law or regulation precludes public disclosure about the matter or when, in extremely rare circumstances, we determine that a matter should not be communicated in our report because the adverse consequences of doing so would reasonably be expected to outweigh the public interest benefits of such communication.

#### Other Matters

a) The consolidated financial statements include the audited financial statements of the subsidiary, whose financial statements/financial information reflects total assets (before consolidation adjustments) of ₹ 118.69 lakhs as at 31st March 2023, total revenue (before consolidation adjustments) of ₹ Nil, total net profit after tax (before consolidation adjustments) of ₹ (06.89) lakhs, total comprehensive income (before consolidation adjustments) of ₹ (06.89) lakhs and net cash inflows (before consolidation adjustments) of ₹ 1.32 lakhs for the year ended on that date, as considered in the consolidated financial statements, which have been audited by its independent auditor. The independent auditor's report on financial statements of this subsidiary have been furnished to us by the management. Our opinion on the consolidated financial statements, in so far as it relates to the amounts and disclosures included in respect of this subsidiary and our report in terms of sub section (3) of Section 143 of the

Act, in so far as it relates to the aforesaid subsidiary, is based solely on the report of its auditor.

Our opinion on the consolidated financial statements, and our report on Other Legal and Regulatory Requirements below, is not modified in respect of the above matter with respect to our reliance on the work done and the report of the other auditor.

b) The consolidated financial statements of the Company for the year ended 31st March 2022 were audited by other auditor M/s Rakesh Soni & Co. whose audit report dated 30th May 2022 had expressed an unmodified opinion. Our opinion is not modified in respect of this matter.

#### Report on other Legal and Regulatory Requirements

- 1. As required by the Companies (Auditor's Report) Order, 2020 ("the Order") issued by the Central Government of India in terms of sub-section (11) of Section 143 of the Act based on our audit and on consideration of report of other auditor on separate financial statements of the subsidiary, as was audited by other auditor, as noted in the paragraph (a) of "Other Matters" section above, we give in the "Annexure A" a statement on the matters specified in paragraphs 3 and 4 of the Order, to the extent applicable.
- 2. (A) As required by section 143 (3) of the Act, based on our audit and on consideration of report of other auditor on separate financial statements of the subsidiary, as was audited by other auditor, as noted in the paragraph (a) of "Other Matters" section above, we report, to the extent applicable, that:
  - a) we have sought and obtained all the information and explanations which to the best of our knowledge and belief were necessary for the purposes of our audit of the aforesaid consolidated financial statements;
  - in our opinion, proper books of account as required by law relating to the preparation of the aforesaid consolidated financial statements have been kept so far as it appears from our examination of those books and the report of the other auditor:
  - c) the Consolidated Balance Sheet, the Consolidated Statement of Profit and Loss (including consolidated other comprehensive income), the Consolidated Statement of Changes in Equity and the Consolidated Cash Flow Statement dealt with by this Report are in agreement with the relevant books of account maintained for the purpose of the consolidated financial statements;
  - in our opinion, the aforesaid consolidated financial statements comply with the Accounting Standards specified under Section 133 of the Act, read with Companies (Indian Accounting Standards) Rules 2015, as amended;
  - e) on the basis of written representations received from the directors of the Holding Company as on 31 March 2023, taken on record by the Board of Directors of the Holding Company, and the report of the statutory auditor of its subsidiary company incorporated in India, none of the directors of the Group companies incorporated in India, is disqualified as on 31 March 2023, from being appointed as a director in terms of Section 164 (2) of the Act:
  - f) with respect to the adequacy of the internal financial controls with reference to the financial statements of the Holding Company and its subsidiary company incorporated in India and the operating effectiveness of such controls, refer to our separate report in "Annexure B"; and
  - g) With respect to the matter to be included in the Auditor's Report in accordance with the requirements of section 197(16) of the Act, as amended:
    - In our opinion and according to the information and explanations given to us and based on the report of statutory auditor of the Subsidiary Company incorporated in India which was not audited by us, the remuneration paid by the Holding Company to its directors during the year is in accordance with the provisions of section 197 read with schedule V of the Act and no remuneration has been paid by the Subsidiary Company to its directors during the year.
  - (B) With respect to the other matters to be included in the Auditor's Report in accordance with Rule 11 of the Companies (Audit and Auditors) Rules 2014, in our opinion and to our best of our



information and according to the explanations given to us and based on the consideration of report of other auditor on separate financial statements of subsidiary as noted in the paragraph (a) of "Other Matters" section above:

- (a) The consolidated financial statements disclose the impact of pending litigations on the consolidated financial position of the Group. Refer Note 38(i)(d) to the consolidated financial statements:
- (b) The Group did not have any long-term contracts including derivatives contracts for which there were any material foreseeable losses:
- There were no amounts which were required to be transferred to the Investor Education and Protection Fund by the Holding Company and its subsidiary Company;
- (d) i) The respective management of the Holding Company and its Subsidiary Company incorporated in India whose financial statements/financial information have been audited under the Act have represented to us and the other auditor of such Subsidiary Company that, to the best of their knowledge and belief as disclosed in note 54(x)(A) to the consolidated financial statements, no funds have been advanced or loaned or invested (either from borrowed funds or share premium or any other sources or kind of funds) by the Holding Company or its Subsidiary Company to or in any other person(s) or entity(ies), including foreign entities ("Intermediaries"), with the understanding, whether recorded in writing or otherwise, that the Intermediary shall:
  - directly or indirectly lend or invest in other persons or entities identified in any manner whatsoever by or on behalf of the Holding Company or its Subsidiary Company ("Ultimate Beneficiaries") or
  - provide any guarantee, security or the like to or on behalf of the Ultimate Beneficiaries;
  - ii) The respective management of the Holding Company and its Subsidiary Company incorporated in India whose financial statements/financial information have been audited under the Act have represented to us and the other auditor of such Subsidiary Company that, to the best of their knowledge and belief as disclosed in note

54(x)(B) no funds have been received by the Holding Company or its Subsidiary Company from any person(s) or entity(ies), including foreign entities ("Funding Parties"), with the understanding, whether recorded in writing or otherwise, that the Holding Company or its Subsidiary Company shall:

- directly or indirectly, lend or invest in other persons or entities identified in any manner whatsoever by or on behalf of the Funding Party ("Ultimate Beneficiaries") or
- provide any guarantee, security or the like from or on behalf of the Ultimate Beneficiaries; and
- iii) Based on such audit procedures performed by us and the other auditor that have been considered reasonable and appropriate in the circumstances, nothing has come to our or other auditor's notice that has caused us or the other auditor to believe that the representations under sub clause (i) and (ii) of Rule 11(e), as provided under (d)(i) and (d)(ii) above, contain any material mis-statement;
- (e) The Holding Company and its Subsidiary Company have not declared or paid any dividend during the year therefore, the provisions of Section 123 of the Act are not applicable; and
- (f) Proviso to Rule 3(1) of the Companies (Accounts) Rules, 2014 for maintaining books of account using accounting software which has a feature of recording audit trail (edit log) facility is applicable to the Holding Company and its Subsidiary Company with effect from April 1, 2023, and accordingly, reporting under Rule 11(g) of Companies (Audit and Auditors) Rules, 2014 is not applicable for the financial year ended March 31, 2023.

For **R S Agrawal & Associates** *Chartered Accountants*(Firm Registration No. 100156W)

O. P. Agrawal
Partner
Membership No. 045862
UDIN:23045862BGWMPJ2848

Place: Mumbai Dated: May 30, 2023

#### ANNEXURE A TO INDEPENDENT AUDITOR'S REPORT - 31st MARCH 2023

Referred to in paragraph 1 under the heading of "Report on Other Legal and Regulatory Requirements" of our report of even date

In our opinion and according to the information and explanations given to us, following company incorporated in India and included in the consolidated financial statements, has certain remarks given in its report under the Companies (Auditor's Report) Order, 2020 (CARO):

Sr. No.	Name of the entity	CIN	Holding Company / Subsidiary Company	Clause number of CARO report which is unfavourable or qualified or adverse
1	Rexnord Electronics and Controls Limited	L31200MH1988PLC047946	Holding Company	(i)(c)

For **R S Agrawal & Associates** *Chartered Accountants*(Firm Registration No. 100156W)

O. P. Agrawal Partner Membership No. 045862 UDIN:23045862BGWMPJ2848

Place: Mumbai Dated: May 30, 2023



#### ANNEXURE B TO INDEPENDENT AUDITOR'S REPORT - 31st MARCH 2023

Referred to in paragraph 2(A)(f) under the heading of "Report on Other Legal and Regulatory Requirements" of our report of even date

Report on the Internal Financial Controls with reference to consolidated financial statements under Clause (i) of Sub-section 3 of Section 143 of the Companies Act, 2013 ("the Act")

#### Opinion

In conjunction with our audit of the consolidated financial statements of **Rexnord Electronics and Controls Limited** (hereinafter referred to as "the Holding Company") as of and for the year ended March 31, 2023, we have audited the internal financial controls with reference to financial statements of the Holding Company and its subsidiary company incorporated in India, as of that date.

In our opinion and based on consideration of the audit report of other auditor on internal financial controls with reference to financial statements of the subsidiary company as was audited by other auditor, the Holding Company and the subsidiary company incorporated in India, have, in all material respects, adequate internal financial controls with reference to financial statements and such internal financial controls were operating effectively as at 31 March 2023, based on the internal financial controls with reference to financial statements criteria established by the Holding Company and its subsidiary company considering the essential components of such internal controls stated in the Guidance Note on Audit of Internal Financial Controls Over Financial Reporting issued by the Institute of Chartered Accountants of India "the Guidance Note")

## Management's and Board of Directors' Responsibility for Internal Financial Controls

The Management and the Board of Directors of the Holding Company and its subsidiary company, are responsible for establishing and maintaining internal financial controls based on the internal financial controls with reference to financial statements criteria established by the Holding Company and its subsidiary company considering the essential components of internal control stated in the Guidance Note. These responsibilities include the design, implementation and maintenance of adequate internal financial controls that were operating effectively for ensuring the orderly and efficient conduct of its business, including adherence to respective company's policies, the safeguarding of its assets, the prevention and detection of frauds and errors, the accuracy and completeness of the accounting records, and the timely preparation of reliable financial information, as required under the Act.

#### Auditor's Responsibility

Our responsibility is to express an opinion on the Holding Company's internal financial controls with reference to financial statements based on our audit. We conducted our audit in accordance with the Guidance Note and the Standards on Auditing prescribed under section 143(10) of the Act, to the extent applicable to an audit of internal financial controls with reference to the financial statements. Those Standards and the Guidance Note require that we comply with ethical requirements and plan and perform the audit to obtain reasonable assurance about whether adequate internal financial controls with reference to financial statements were established and maintained and if such controls operated effectively in all material respects.

Our audit involves performing procedures to obtain audit evidence about the adequacy of the internal financial controls system with reference to financial statements and their operating effectiveness. Our audit of internal financial controls with reference to financial statements included obtaining an understanding of internal financial controls with reference to financial statements, assessing the risk that a material weakness exists, and testing and evaluating the design and operating effectiveness of internal control based on the assessed risk. The procedures selected depend on the auditor's judgment, including the

assessment of the risks of material misstatement of the consolidated financial statements, whether due to fraud or error.

We believe that the audit evidence we have obtained and audit evidence obtained by the auditor of the subsidiary company in terms of their report referred to in the "Other Matter" paragraph below, is sufficient and appropriate to provide a basis for our audit opinion on internal financial controls with reference to financial statements.

# Meaning of Internal Financial Controls with reference to Consolidated Financial Statements

A company's internal financial controls with reference to financial statements is a process designed to provide reasonable assurance regarding the reliability of financial reporting and the preparation of consolidated financial statements for external purposes in accordance with generally accepted accounting principles. A company's internal financial controls with reference to financial statements includes those policies and procedures that (1) pertain to the maintenance of records that, in reasonable detail, accurately and fairly reflect the transactions and dispositions of the assets of the company; (2) provide reasonable assurance that transactions are recorded as necessary to permit preparation of consolidated financial statements in accordance with generally accepted accounting principles, and that receipts and expenditures of the company are being made only in accordance with authorisations of management and directors of the company; and (3) provide reasonable assurance regarding prevention or timely detection of unauthorised acquisition, use, or disposition of the company's assets that could have a material effect on the consolidated financial statements.

## Inherent Limitations of Internal Financial Controls with reference to Consolidated Financial Statements

Because of the inherent limitations of internal financial controls with reference to financial statements, including the possibility of collusion or improper management override of controls, material misstatements due to error or fraud may occur and not be detected. Also, projections of any evaluation of the internal financial controls with reference to financial statements to future periods are subject to the risk that the internal financial controls with reference to financial statements may become inadequate because of changes in conditions, or that the degree of compliance with the policies or procedures may deteriorate.

#### Other Matter

Our aforesaid report under Section 143(3)(i) of the Act on the adequacy and operating effectiveness of the internal financial controls with reference to financial statements insofar as it relates to the subsidiary company, which is a company incorporated in India, is based on the corresponding report of the auditor of such company incorporated in India. Our opinion is not modified in respect of this matter.

For **R S Agrawal & Associates** *Chartered Accountants*(Firm Registration No. 100156W)

O. P. Agrawal
Partner
Membership No. 045862
UDIN:23045862BGWMPJ2848

Place: Mumbai Dated: May 30, 2023



## **CONSOLIDATED BALANCE SHEET AS AT 31ST MARCH 2023**

as per our attached report of even date	For and on t-1	nalf of the Board of I	Directors of		
The accompanying notes form part of the financial statements	1 to 56				
(To the extent not provided for) Significant accounting policies	2				
Contingent liabilities and commitments	38				
OWE ESOUT MID FINDIFILIED			7.022.00		1302.0
otal current liabilities TOTAL EQUITY AND LIABILITIES			<u>1444.86</u> 7822.86		7302.0
Income-tax liabilities (Net)  Total current liabilities	28	0.00	1/// 96	5.40	1287.0
Provisions	27	11.18		10.53	
Other current liabilities	26	216.69		141.64	
Other financial liabilities	25	110.80		74.39	
enterprises and small enterprises	25	440.00		74.20	
ii) Total outstanding dues of creditors other than micro		470.55		455.24	
enterprises		0.40		0.00	
i) Total outstanding dues of micro enterprises and small		0.48		0.00	
Trade payables	24	.00.11		10.17	
Lease liabilities	23	138.11		19.14	
Borrowings	22	497.05		580.67	
Financial Liabilities					
Current liabilities			102.10		914.0
Deferred tax liabilities (net)  Total non-current liabilities	۷ ا	39.40	702.70	138.35	974.0
Provisions  Deformed tox liabilities (not)	20 21	25.91 39.40		21.18	
Lease liabilities	19	600.68		764.32	
Borrowings	18	36.71		50.15	
Financial Liabilities					
Non-current liabilities					
Liabilities					
Total equity			5675.30		5041.0
Other equity	17	4559.39		3925.09	
Equity share capital	16	1115.91		1115.91	
Equity					
EQUITY AND LIABILITIES					
VIAL AUGETS			1022.00		1302.
OTAL ASSETS			7822.86		7302.0
Other current assets  Total current assets	ıυ	100.47	4538.66	132.30	3854.4
Other rinancial assets Other current assets	15	12.26 166.47		9.77 132.36	
Loans Other financial assets	13 14	2.32 12.26		3.31 9.77	
Bank balances other than cash and cash equivalents	12	1300.00		1400.00	
Cash and cash equivalents	11	170.50		146.44	
Trade receivables	10	594.75		278.94	
Investments	9	0.07		82.63	
Financial assets					
Inventories	8	2292.29		1801.00	
Current assets					J
Total non-current assets	•	112.01	3284.20	110.02	3447.5
Other non-current assets	7	112.81		113.02	
Income tax assets (net)	5 6	213.28 15.22		15.55 0.00	
Loans Other financial assets	4 5	3.46		4.85	
Financial assets		0.40		4.05	
Intangible assets	3C	5.12		2.23	
Capital-work-in-progress (CWIP)	3D	3.04		0.00	
Right-of-use asset	3B	770.21		771.39	
Property, plant and equipment	3A	2161.06		2540.52	
Ion-current assets					
ASSETS					
		•		•	
Particulars	Note	A	As at 31.03.2023	A	As at 31.03.20

(Firm Registration No. 100156W)

O. P. Agrawal

Membership No. 045862

Place : Mumbai Dated : May 30, 2023

Kishore Chand Talwar Chairman & Managing Director DIN 00351751

Kundan Talwar

Chief Financial Officer

Place : Mumbai Dated : May 30, 2023

Nainy K. Tanna Wholetime Director DIN 00351762 Krishnamoorthy Krishnan

Director DIN 08129657

Shweta Kalantri

Company Secretary



# CONSOLIDATED STATEMENT OF PROFIT AND LOSS FOR THE YEAR ENDED 31ST MARCH 2023

				(Amo	unt in ₹ Lakhs)
Particulars	Note	For the year	ended 31.03.2023	For the year end	•
Income:	Note	i or the year	Cildea 51.55.2525	Tor the year ene	100 01.00.2022
Revenue from operations	29		8846.81		7107.16
Other income	30		124.22		107.65
Total Income			8971.03		7214.81
Expenses:			331 1133		
Cost of materials consumed	31	5461.11		3970.75	
Changes in inventories of finished goods and work in progress	32	(197.98)		94.32	
Employee benefits expense	33	620.39		530.91	
Finance costs	34	160.94		88.67	
Depreciation and amortisation expense	3	248.50		187.60	
Other expenses	35	1581.51		1257.53	
Total expenses			7874.47		6129.78
Profit before exceptional items and tax			1096.56		1085.03
Less: Exceptional items	36		238.40		-138.18
Profit before tax			858.16		1223.21
Tax expense:					
Current tax			321.97		281.12
Deferred tax			(98.67)		29.76
Tax adjustment for earlier years			(0.25)		0.51
,			223.05		311.39
Profit for the year (A)			635.11		911.82
Other comprehensive income					
Items that will not be reclassified subsequently to profit or loss					
Remeasurements of the net defined benefit plans			(1.08)		(2.19)
Income tax on above			(0.27)		(0.55)
Other comprehensive income for the year (B)			(0.81)	_	(1.64)
Total comprehensive income for the year (A+B)			634.30	-	910.18
Net Profit attributable to:				_	
a) Owners of the Company			635.11		911.82
b) Non Controlling Interest			0.00		0.00
Other Comprehensive Income attributable to:					
a) Owners of the Company			(0.81)		(1.64)
b) Non Controlling Interest			0.00		0.00
Total Comprehensive Income attributable to:					
a) Owners of the Company			634.30		910.18
b) Non Controlling Interest			0.00		0.00
Earning per equity share	37				
Basic ₹			5.69		8.17
Diluted ₹			5.69		8.17
Significant accounting policies	2				
The accompanying notes form part of the financial statements	1 to 56				
As per our attached report of even date	For and on beha	alf of the Board o	of Directors of		
For R. S. Agrawal & Associates	Rexnord Electro				
Chartered Accountants	CIN: L31200MH	1300FLUU4/940	,		
(Firm Registration No. 100156W)	Kishore Chand		Nainy K. Tanna	Krishnamoorth	y Krishnan
O. P. Agrawal	Chairman & Mar DIN 00351751	laging Director	Wholetime Director DIN 00351762	Director DIN 08129657	
Partner					

Partner Membership No. 045862

Place : Mumbai Dated : May 30, 2023

Kundan Talwar Chief Financial Officer

Place : Mumbai Dated : May 30, 2023

Shweta Kalantri Company Secretary



# CONSOLIDATED STATEMENT OF CHANGES IN EQUITY FOR THE YEAR ENDED 31ST MARCH 2023

# **Equity Share Capital**

(Amount in ₹ Lakhs)

Particulars	Value
Balance at the beginning of the reporting period i.e. 1st April, 2022	1115.91
Changes during the year	0.00
Balance at the end of the reporting period i.e. 31st March, 2023	1115.91
Balance at the beginning of the reporting period i.e. 1st April, 2021	1115.91
Changes during the year	0.00
Balance at the end of the reporting period i.e. 31st March, 2022	1115.91

#### Other Equity

(Amount in ₹ Lakhs)

Particulars	Reserves and	Surplus	Other Comprehensive income	Total	
	Securities Premium Reserve	Retained Earnings	Remeasurements of the net defined benefit plans		
Balance at the beginning of the reporting period i.e. 1st April, 2022	292.28	3630.27	2.54	3925.09	
Profit for the year	0.00	635.11	0.00	635.11	
Other Comprehensive Income for the year*	0.00	0.00	(0.81)	(0.81)	
Balance at the end of the reporting period i.e. 31st March, 2023	292.28	4265.38	1.73	4559.39	
Balance at the beginning of the reporting period i.e. 1st April, 2021	292.28	2718.45	4.18	3014.91	
Profit for the year	0.00	911.82	0.00	911.82	
Other Comprehensive Income for the year*	0.00	0.00	(1.64)	(1.64)	
Balance at the end of the reporting period i.e. 31st March, 2022	292.28	3630.27	2.54	3925.09	

<sup>\*</sup> Net of taxes.

#### Nature of reserves

- Securities Premium Reserve: Securities premium reserve is used to record the premium on issue of shares. The reserve is utilised in accordance with the provision of the Companies Act, 2013.
- Retained Earnings: Retained earnings are the profits that the Group has earned till date, less any transfers to other reserve, dividends or other distributions paid to shareholders.

Significant accounting policies

2

The accompanying notes form part of the financial statements

1 to 56

As per our attached report of even date

For R. S. Agrawal & Associates

**Chartered Accountants** 

(Firm Registration No. 100156W)

O. P. Agrawal

Membership No. 045862

Place : Mumbai Dated : May 30, 2023 For and on behalf of the Board of Directors of **Rexnord Electronics and Controls Limited** 

Nainy K. Tanna

Wholetime Director DIN 00351762

CIN: L31200MH1988PLC047946

**Kishore Chand Talwar** Chairman & Managing Director

DIN 00351751

Kundan Talwar

Shweta Kalantri Chief Financial Officer Company Secretary

Place : Mumbai Dated : May 30, 2023 Krishnamoorthy Krishnan

Director DIN 08129657



# CONSOLIDATED CASH FLOW STATEMENT FOR THE YEAR ENDED 31ST MARCH 2023

(Amount in ₹ Lakhs)

Part	iculars	For the year ended 31.03.2023	For the year end	ed 31.03.2022
A)	CASH FLOWS FROM OPERATING ACTIVITIES			
	Profit before tax	858.16	1223.21	
	Adjustments for			
	Depreciation and amortization	248.50	187.60	
	Allowance for doubtful debt/loans provided/written back (net)	0.00	0.00	
	(Profit)/loss on sale of property, plant & equipment and intangible assets (net)	1.00	(111.48)	
	Loss on compensation of building structure on termination of lease	232.15	0.00	
	Gain on termination of lease	(33.21)	0.00	
	Allowance for impairment in value of investment in debentures	6.25	0.00	
	Allowance for impairment in the value of investments no longer required	0.00	(9.78)	
	Unrealised exchange (gain)/ loss	0.51	14.59	
	Net (gain)/loss on investments	(0.41)	(5.19)	
	Interest income	(76.81)	(56.02)	
	Dividend income	0.00	0.00	
	Interest and other borrowing costs	127.62	67.79	
	Operating profit before working capital changes	1363.76	1310.72	
	Adjustments for :			
	Trade receivables	(315.76)	(23.87)	
	Other receivables	(31.51)	203.09	
	Inventories	(491.29)	(122.15)	
	Trade payables	15.75	(15.93)	
	Other payables	112.12	18.01	
	Cash generated from operations	653.07	1369.87	
	Direct taxes paid	(342.34)	(292.25)	
	Cash flow before extraordinary items	310.73	1077.62	
	Extraordinary items	0.00	0.00	
	NET CASH FROM/(USED IN) OPERATING ACTIVITIES	310.73		1077.62
B)	CASH FLOWS FROM INVESTING ACTIVITIES			
	Proceeds from sale of property, plant & equipment	2.43	185.26	
	Compensation for building structure on termination of lease	405.00	0.00	
	Purchase of property, plant & equipment including ROU, CWIP and Capital Advances	(476.47)	(728.94)	
	Proceeds from sale of intangible assets	0.00	0.29	
	Purchase of intangible assets	(4.41)	(2.18)	
	Proceeds from sale of investments	76.71	186.46	
	Purchase of investments	0.00	(76.00)	
	(Increase)/ decrease in deposits	(27.86)	1.55	
	(Increase)/ decrease in lease deposits	(68.29)	0.00	
	(Increase)/ decrease in bank fixed deposits	0.00	(885.00)	
	Interest income	72.72	51.40	
	Dividend income	0.00	0.00	
	NET CASH FROM/(USED IN) INVESTING ACTIVITIES	(20.17)		(1267.16)



# CONSOLIDATED CASH FLOW STATEMENT FOR THE YEAR ENDED 31ST MARCH 2023 (Contd..)

(Amount in ₹ Lakhs)

Particulars	For the year ended 31.03.2023	For the year ended 31.03.2022
C) CASH FLOW FROM FINANCING ACTIVITIES		
Proceeds from non current borrowings	0.00	70.00
Repayment of non current borrowings	(168.59)	(7.32)
Proceeds from current borrowings	1369.59	879.94
Repayment of current borrowings	(1334.01)	(876.18)
Repayment of lease liability	(44.94)	(16.09)
Change in working capital borrowings from banks	35.42	0.00
Interest and other borrowing costs	(123.97)	(69.48)
NET CASH FROM/ (USED IN) FINANCING ACTIVITIES	(266.50)	(19.13)
NET INCREASE IN CASH AND CASH EQUIVALENTS (A+B+C)	24.06	(208.67)
OPENING BALANCE OF CASH AND CASH EQUIVALENTS	146.44	355.11
CLOSING BALANCE OF CASH AND CASH EQUIVALENTS	170.50	146.44

#### Notes:

3

Change in liability arising from financing activities

Current borrowing*	Non-current borrowing*	Particulars
398.07	151.72	Balance as at 1st April 2021
3.76	62.68	Net cash flows
10.25	4.34	Effect of unrealised exchange gain/loss
412.08	218.74	Balance as at 31st March 2022
412.08	218.74	Balance as at 1st April 2022
71.00	(168.59)	Net cash flows
0.52	0.00	Effect of unrealised exchange gain/loss
483.60	50.15	Balance as at 31st March 2023

<sup>\*</sup> Non current borrowings include the current maturities of non current borrowings

- Refer Note no. 11 for details of cash and cash equivalents.
- 4. All figures in brackets reflects cash outflow.
- Figures of the previous year have been regrouped wherever necessary.

Significant accounting policies 2 The accompanying notes form part of the financial statements 1 to 56

As per our attached report of even date

For R. S. Agrawal & Associates

**Chartered Accountants** 

(Firm Registration No. 100156W)

O. P. Agrawal

Membership No. 045862

Place : Mumbai Dated: May 30, 2023 For and on behalf of the Board of Directors of **Rexnord Electronics and Controls Limited** 

CIN: L31200MH1988PLC047946

**Kishore Chand Talwar** Chairman & Managing Director

DIN 00351751

Kundan Talwar Chief Financial Officer

Place : Mumbai Dated: May 30, 2023 Nainy K. Tanna

Wholetime Director DIN 00351762

Krishnamoorthy Krishnan

Director DIN 08129657

Shweta Kalantri Company Secretary

The above cash flow statement has been prepared under the indirect method as set out in Indian Accounting Standard 7 on "Statement of Cash Flow" notified u/s 133 of Companies Act, 2013 ("Act") read with relevant rules issued thereunder and the relevant provisions of the Act.

<sup>\*\*</sup> Current borrowings include the movement in working capital borrowings



#### Note 1: CORPORATE INFORMATION

The Consolidated Financial Statements comprise financial statements of Rexnord Electronics and Controls Limited ("the Holding Company") and its subsidiary (collectively referred to as "the Group") for the year ended 31st March 2023. The principal activity of the Group is manufacturing of instrument cooling fans & motors.

#### Note 2: SIGNIFICANT ACCOUNTING POLICIES

#### 2.1) BASIS OF PREPARATION

#### A) Statement of Compliance

- a) These financial statements have been prepared in accordance with the Indian Accounting Standards (hereinafter referred to as the 'Ind AS') as notified by Ministry of Corporate Affairs pursuant to section 133 of the Companies Act, 2013 read with Rule 3 of the Companies (Indian Accounting Standards) Rules, 2015 and Companies (Indian Accounting Standards) Amendment Rules, 2016.
- b) The Consolidated Financial Statements comprises of the Holding Company and its subsidiary, being the entity that it controls. Controls are assessed in accordance with the requirement of Ind AS 110 - Consolidated Financial Statements.
- c) The financial statements of the Group for the year ended 31st March, 2023 were approved for issue in accordance with the resolution of the Board of Directors on 30th May, 2023.

#### B) Principles of Consolidation

- a) The financial statements of the Holding Company and its subsidiary are combined on a line- by-line basis by adding together like items of assets, liabilities, equity, incomes, expenses and cash flows, after fully eliminating intra-group balances and intra-group transactions.
- Profits or losses resulting from intra-group transactions that are recognised in assets are eliminated in full.
- c) Goodwill/ capital reserve, if any, represents the difference between the Holding Company's share in the net worth of subsidiary and the cost of acquisition at each point of time of making the investment in the subsidiaries.
- d) The Consolidated Financial Statements have been prepared using uniform accounting policies for like transactions and other events in similar circumstances.
- The carrying amount of the parent's investment in subsidiary is offset (eliminated) against the parent's portion of equity in subsidiary.
- f) Non-Controlling Interest's share of profit / loss of consolidated subsidiary for the year is identified and adjusted against the income of the Group in order to arrive at the net income attributable to shareholders of the Holding Company.
- Non-Controlling Interest's share of net assets of consolidated subsidiary is identified and presented in the Consolidated Balance Sheet.

#### C) Basis of Measurement

The financial statements have been prepared on a historical cost basis, except for the following:

- certain financial assets and liabilities (including derivative instruments) that are measured at fair value (refer accounting policy regarding Financial instruments and Derivatives and hedging activities);
- biological assets measured at fair value less cost to sell; and
- defined benefit plans –present value of defined benefit obligation unless otherwise indicated.

# D) Functional and Presentation Currency

These financial statements are presented in Indian Rupees, the functional currency of the Group. All amounts have been rounded-off to the nearest lakhs, unless otherwise indicated. Items included in the financial statements of the Group are recorded using the

currency of the primary economic environment in which the Holding Company operates (the 'functional currency').

#### E) Use of Estimates

- The preparation of financial statements in conformity with Ind AS requires the management to make judgments, estimates and assumptions that affect the reported amounts of revenues, expenses, assets and liabilities and the disclosure of contingent liabilities, at the end of the reporting period. Although these estimates are based on the management's best knowledge of current events and actions, uncertainty about these assumptions and estimates could result in the outcomes requiring a material adjustment to the carrying amounts of assets or liabilities prospectively.
- b) Information about critical judgments in applying accounting policies, as well as estimates and assumptions that have the most significant effect to the carrying amounts of assets and liabilities within the next financial year, are included in the following notes:
  - i) Measurement of defined benefit obligations Note 40.
  - Measurement and likelihood of occurrence of provisions and contingencies - Note 20, 27 and 38.
  - iii) Recognition of deferred tax liabilities Note 21.

#### F) Measurement of fair values

The Group's accounting policies and disclosures require the measurement of fair values for, both financial assets and liabilities.

The Group has an established control framework with respect to the measurement of fair values. The management regularly reviews significant unobservable inputs and valuation adjustments. If third party information is used to measure fair values, then the management assesses the evidence obtained from the third parties to support the conclusion that such valuations meet the requirements of Ind AS, including the level in the fair value hierarchy in which such valuations should be classified.

When measuring the fair value of a financial asset or a financial liability, the Group uses observable market data as far as possible. Fair values are categorized into different levels in a fair value hierarchy based on the inputs used in the valuation techniques as follows.

- Level 1: quoted prices (unadjusted) in active markets for identical assets or liabilities.
- Level 2: inputs other than quoted prices included in Level 1 that are observable for the asset or liability, either directly (i.e. as prices) or indirectly (i.e. derived from prices).
- Level 3: inputs for the asset or liability that are not based on observable market data (unobservable inputs).

If the inputs used to measure the fair value of an asset or a liability fall into different levels of the fair value hierarchy, then the fair value measurement is categorized in its entirety in the same level of the fair value hierarchy as the lowest level input that is significant to the entire measurement.

Further information about the assumptions made in measuring fair values is included in the Note 42.

## 2.2) REVENUE RECOGNITION

The Group derives revenues primarily from sale of manufactured goods.

#### Sale of products

Revenue from sale of products is recognised when control of the products has transferred, being when the products are delivered to the customer. Delivery occurs when the products have been shipped or delivered to the specific location as the case may be, the risks of loss has been transferred, and either the customer has accepted the products in accordance with the sales contract, or the Group has objective evidence that all criteria for acceptance have been satisfied. Sale of products include related ancillary services, if any.

The Group does not expect to have any contracts where the period



between the transfer of the promised goods or services to the customer and payment by the customer exceeds one year. As a consequence, it does not adjust any of the transaction prices for the time value of money.

#### Other operating revenue - Export incentives

The benefits, on account of entitlement to import duty free raw material under the Advance License Scheme in respect of goods already exported, are not valued and brought into the books in the year of export. The raw materials are recorded at cost at which they are procured in the year of import.

The benefits under RODTEP Schemes and Duty Drawback Scheme are recognized when the exports are made.

#### 2.3) EMPLOYEE BENEFITS

#### a) Short term employee benefits

All employee benefits payable wholly within twelve months of rendering services are classified as short-term employee benefits. Short-term employee benefits are expensed as the related service is provided. A liability is recognised for the amount expected to be paid if the Group has a present legal or constructive obligation to pay this amount as a result of past service provided by the employee and the obligation can be estimated reliably.

Short-term benefits such as salaries, wages, bonus, ex gratia, short-term compensation absences, etc., are determined on an undiscounted basis and recognized in the period in which the employee renders the related service.

#### b) Post-employment benefits

Defined contribution plans

Obligations for contributions to defined contribution plans such as Provident Fund maintained with Regional Provident Fund Office is expensed as the related service is provided.

# Defined benefit plans

The following post – employment benefit plans are covered under the defined benefit plans:

# Gratuity

The Group provides for gratuity, a defined benefit retirement plan covering eligible employees. The Gratuity Plan provides a lump-sum payment to vested employees at retirement, death, incapacitation or termination of employment, of an amount based on the respective employee's salary and the tenure of employment with the Group. The calculation of defined benefit obligations is performed annually by a qualified actuary using the projected unit credit method.

Remeasurement gains and losses arising from experience adjustments and changes in actuarial assumptions are recognized in the period in which they occur, directly in other comprehensive income.

#### c) Other long-term employee benefits

Compensated absences

The Group does not have any leave encashment policy. Further any unutilized leave at the end of the year is lapsed and not eligible for carry forward.

## 2.4) FOREIGN CURRENCY TRANSACTIONS AND TRANSCLATION

Transactions in foreign currencies are recorded in the functional currency, by applying to the foreign currency amount the exchange rate between the functional currency and the foreign currency at the date of the transaction.

Foreign currency monetary items (assets and liabilities) are restated using the exchange rate prevailing at the reporting date.

Exchange differences arising on settlement or translation of monetary items are recognised in Statement of Profit and Loss except to the extent of exchange differences which are regarded as an adjustment to finance costs on foreign currency borrowings that are directly attributable to the acquisition or construction of qualifying assets, are capitalized as cost of assets.

Non-monetary items that are measured in terms of historical cost in a foreign currency are recorded using the exchange rates at the date of the transaction. Non-monetary items measured at fair value in a foreign currency are translated using the exchange rates at the date when the fair value was measured. The gain or loss arising on translation of non-monetary items measured at fair value is treated in line with the recognition of the gain or loss on the change in fair value of the item (i.e., translation differences on items whose fair value gain or loss is recognised in OCI or Statement of Profit and Loss are also recognised in OCI or Statement of Profit and Loss, respectively).

#### 2.5) ACCOUNTING FOR TAXES ON INCOME

Income tax expense for the period comprises of current tax and deferred tax. It is recognised in the Statement of Profit and Loss except to the extent it relates to a business combination or to an item which is recognized directly in equity or in other comprehensive income.

Current tax is the expected tax payable on the taxable income for the year using applicable tax rates at the Balance Sheet date, and any adjustment to taxes in respect of previous years.

Deferred tax is recognised in respect of temporary differences between the carrying amount of assets and liabilities for financial reporting purposes and the corresponding amounts used for taxation purposes.

A deferred tax liability is recognised based on the expected manner of realization or settlement of the carrying amount of assets and liabilities, using tax rates enacted, or substantively enacted, by the end of the reporting period. Deferred tax assets are recognised only to the extent that it is probable that future taxable profits will be available against which the asset can be utilized. Deferred tax assets are reviewed at each reporting date and reduced to the extent that it is no longer probable that the related tax benefit will be realized; such reductions are reversed when the probability of future taxable profits improves. Unrecognized deferred tax assets are reassessed at each reporting date and recognised to the extent that it has become probable that future taxable profits will be available against which they can be used.

Current tax assets and current tax liabilities are offset when there is a legally enforceable right to set off the recognised amounts and there is an intention to settle the asset and the liability on a net basis. Deferred tax assets and deferred tax liabilities are offset when there is a legally enforceable right to set off current tax assets against current tax liabilities; and the deferred tax assets and the deferred tax liabilities relate to income taxes levied by the same taxation authority.

MAT credit entitlement is recognized and carried forward only if there is a reasonable certainty of it being set off against regular tax payable within the stipulated statutory period.

#### 2.6) PROPERTY, PLANT & EQUIPMENT

Property, plant and equipment are stated at acquisition cost net of accumulated depreciation and accumulated impairment losses, if any. Cost comprises of purchase price and any attributable cost such as duties, freight, borrowing costs, erection and commissioning expenses incurred in bringing the asset to its working condition for its intended use. If significant parts of an item of property, plant and equipment have different useful lives, then they are accounted and depreciated for as separate items (major components) of property, plant and equipment.

Subsequent costs are included in the asset's carrying amount or recognised as a separate asset, as appropriate, only when it is probable that future economic benefits associated with the item will flow to the Group and the cost of the item can be measured reliably. All other repairs and maintenance are charged to the Statement of profit and loss during the period in which they are incurred.

Gains or losses arising on retirement or disposal of property, plant and equipment are recognised in the Statement of profit and loss.

Property, plant and equipment which are not ready for intended use as on the date of Balance Sheet are disclosed as "Capital work-in-progress".

## 2.7) INTANGIBLE ASSETS

Intangible Assets are stated at cost of acquisition net of recoverable taxes, trade discount and rebates less accumulated amortization/depletion and impairment loss, if any. Such cost includes purchase price, borrowing costs, and any cost directly attributable to bringing the asset to its working



condition for the intended use, net charges on foreign exchange contracts and adjustments arising from exchange rate variations attributable to the intangible assets.

Subsequent costs are included in the asset's carrying amount or recognised as a separate asset, as appropriate, only when it is probable that future economic benefits associated with the item will flow to the entity and the cost can be measured reliably.

Gains or losses arising from derecognition of an intangible asset are measured as the difference between the net disposal proceeds and the carrying amount of the asset and are recognised in the Statement of Profit and Loss when the asset is derecognized.

#### 2.8) RESEARCH AND DEVELOPMENT EXPENDITURE

Revenue expenditure pertaining to research is charged to the Statement of Profit and Loss. Development costs of products are charged to the Statement of Profit and Loss unless a product's technological and commercial feasibility has been established, in which case such expenditure is capitalized.

#### 2.9) DEPRECIATION

Depreciation on Property, Plant & Equipment is provided on straight line method at the rates and in the manner specified in Schedule II to the Companies Act, 2013. In the case of revalued assets, depreciation is calculated on straight line method on the revalued amounts as determined by the valuer.

Depreciation on Property, Plant & Equipment added/disposed off/discarded during the period is provided on the pro-rata basis with reference to the date of addition/disposal/discarding.

The residual values, useful lives and method of depreciation of property, plant and equipment is reviewed at each financial year end and adjusted prospectively, if appropriate.

#### 2.10) AMORTIZATION

Intangible assets (Application Software) acquired by the Group are amortized on a straight -line basis over its useful life i.e. three years, as decided by the management.

Right of use asset (Leasehold land) is amortized over the primary period of lease.

Amortization methods, useful lives and residual values are reviewed at each reporting date and adjusted prospectively, if appropriate.

#### 2.11) BORROWING COSTS

Borrowing costs include exchange differences arising from foreign currency borrowings to the extent they are regarded as an adjustment to the interest cost. Borrowing costs that are directly attributable to the acquisition or construction of qualifying assets are capitalized as part of the cost of such assets. A qualifying asset is one that necessarily takes substantial period of time to get ready for its intended use.

Interest income earned on the temporary investment of specific borrowings pending their expenditure on qualifying assets is deducted from the borrowing costs eligible for capitalization.

All other borrowing costs are charged to the Statement of Profit and Loss for the period for which they are incurred.

# **2.12) LEASES**

#### As a lessee:

The Group assesses whether a contract is, or contains a lease, at inception of the contract. A contract is, or contains, a lease if the contract conveys the right to control the use of an identified asset for a period of time in exchange for consideration. To assess whether a contract conveys the right to control the use of an identified asset, the Group assesses whether: i) the contract involves the use of an identified asset ii) the Group has substantially all of the economic benefits from use of the asset through the period of the lease and iii) the Group has the right to direct the use of the asset.

At the commencement date of the lease, the Group recognises a right-ofuse asset and a corresponding lease liability for all lease arrangements in which it is lessee, except for short-term leases (leases with a term of twelve months or less), leases of low value assets and, for contract where the lessee and lessor has right to terminate a lease without permission from the other party with no more than an insignificant penalty. The lease expense of such short-term leases, low value assets leases and cancellable leases, are recognized as an operating expense on a straight-line basis over the term of the lease.

At commencement date, lease liability is measured at the present value of the lease payments to be paid during non-cancellable period of the contract, discounted using the incremental borrowing rate. The right-of-use assets is initially recognized at the amount of the initial measurement of the corresponding lease liability, lease payments made at or before commencement date less any lease incentives received and any initial direct costs.

Subsequently the right-of-use asset is measured at cost less accumulated depreciation and any impairment losses. Lease liability is subsequently measured by increasing the carrying amount to reflect interest on the lease liability (using effective interest rate method) and reducing the carrying amount to reflect the lease payments made. The right-of-use asset and lease liability are also adjusted to reflect any lease modifications or revised in-substance fixed lease payments.

#### As a lessor:

Leases for which the Group is a lessor is classified as finance or operating leases. Whenever the terms of the lease transfer substantially all the risks and rewards of ownership to the lessee, the contract is classified as a finance lease. All other leases are classified as operating leases.

Income from operating leases where the Group is a lessor is recognized as income on a straight-line basis over the lease term unless the receipts are structured to increase in line with expected general inflation to compensate for the expected inflationary cost increases. The respective leased assets are included in the Consolidated Balance Sheet based on their nature. Leases of property, plant and equipment where the Group as a lessor has substantially transferred all the risks and rewards are classified as finance lease. Finance leases are capitalized at the inception of the lease at the fair value of the leased property or, if lower, the present value of the minimum lease payments. The corresponding rent receivables, net of interest income, are included in other financial assets. Each lease receipt is allocated between the asset and interest income. The interest income is recognized in the Consolidated Statement of Profit and Loss over the lease period so as to produce a constant periodic rate of interest on the remaining balance of the asset for each period.

#### 2.13) PROVISION, CONTINGENT LIABILITIES & CONTINGENT ASSETS

Provisions are recognized when the Group has a present obligation, as a result of past events, for which it is probable that an outflow of economic benefits will be required to settle the obligation and a reliable estimate can be made for the amount of the obligation.

If the effect of the time value of money is material, provisions are discounted to reflect its present value using a current pre-tax rate that reflects the current market assessments of the time value of money and the risks specific to the obligation. When discounting is used, the increase in the provision due to the passage of time is recognised as a finance cost.

A contingent liability is a possible obligation that arise from past events whose existence will be confirmed by the occurrence or non-occurrence of one or more uncertain future events beyond the control of the Group or a present obligation that is not recognised because it is probable that an outflow of resources will not be required to settle the obligation. However, if the possibility of outflow of resources, arising out of present obligation, is remote, it is not even disclosed as contingent liability. The Group does not recognize a contingent liability but discloses its existence in the financial statement.

Contingent assets are neither recognized nor disclosed in the financial statements.

# 2.14) IMPAIRMENT OF NON-FINANCIAL ASSETS

At each reporting date, the Group reviews the carrying amounts of its non-financial assets (other than deferred tax assets) to determine whether there is any indication of impairment. If any such indication exists, then the asset's recoverable amount is estimated. For impairment testing, assets are grouped together into the smallest group of assets that generates cash inflows from continuing use that are largely independent of the cash inflows of other assets or Cash generating units ("CGU"). The recoverable



amount of an asset or CGU is the greater of its value in use and its fair value less costs to sell. Value in use is based on the estimated future cash flows, discounted to their present value using a pre-tax discount rate that reflects current market assessments of the time value of money and the risks specific to the asset or CGU. An impairment loss is recognised if the carrying amount of an asset or CGU exceeds its recoverable amount. Impairment losses are recognised in profit or loss. An impairment loss is reversed only to the extent that the asset's carrying amount does not exceed the carrying amount that would have been determined, net of depreciation or amortization, if no impairment loss had been recognized.

# 2.15) EARNINGS PER SHARE

Basic earnings per share are calculated by dividing the net profit for the period attributable to equity shareholders by the weighted-average number of equity shares outstanding during the period. The weighted-average number of equity shares outstanding during the period and for all years presented is adjusted for events such as bonus issue; bonus element in a rights issue to existing shareholders; share split; and reverse share split (consolidation of shares) that have changed the number of equity shares outstanding, without a corresponding change in resources.

For the purpose of calculating diluted earnings per share, the net profit or loss for the period attributable to equity shareholders and the weighted-average number of shares outstanding during the period are adjusted for the effects of all dilutive potential equity shares.

#### 2.16) INVENTORIES

Inventories are valued at lower of cost and estimated net realizable value. Obsolete, defective and unserviceable stocks are provided for. Materials-in-process are valued at raw material cost and estimated cost of conversion. Cost of finished goods includes conversion and other costs incurred in bringing the inventories to their present location and condition

Cost of Inventories is computed on FIFO basis. Goods in transit, if any, are stated at actual cost incurred upto the date of balance sheet.

#### 2.17) BIOLOGICAL ASSETS

Biological assets are measured at fair value less costs to sell, with any change therein recognized in the Statement of Profit and Loss.

# 2.18) FINANCIAL INSTRUMENTS

#### I. FINANCIAL ASSETS

# A) Initial Recognition and Measurement

Financial assets are recognised when the Group becomes a party to the contractual provisions of the instrument. Financial assets which are recognised at fair value through profit and loss (FVTPL), its transaction cost is recognized in the statement of profit and loss. In other cases, the transaction cost is attributed to the acquisition value of the financial asset. Trade receivables and debt securities are initially recognised when they are originated. All other financial assets and financial liabilities are initially recognised when the Group becomes a party to the contractual provisions of the instrument.

#### B) Classification And Subsequent Measurement

- a) Amortized cost: A financial asset is measured at amortized cost if it is held within a business model whose objective is to hold the asset in order to collect contractual cash flows and the contractual terms of the financial asset give rise on specified dates to cash flows that are solely payments of principal and interest on the principal amount outstanding.
- b) Fair value through other comprehensive income (FVOCI): A financial asset is measured at FVTOCI if it is held within a business model whose objective is achieved by both collecting contractual cash flows and selling financial assets and the contractual terms of the financial asset give rise on specified dates to cash flows that are solely payments of principal and interest on the principal amount outstanding.
- c) Fair value through profit and loss (FVTPL): A financial asset which is not classified in any of the above categories are measured at FVTPL.

Financial assets are not reclassified subsequent to their recognition, except if and in the period the Group changes its

business model for managing financial assets.

#### C) Cash and bank balances

- (i) Cash and cash equivalents which includes cash in hand, deposits held at call with banks and other short-term deposits which are readily convertible into known amounts of cash, are subject to an insignificant risk of change in value and have maturities of 3 months or less from the date of such deposits. These balances with banks are unrestricted for withdrawal and usage.
- (ii) Other bank balances which includes balances and deposits with banks that are restricted for withdrawal and usage.

#### D) Equity instruments

All other equity investments are measured at fair value, with value changes recognised in Statement of Profit and Loss, except for those equity investments for which the Group has elected to present the value changes in 'Other Comprehensive Income'.

#### E) Trade receivables and loans

Trade receivables are initially recognised at fair value. Subsequently, these assets are held at amortized cost, using the effective interest rate (EIR) method net of any expected credit losses. The EIR is the rate that discounts estimated future cash income through the expected life of financial instrument.

#### F) Debt Instruments

Debt instruments are initially measured at amortized cost, fair value through other comprehensive income ('FVOCI') or fair value through profit or loss ('FVTPL') till derecognition on the basis of (i) the entity's business model for managing the financial assets and (ii) the contractual cash flow characteristics of the financial asset.

#### G) Impairment of Financial Asset

In accordance with Ind-AS 109, the Group applies Expected Credit Loss (ECL) model for measurement and recognition of impairment loss on the following financial assets and credit risk exposure:

 Financial assets that are debt instruments, and are measured at amortized cost e.g., loans, security deposits, bank deposits and bank balance.

#### b) Trade receivables

The Group follows 'simplified approach' for recognition of impairment loss allowance on trade receivables which do not contain a significant financing component. The application of simplified approach does not require the Group to track changes in credit risk. Rather, it recognizes impairment loss allowance based on lifetime ECLs at each reporting date, right from its initial recognition.

For recognition of impairment loss on other financial assets and risk exposure, the Group determines that whether there has been a significant increase in the credit risk since initial recognition. If credit risk has not increased significantly, 12 months ECL is used to provide for impairment loss. However, if credit risk has increased significantly, lifetime ECL is used. If, in a subsequent period, credit quality of the instrument improves such that there is no longer a significant increase in credit risk since initial recognition, then the entity reverts to recognizing impairment loss allowance based on 12-month ECL.

The impairment losses and reversals are recognised in Statement of Profit and Loss.

#### H) Income recognition

#### Interest income

Interest income is accrued on a time proportion basis, by reference to the principal outstanding and effective interest rate applicable.

#### Dividend income

Dividend income from investments is recognised when the right to receive payment has been established.



#### II. FINANCIAL LIABILITIES

#### A) Initial Recognition and Measurement

Financial liabilities are recognised when the Group becomes a party to the contractual provisions of the instrument. Financial liabilities are initially measured at the amortized cost unless at initial recognition, they are classified as fair value through profit and loss. In case of trade payables, they are initially recognised at fair value and subsequently, these liabilities are held at amortized cost, using the effective interest method.

#### B) Classification And Subsequent Measurement

Financial liabilities are subsequently measured at amortized cost using the EIR method. Financial liabilities carried at fair value through profit or loss are measured at fair value with all changes in fair value recognised in the Statement of Profit and Loss.

#### III. DERECOGNITION OF FINANCIAL INSTRUMENTS

The Group derecognizes a financial asset when the contractual rights to the cash flows from the financial asset expire or it transfers the financial asset and the transfer qualifies for derecognition under Ind AS 109. A financial liability (or a part of a financial liability) is derecognized from the Group's Balance Sheet when the obligation specified in the contract is discharged or cancelled or expires.

#### IV. Offsetting of financial assets and financial liabilities

Financial assets and liabilities are offset and the net amount presented in the statement of financial position when, and only when, the Group has a legal right to offset the amounts and intends either to settle on a net basis or to realize the asset and settle the liability simultaneously.

#### 2.19) DERIVATIVES AND HEDGING ACTIVITIES:

The Group holds derivative financial instruments such as foreign exchange forward, interest rate swaps, currency swaps and currency options to mitigate the risk of changes in exchange rates or interest rate. The counterparty for these contracts is generally a bank.

 Financial assets or financial liabilities, at fair value through profit or loss:

This category has derivative financial assets or liabilities which are not designated as hedges.

Although the Group believes that these derivatives constitute hedges from an economic perspective, they may not qualify for hedge accounting under Ind AS 109, Financial Instruments. Any derivative that is either not designated a hedge, or is so designated but is ineffective as per Ind AS 109, is categorized as a financial asset or financial liability, at fair value through profit or loss.

Derivatives not designated as hedges are recognized initially at fair value and attributable transaction costs are recognized in net profit in the consolidated Statement of Profit and Loss, when incurred. Subsequent to initial recognition, these derivatives are measured at fair value through profit or loss and the resulting gains or losses are included in other income or other expenses. Assets / liabilities in this category are presented as current assets / current liabilities if they are either held for trading or are expected to be realized within 12 months after the Consolidated Balance Sheet date.

#### ii) Cash flow hedge:

The Group designates certain foreign exchange forward and options contracts as cash flow hedges to mitigate the risk of foreign

exchange exposure on firm commitment and highly probable forecast transactions

When a derivative is designated as a cash flow hedging instrument, the effective portion of changes in the fair value of the derivative is recognized in other comprehensive income and accumulated in the cash flow hedging reserve. Any ineffective portion of changes in the fair value of the derivative is recognized immediately in the net profit in the Statement of Profit and Loss. If the hedging instrument no longer meets the criteria for hedge accounting, then hedge accounting is discontinued prospectively. If the hedging instrument expires or is sold, terminated or exercised, the cumulative gain / (loss) on the hedging instrument recognized in cash flow hedging reserve till the period the hedge was effective remains in cash flow hedging reserve until the forecasted transaction occurs. The cumulative gain / (loss) previously recognized in the cash flow hedging reserve is transferred to the Statement of Profit and Loss upon the occurrence of the related forecasted transaction.

If the forecasted transaction is no longer expected to occur, then the amount accumulated in cash flow hedging reserve is reclassified to net profit in the Statement of Profit and Loss.

#### 2.20) SEGMENT REPORTING

Operating segments are reported in a manner consistent with the internal reporting provided to the chief operating decision maker.

#### 2.21) RECENT PRONONCEMENTS:

Ministry of Corporate Affairs ("MCA") notifies new standard or amendments to the existing standards under Companies (Indian Accounting Standards) Rules as issued from time to time. On March 31, 2023, MCA amended the Companies (Indian Accounting Standards) Rules, 2015 by issuing the Companies (Indian Accounting Standards) Amendment Rules, 2023, applicable from April 1, 2023, as below:

#### Ind AS 1 - Presentation of Financial Statements:

The amendments require entities to disclose their material accounting policies rather than their significant accounting policies. Accounting policy information, together with other information, is material when it can reasonably be expected to influence decisions of primary users of general-purpose financial statements. The Group does not expect this amendment to have any significant impact in its financial statements.

# Ind AS 8 – Accounting Policies, Changes in Accounting Estimates and Errors

This amendment has introduced a definition of 'accounting estimates' and included amendments to Ind AS 8 to help entities distinguish changes in accounting policies from changes in accounting estimates. Under the new definition, accounting estimates are "monetary amounts in financial statements that are subject to measurement uncertainty". Entities develop accounting estimates if accounting policies require items in financial statements to be measured in a way that involves measurement uncertainty. The Group does not expect this amendment to have any significant impact in its financial statements.

#### Ind AS 12 - Income Taxes

The amendments clarify how companies account for deferred tax on transactions such as leases and decommissioning obligations. The amendment narrows the scope of the recognition exemption in paragraphs 15 and 24 of Ind AS 12 (recognition exemption) so that it no longer applies to transactions that, on initial recognition, give rise to equal taxable and deductible temporary differences. The Group does not expect this amendment to have any significant impact in its financial statements.



#### NOTE 3A: PROPERTY, PLANT AND EQUIPMENT

(Amount in ₹ Lakhs)

PARTICULARS	Gross carrying value as at 1st April 2022	Additions	Disposals	Gross carrying value as at 31st March 2023	Accumulated Depreciation as at 1st April 2022	Depreciation	Accumulated Depreciation on disposals	Accumulated Depreciation as at 31st March 2023	Net Carrying Value as at 31st March 2023
Property, plant & equipment									
Land	827.70	0.00	0.00	827.70	0.00	0.00	0.00	0.00	827.70
Building	876.23	0.00	855.80	20.43	199.30	26.40	218.64	7.06	13.37
Residential flats	15.83	0.00	0.00	15.83	2.09	0.35	0.00	2.44	13.39
Plant and machineries	880.83	370.75	5.35	1246.23	274.24	66.32	1.98	338.58	907.65
Moulds and dies	158.58	8.43	0.00	167.01	101.70	13.75	0.00	115.45	51.56
Furniture and fixtures	101.06	14.27	0.00	115.33	57.64	9.46	0.00	67.10	48.23
Office equipments	31.37	8.52	0.55	39.34	23.31	4.33	0.50	27.14	12.20
Vehicles	294.50	0.00	0.00	294.50	41.34	36.01	0.00	77.35	217.15
Computers	27.54	11.55	0.00	39.09	17.67	3.51	0.00	21.18	17.91
Factory / other equipments	79.08	15.66	0.00	94.74	34.91	7.93	0.00	42.84	51.90
Total as at 31.03.2023	3292.72	429.18	861.70	2860.20	752.20	168.06	221.12	699.14	2161.06

PARTICULARS	Gross carrying value as at 1st April 2021	Additions	Disposals	Gross carrying value as at 31st March 2022	Accumulated Depreciation as at 1st April 2021	Depreciation	Accumulated Depreciation on disposals	Accumulated Depreciation as at 31st March 2022	Net Carrying Value as at 31st March 2022
Property, plant & equipment									
Land	583.64	244.06	0.00	827.70	0.00	0.00	0.00	0.00	827.70
Building	890.91	0.00	14.68	876.23	178.88	34.68	14.26	199.30	676.93
Residential flats	15.83	0.00	0.00	15.83	1.74	0.35	0.00	2.09	13.74
Plant and machineries	713.66	221.08	53.91	880.83	238.38	58.94	23.08	274.24	606.59
Moulds and dies	171.47	1.40	14.29	158.58	94.38	17.08	9.76	101.70	56.88
Furniture and fixtures	101.06	0.00	0.00	101.06	47.58	10.06	0.00	57.64	43.42
Office equipments	33.35	2.68	4.66	31.37	22.71	4.35	3.75	23.31	8.06
Vehicles	113.96	246.86	66.32	294.50	48.57	23.86	31.09	41.34	253.16
Computers	25.08	6.43	3.97	27.54	19.36	2.17	3.86	17.67	9.87
Factory equipments	78.42	6.43	5.77	79.08	31.02	7.94	4.05	34.91	44.17
Total as at 31.03.2022	2727.38	728.94	163.60	3292.72	682.62	159.43	89.85	752.20	2540.52

- 3A(i) Cost of factory building include ₹ 0.01 Lakhs (P.Y. ₹ 0.01 Lakhs) being cost of shares in the Kandivali Co-operative Industrial Estate Limited.
- 3A(ii) Disposal of factory building represents surrender of building structure to the lessor on termination of lease on payment of compensation.
- Property, plant and equipment are hypothecated /mortgaged against borrowings refer note 18 and 22.

  3A(iv) Factory buildings includes part of premises at Kandivali (W) (value for the same not acertainable) given on operating lease for certain period during the year.
- 3A (v) The title deeds of all the immoveable properties (other than properties where the company is lessee and lease agreements are duly executed in favour of the lessee) disclosed in the financial statements included under Property plant & equipment are held in the name of the Company except in the case of a plot of land purchased during the financial year 2016-17 by the Company as detailed below:

Description of the property	Gross Carrying Value (₹ in lakhs)	Held in the name of	Whether promoter, director or their relative or employee	Period held - Indicate range where appropriate	Reason for not being held in the name of the Company.
A plot of land situated at S. No. 61, H. No. 1 Part at Village- Kaman, Taluka -Vasai District - Palghar (MS)	14.50	Mrs. Nayana Anant Gangda     Mrs. Vimal Jagdish Ghatal     Ms. Hemangi Jagdish Ghatal     Mr. Tejas Jagdish Ghatal	No	6 years 3 months	The plot was purchased by Holding Company from persons belonging to tribal communities by executing the Memorandum of Understanding which can be transferred/registered in the name of Holding Company only after getting the permission from Collector. The Holding Company is in process of getting the said permission from the Collector.



#### NOTE 3B: RIGHT-OF-USE ASSET

(Amount in ₹ Lakhs)

PARTICULARS	Gross carrying value as at 1st April 2022	Additions	Disposals	Gross carrying value as at 31st March 2023	Accumulated Depreciation as at 1st April 2022	'	Accumulated Depreciation on disposals	Accumulated Depreciation as at 31st March 2023	
Factory Buildings	0.00	813.79	0.00	813.79	0.00	43.58	0.00	43.58	770.21
Leasehold land	799.98	0.00	799.98	0.00	28.59	35.34	63.93	0.00	0.00
Total as at 31.03.2023	799.98	813.79	799.98	813.79	28.59	78.92	63.93	43.58	770.21

PARTICULARS	Gross carrying value as at 1st April 2021	Additions	Disposals	Gross carrying value as at 31st March 2022	Accumulated Depreciation as at 1st April 2021		Accumulated Depreciation on disposals	Accumulated Depreciation as at 31st March 2022	, ,
Leasehold land	10.77	789.21	0.00	799.98	1.11	27.48	0.00	28.59	771.39
Total as at 31.03.2022	10.77	789.21	0.00	799.98	1.11	27.48	0.00	28.59	771.39

<sup>3</sup>B(i) The aggregate depreciation expense on right-of-use asset is included under depreciation and amortisation expense in the Statement of Profit and Loss.

# NOTE 3C: CAPITAL WORK-IN-PROGRESS

(Amount in ₹ Lakhs)

PARTICULARS	Net Carrying Value as at 31st March 2023	Net Carrying Value as at 31st March 2022
Capital work-in-progress		
Office Building	3.04	0.00
Total as at 31.03.2023	3.04	0.00

# **CWIP AGEING SCHEDULE**

		Amount in CW	IP for a period o	f	Total
CWIP	Less than 1 year	1-2 yeasrs	2-3 years	More than 3 years	
Project in progress	3.04	0.00	0.00	0.00	3.04
Project temporarily suspended	0.00	0.00	0.00	0.00	0.00

# NOTE 3D: INTANGIBLE ASSETS

(Amount in ₹ Lakhs)

								(7 1110	uni in Cakina)
PARTICULARS	Gross carrying value as at 1 <sup>st</sup> April 2022	Additions	Disposals	Gross carrying value as at 31 <sup>st</sup> March 2023	Accumulated Amortization as at 1st April 2022	Amortization	Accumulated Amortization on disposals	Accumulated Amortization as at 31st March 2023	Net Carrying Value as at 31st March 2023
Intangible assets									
Computer software - acquired	8.88	4.41	0.00	13.29	6.65	1.52	0.00	8.17	5.12
Total as at 31.03.2023	8.88	4.41	0.00	13.29	6.65	1.52	0.00	8.17	5.12
PARTICULARS	Gross carrying value as at 1st	Additions	Disposals	Gross carrying value as at	Accumulated Amortization as at 1st April	Amortization	Accumulated Amortization on disposals	Accumulated Amortization as at 31st	, , ,

PARTICULARS	Gross carrying value as at 1 <sup>st</sup> April 2021	Additions	Disposals	Gross carrying value as at 31st March 2022	Accumulated Amortization as at 1st April 2021	Amortization	Accumulated Amortization on disposals	Accumulated Amortization as at 31 <sup>st</sup> March 2022	, , ,
Intangible assets									
Computer software - acquired	7.26	2.18	0.56	8.88	6.20	0.69	0.24	6.65	2.23
Total as at 31.03.2022	7.26	2.18	0.56	8.88	6.20	0.69	0.24	6.65	2.23



Particulars		As at 31.03.2023 Amount		(Amount in ₹ Lakhs) As at 31.03.2022 Amount
NOTE 4: NON-CURRENT LOANS				
Loans considered good-Unsecured				
Loan to employees		3.46		4.85
Total		3.46		4.85
NOTE 5: OTHER NON-CURRENT FINANCIAL ASSETS				
Security deposits		43.26		15.55
Lease deposits *		68.28		0.00
Interest accrued on lease deposit		1.74		0.00
Bank deposits with more than 12 months maturity **		100.00		0.00
Total		213.28		15.55
* Lease deposits include ₹ 62.20 Lakhs given to related party refer note 44(II) ** Fixed deposits with banks held as margin money for overdraft against fixed de	eposits			
NOTE 6: INCOME TAX ASSETS (NET)				
Taxes paid/adjustments during the year		337.19		(0.01)
Opening balance	0.00		(0.01)	
Add: Current tax payable for the year	321.97	321.97	0.00	(0.01)
Total		15.22		0.00
NOTE 7: OTHER NON-CURRENT ASSETS Unsecured, considered good				
Capital advances (Refer note 38(d))		110.77		110.00
Prepaid expenses		2.04		3.02
Total		112.81		113.02
NOTE & INVENTORIES				
NOTE 8: INVENTORIES		4520.04		1200.07
Raw Materials and components including packing materials*		1528.04 546.89		1308.07 433.18
Work in progress Finished goods		143.45		59.18
Stores and spares		73.91		0.57
Total		2292.29		1801.00
Refer note 2.16 for mode of valuaion of inventories				
* Includes stock in transit		40.78		81.79
modues stock in transit				
NOTE 9: CURRENT INVESTMENTS	Numbers	Amount	Numbers	Amount
Investments measured at fair value through Profit & Loss In equity shares (Quoted)				
Infosys Limited of face value of ₹ 5 each share	5	0.07	5	0.10
In mutual funds (Unquoted)	_		-	
SBI Liquid Fund Regular Growth of face value of ₹ 1000/- each unit	0.00	0.00	788.21	26.09
UTI Liquid Cash Plan-Regular Plan-Growth of face value of ₹ 1000/- each unit	0.00	0.00	723.84	25.09
ICICI Prudential Banking and PSU Debt Fund - Growth of face value of ₹ 10/- each unit	0.00	0.00	96120.57	25.10
Investments measured at Amortized cost Investment in debentures				
Unquoted, fully paid up				
Reliance Capital Limited (face value of ₹ 1 Lakh each debenture)	25	31.12	0	31.12
		31.19		107.50
Less: Allowance for impairment in value of investment in debentures				
Reliance Capital Limited		31.12		24.87
Total		0.07		82.63
Total		0.07		82.63



Particulars  NOTE 9: CURRENT INVESTMENTS (Continued)	As at 31.03.2023 Amount	(Amount in ₹ Lakhs) As at 31.03.2022 Amount
Aggregate amount of quoted investments	0.07	0.10
Market Value of quoted investments	0.07	0.10
Aggregate amount of Unquoted Investments	31.12	107.40
Aggregate provision for diminution in the value of Investments	31.12	24.87
NOTE 10: TRADE RECEIVABLES		
Trade receivable considered good - Unsecured	594.75	278.94
Total	594.75	278.94

Trade receivables ageing schedules for the year ended 31st March, 2023 and 31st March 2022

(Amount in ₹ Lakhs)

Particulars	Not due	Outstanding for following periods from due date of payment					Total
		Less than 6 months	6 months - 1 year	1-2 years	2-3 years	More than 3 years	
i) Undisputed Trade receivable - considered good	388.29	206.46	0.00	0.00	0.00	0.00	594.75
	236.80	42.14	0.00	0.00	0.00	0.00	278.94
ii) Disputed Trade receivable - considered good	0.00	0.00	0.00	0.00	0.00	0.00	0.00
	0.00	0.00	0.00	0.00	0.00	0.00	0.00
Total	388.29	206.46	0.00	0.00	0.00	0.00	594.75
	236.80	42.14	0.00	0.00	0.00	0.00	278.94

Figures in italic represent the figures for previous year

rigaree in hane represent the figures for provided year				
				(Amount in ₹ Lakhs)
Particulars		As at 31.03.2023		As at 31.03.2022
NOTE 11: CASH AND CASH EQUIVALENTS				
Balances with banks				
In cash credit account		163.96		139.81
In current accounts		5.93		4.31
Cash on hand		0.61		2.32
Total		170.50		146.44
NOTE 12: BANK BALANCES OTHER THAN CASH AND CASH EQUIVA	ALENTS			
Other bank balances:				
In fixed deposit account with maturity less than 12 months		75.00		1185.00
Fixed deposits with banks held as margin money for letter of credit issued				
With maturity period less than 12 months*		1225.00		215.00
With maturity period more than 12 months	100.00		0.00	
Less: Amount disclosed under other non current assets	100.00	0.00	0.00	0.00
Total		1300.00		1400.00
*Details of lien on fixed deposit as under:				
Lien for margin money for letter of credit issued		161.16		138.26
Lien for overdraft against fixed deposits		35.42		0.00
NOTE 13: CURRENT LOANS				
Loans considered good -Unsecured				
Loan to employees		2.32		3.31
Total		2.32		3.31
NOTE 14: OTHER CURRENT FINANCIAL ASSETS				
Security deposits		0.15		0.00
Interest accrued on deposits		11.87		9.53
Other financial assets		0.24		0.24
Total		12.26		9.77



				(Amount in ₹ Lakhs)
Particulars		As at 31.03.2023		As at 31.03.2022
	Numbers	Amount	Numbers	Amount
NOTE 15: OTHER CURRENT ASSETS				
Unsecured, considered good				
Advances to suppliers		99.90		61.31
GST input credit receivable		15.98		26.07
Export benefit receivable		0.06		2.24
Export Benefits in Duty Credit Scrips receivable		0.95		3.02
Prepaid expenses		49.58		38.18
Other receivables Total		0.00		1.54 132.36
Iotai		166.47		132.30
NOTE 16: EQUITY SHARE CAPITAL				
Authorised				
Equity shares of ₹ 10/- each	15000000	1500.00	15000000	1500.00
Total		1500.00		1500.00
Issued, subscribed and paid-up				
Equity shares of ₹ 10/- each fully paid up	11160000	1116.00	11160000	1116.00
Less: calls in arrears by others		0.09		0.09
Total		1115.91		1115.91

# a. Reconciliation of number of equity shares outstanding at the beginning and at the end of the year:

Particulars	Numbers	Amount	Numbers	Amount
At the beginning of the year	11160000	1116.00	11160000	1116.00
At the end of the year	11160000	1116.00	11160000	1116.00

b. The Holding company has issued only one class of equity shares having a par value of ₹ 10/- per share. Each shareholder is entitled to one vote per share. The dividend proposed by the board of directors is subject to the approval of shareholders, except in case of interim dividend. In the event of liquidation, the equity shareholders are eligible to receive the remaining assets of the company, after distribution of preferential amounts, in proportion of their shareholding.

## c. Shareholders holding more than 5% of share capital at the end of the year :

Na	me of shareholders	Numbers	% of Holding	Numbers	% of Holding
1	Shri Kishore Chand Talwar	5325446	47.72	5325446	47.72
2	Smt. Sharda Talwar	1926400	17.26	1926400	17.26
3	Smt. Sangeetha S	585000	5.24	585000	5.24

# d. Shareholding of promoters

## Share held by promoters as at 31st March 2023

Sr. No	Promoters name	No. of Shares	% of total shares	% Change during the year
1	Shri Kishore Chand Talwar	5325446	47.72	0.00
2	Smt. Sharda Talwar	1926400	17.26	0.00
3	Nainy Kunal Tanna	362200	3.25	0.00
4	Kundan Talwar	180000	1.61	0.00



				(Amount in ₹ Lakhs)
Particulars		As at 31.03.2023		As at 31.03.2022
NOTE 17: OTHER EQUITY				
Securities Premium Reserve				
Balance at the beginning and at the end of the year		292.28		292.28
Retained Earnings				
Balance at the beginning of the year	3630.27		2718.45	
Add : Profit (loss) after tax for the year	635.11		911.82	
Balance at the end of the year		4265.38		3630.27
Other Comprehensive income				
Balance at the beginning of the year	2.54		4.18	
Add: Movement in OCI (Net) during the year	(0.81)		(1.64)	
Balance at the end of the year		1.73		2.54
Total		4559.39		3925.09
NOTE 18: NON-CURRENT BORROWINGS				
Secured loans:				
Term loans				
From bank		36.71		50.15
Total		36.71		50.15

#### a) Secured Loans:

#### (I) Terms of repayment of vehicle loan from HDFC Bank Ltd.

Vehicle Loan from HDFC Bank was sanctioned on 25th August 2021 at an interest rate of 7.10% p.a. repayable in 60 monthly installments of ₹ 1.38 lakhs commencing from 5th September 2021. As on reporting date, It carries an interest rate of 7.10% p.a, and repayable in 41 monthly installement of ₹ 1.38 lakhs each from the reporting date.

#### (II) Nature of security:

Vehicle loan from HDFC Bank is secured by hypothecation of specific vehicle acquired from the loan.

- ) The Holding Company has not defaulted in repayment of loans and other borrowings and payment of interest thereon.
- c) The Holding Company has utilized the borrowings from banks for the specific purpose for which it was taken.

# NOTE 19: NON-CURRENT LEASE LIABILITIES

Lease liability Total	600.68 600.68	764.32 764.32
Iotal		
NOTE 20: NON-CURRENT PROVISIONS		
Provision for employees benefits (Refer note 40)	25.91	21.18
Total	25.91	21.18

# NOTE 21: INCOME TAX

A) The reconciliation of estimated income tax expense at Indian statutory income tax rate to income tax expense reported in statement of profit and loss is as follows:

(Amount in ₹ Lakhs)

Particulars	For the year end	
raruculars	31.03.2023	31.03.2022
Profit before Tax	858.16	1,223.21
Enacted tax rate	25.168%	25.168%
Expected income tax expense at statutory income tax rate	215.98	307.86
Tax on Income exempt from tax/Items not deductible (net)	5.58	4.03
Adjustment for deferred tax of prior periods	0.00	(3.54)
Tax in respect of earlier years	(0.25)	0.50
Others	1.74	2.54
Tax expense as reported	223.05	311.39



#### B) Deferred tax liabilities (net)

(Amount in ₹ Lakhs)

Particulars	As at 31.03.2023	As at 31.03.2022
Deferred tax liabilities	52.53	151.04
Deferred tax assets	13.13	12.69
Total	39.40	138.35

#### The movement in deferred tax assets and liabilities during the year ended March 31, 2023 and March 31, 2022:

Particulars	As at 31.03.2021 Deferred Tax Liabilities/(Asset)	Charge/(Credit) in statement of Profit and Loss	As at 31.03.2022 Deferred Tax Liabilities/(Asset)	Charge/(Credit) in statement of Profit and Loss	As at 31.03.2023 Deferred Tax Liabilities/(Asset)
Depreciation	116.19	34.78	150.97	(98.44)	52.53
Income Taxable in the year of realisation	0.00	0.07	0.07	(0.07)	0.00
Expenses allowed in the year of payment*	(7.05)	(5.64)	(12.69)	(0.44)	(13.13)

Note: Deferred tax assets have not been recognised in respect of the provision for dimunition in the value of investment of holding company and the losses of the subsidiary company, in absence of convincing evidence that future taxable profit will be available against which the holding company and subsidiary company respectively can use these assets.

		(Amount in ₹ Lakhs)
Particulars	As at 31.03.2023	As at 31.03.2022
NOTE 22: CURRENT BORROWINGS		
Secured loans:		
Working capital loans		
From a bank	0.00	0.00
Current maturities of long term borrowings (Refer note 18)	13.45	12.53
Overdraft aginst fixed deposits		
From a bank	35.42	0.00
Unsecured loans:		
Suppliers credit in foreign currency		
From banks	423.18	412.08
Current maturities of long term borrowings (Refer note 18)	0.00	156.06
Loan from a director *	25.00	0.00
Total	497.05	580.67
* Interest free		

#### a) Secured Loans:

#### I Nature of security:

- (i) Working capital loans including the non fund based facilities from HDFC Bank Limited are :
  - (a) primarily secured by hypothecation of stocks and book debts of the Holding Company;
  - (b) further collaterally secured by way of equitable mortgage of land and building at Plot No. 92-D, Government Industrial Estate, Charkop, Kandivali (W), Mumbai 400067;
  - (c) also personally guaranteed by Chairman & Managing Director, Wholetime Director and one relative of the Chairman & Managing Director of the Holding Company i.e Smt. Sharda Talwar.
  - (ii) Overdraft against the fixed deposits are secured by lien on the fixed deposits.
- If The Holding Company has borrowed money from bank on the basis of security of current assets and the quarterly statements of current assets filed by the Holding Company with the Bank are materially in agreement with the books of accounts.
- b) The Holding Company has not defaulted in repayment of loans and other borrowings and payment of interest thereon.
- c) The Holding Company has utilized the borrowings from banks for the specific purpose for which it was taken.

		(Amount in ₹ Lakhs)
Particulars	As at 31.03.2023	As at 31.03.2022
NOTE 23: CURRENT LEASE LIABILITIES		
Current maturities of leased liabilities	138.11	19.14
Total	138.11	19.14
NOTE 24: TRADE PAYABLES		
Total outstanding dues of micro enterprises and small enterprises (Refer note 46)	0.48	0.00
Total outstanding dues of creditors other than micro enterprises and small enterprises*	470.55	455.24
Total	471.03	455.24
* Other trade payables include acceptances	0.00	0.00



Trade payables ageing schedule for the year ended 31st March, 2023 and 31st March 2022

(Amount in ₹ Lakhs)

Particulars	Not due	Outstanding for following periods from due date of payment				
		Less than 1 year	1-2 years	2-3 years	More than 3 years	Total
i) Undisputed Trade Payables -MSME	0.48	0.00	0.00	0.00	0.00	0.48
	0.00	0.00	0.00	0.00	0.00	0.00
ii) Undisputed Trade Payables - Others	326.31	144.15	0.00	0.09	0.00	470.55
	365.38	89.77	0.09	0.00	0.00	455.24
Total	326.79	144.15	0.09	0.09	0.00	471.03
	365.38	89.77	0.09	0.00	0.00	455.24

Figures in italics represents the figures for previous year

		(Amount in ₹ Lakhs)
Particulars	As at 31.03.2023	As at 31.03.2022
NOTE 25: OTHER CURRENT FINANCIAL LIABILITIES		
Interest accrued but not due	5.47	1.83
Security deposits	0.00	7.00
Creditors for capital expenditure*	3.56	2.92
Accrued expenses	101.77	62.64
Total	110.80	74.39
*Includes micro and small enterprises (Refer note 46)	0.00	0.00
NOTE 26: OTHER CURRENT LIABILITIES		
Advances from customers	185.09	116.26
Statutory dues	31.60	25.38
Total	<u>216.69</u>	<u>141.64</u>
NOTE 27: CURRENT PROVISIONS		
Provision for employees benefits (Refer note 40)	11.18	10.53
Total	<u>11.18</u>	10.53
NOTE 28: CURRENT INCOME-TAX LIABILITIES (NET)		
Provision for current tax (Net of advance tax ₹ Nil P.Y. ₹ 275.72 lakhs)	0.00	5.40
Total	0.00	5.40



		(Amount in ₹Lakhs)
Particulars	For the year ended 31.03.20	(Amount in ₹ Lakhs) Por the year ended 31.03.2022
NOTE 29: REVENUE FROM OPERATIONS	, <b>,</b>	
Sale of products	8824.	7100.38
Other operating revenue		
Scrap sales	7.55	0.00
Export incentives	14.62	6.78
	22.	6.78
Total	8846.	<u>7107.16</u>
Sale of products (Categories wise)		
Instrument cooling fans	5488.	<b>63</b> 4473.25
Shaded pole motors	3007.	<b>54</b> 2362.25
Components	328.	<b>47</b> 264.88
Sale of Products (Geography wise)		
Domestic	7307.	<b>16</b> 5583.60
Export	1517.	<b>48</b> 1516.78
Revenue based on timing of recognition		
Revenue recognition at a point in time	8824.	7100.38
Revenue recognition over period of time	0.	0.00
Reconciliation of revenue recognised with contract price		
Contract price	8849.	<b>98</b> 7105.58
Less: Discount	0.	0.00
Less: Sales return	<u>25.</u>	<u>5.20</u>
Revenue from operations	8824.	<b>64</b> 7100.38
NOTE 30: OTHER INCOME		
Interest Income : On fixed deposits with banks	72.56	54.54
On security deposits	1.25	0.55
On staff loans	1.26	0.84
On delay payment by customers	0.00	0.09
On unwinding of discount on lease deposit	<u>1.74</u> 76.	<u>0.00</u> 81 56.02
Profit on sale of investments		38 1.28
Loss/(Gain) on investments carried at fair value through Profit & Loss	0.	0.32
Gain/(Loss) on investments carried at amortised cost		3.58
Rental Income (Refer note 45) Insurance claim received	10. 0	<b>80</b> 19.67 <b>00</b> 1.56
Allowances for impairment in value of investment in debentures no longer required		9.78
Dividend received		0.00
Net gain on exchange rate fluctuations		15.03
Sundry balances written back/off (net) Gain on termination of lease	3. 33.	<b>02</b> 0.41 <b>21</b> 0.00
Total	124.	
NOTE 31: COST OF MATERIALS CONSUMED*		<del></del>
(Raw materials and components including packing materials)		
Opening stock	1308.	1091.14
Add : Cost of purchases	5681.	<b>08</b> 4187.68
Less: Closing stock	1528.	
Total	5461.	<u>3970.75</u>
*Cost of materials consumed	962.	<b>42</b> 711.34
Aluminium ingots Aluminium sheets	962. 114.	
Ball bearings	103.	
Brass Insert	236.	
Copper wires	1040.	<b>95</b> 666.35
Plastic powders	364.	
Rotor lamination	376.	
Stator lamination	926. 1335	
Others	1335.	T1/5.38



Particulars	For the year end	od 31 03 2023	(Amo	ount in ₹ Lakhs)
NOTE 32: CHANGES IN INVENTORIES OF FINISHED GOODS AND WORK IN PROGRESS	Tor the year cha	cu 01.00.2020	i of the year en	ucu 01.00.2022
Opening stocks:				
Finished goods	59.18		144.77	
Work in progress	433.18		441.91	
Work in progress	400110	492.36		586.68
Less:Closing stocks:				
Finished goods	143.45		59.18	
Work in progress	546.89		433.18	
		690.34		492.36
Total		(197.98)		94.32
NOTE 33: EMPLOYEE BENEFITS EXPENSE				
Salaries and wages		539.51		469.50
Contribution to provident and other funds		15.29		13.13
Staff welfare expenses		65.59		48.28
Total		620.39		530.91
NOTE 34: FINANCE COSTS				
Interest expense on:				
Borrowings		27.93		7.43
Lease liability		67.43		33.41
Others		4.21		5.18
Other Borrowing Costs		28.05		21.77
Net loss(gain) on foreign currency transactions		33.32		20.88
Total		160.94		88.67
NOTE 35: OTHER EXPENSES				
Manufacturing expenses				
Consumption of stores and spares		22.65		31.52
Processing and labour charges		824.19		730.28
Power and fuel		224.43		163.87
Repairs to :				
factory buildings	19.73		6.97	
machineries	35.81		22.05	
mould & dies	23.16		13.19	
others	72.36	151.06	19.55	61.76
Inward transportation and freight		5.24		3.13
Administrative and other expenses				
Auditors' remuneration (Refer note 39)		10.60		10.19
Communication expenses		12.40		8.60
Directors' sitting fees		1.80		2.00
Electricity expenses		5.14		4.52
Insurance		11.42		9.75
Loss on sale of property plant and equipments		1.00		26.71
Loss/(Gain) on investments carried at fair value through Profit & Loss		0.02		0.00
Professional charges		38.83		21.04
Repairs and maintenance		21.19		14.82
Rates and taxes		7.75		10.90
Travelling and conveyance		73.54		51.68
Contribution for CSR Expenditure		15.00		11.00
Net loss(gain) on foreign currency transactions		15.55		0.00
Miscellaneous expenses		88.68		73.62
Selling and distribution expenses				
Advertisement and business promotion		26.44		13.44
Outward transportation and freight		24.58		8.70
Total		<u>1581.51</u>		1257.53



(Amount in ₹ Lakhs)

Particula	ars	For the year end	ed 31.03.2023	For the year of	ended 31.03.2022
NOTE 3	6: EXCEPTIONAL ITEMS				
	n compensation received for structure/factory building at lement (Refer note 48 (a))	eased land on termination of lease	232.15		0.00
Allowand	ce for impairment in value of investment in debentures (Refer no	ote 9 and 48(b))	6.25		0.00
Profit on	sale of industrial premises (Refer note 48(c)		0.00		(138.18)
Total			238.40		(138.18)
			2022-2023		2021-2022
NOTE 3	7: EARNING PER EQUITY SHARE				
Net profi	it / (loss) after tax	₹ in Lakhs	635.11		911.82
Weighted	d average number of shares	Numbers in Lakhs	111.60		111.60
Basic ea	arnings per share	₹	5.69		8.17
Diluted e	earnings per share	₹	5.69		8.17
Particula	ars		,	As at 31.03.2023	As at 31.03.2022
NOTE 3	8: CONTINGENT LIABILITIES AND COMMITMENTS (TO T	HE EXTENT NOT PROVIDED FOR)			
(i) Co	ontingent liabilities:				
(a)	Letter of credit issued by the bankers of the Group			123.64	343.90
(b)	Bonds/Undertakings given under duty exemption under advance	e licence scheme pending fulfilment of export of	obligation.	1470.00	920.00
(c)	Bonds/Undertakings given under duty exemption under EPCG I	icence scheme pending fulfilment of export ob	ligation.	21.00	32.00
(d)	the sale of Land & Building situated at Plot No A-7, Arol Indust Mumbai 400093 ("Premises") where the Holding Company de consideration of ₹1100/- lakhs for the said premises. The e-auc Liquidator of Shrenuj & Co. Ltd. Certain dispute arose on according the premises which has been now been decided in favour of the Company was also the Respondent No. 2. The Holding Compa and have approached to the Hon'ble NCLT to direct the Liqui upon payment of balance consideration of ₹ 990.00 lakhs with 2022 till the date of handing over the possession. Schedule 1 Process) Regulations 2016 mandates payment of the interest thas contested to pay before Hon'ble NCLT, Mumbai. The matter	rial Area, Vill- Mulgaon, MIDC Road No.5, And clared successful bidder for the said E-Auctication was carried out by Mr. Brijendra Kumar unt of alleged tenancy rights claimed by the Care Liquidator by the Hon'ble NCLAT, in which they is in process of taking the possession of the dator to hand over the vacant and peaceful hout charging the interest for the period from of Insolvency and Bankruptcy Board of India (at the rate of 12% for 90 days, which Holding	theri (East) on at a full Mishra, the locupant of the Holding e premises possession in 13th April (Liquidation of Company		
	ontingent commitments			***	
(a)	Estimated amount of contracts remaining to be executed on cap	oral account and not provided for (net of advar	nces).	990.00	990.00
				,	Amount in ₹ Lakhs)
NOTE 2	9: PAYMENT TO AUDITORS*			2022-23	2021-22
	y audit fees			5.25	3.75
Tax audi				4.00	3.50
Certificat	tion work			1.13	2.63
Out of po	ocket expenses			0.22	0.31
				10.60	10.19

# NOTE 40: EMPLOYEE BENEFITS EXPENSE

\*excluding GST wherever input tax credit taken

The disclosures required under Indian Accounting Standard 19 "Employee Benefits" are given below:

# Defined contribution plan

The Group makes contributions, determined as a specified percentage of employee salaries, in respect of qualifying employees towards Provident Fund, which is a defined contribution plan. The Group has no obligations other than to make the specified contributions. The contributions are charged to the Statement of Profit and Loss as they accrue.

(Amount in ₹ Lakhs)

2022-23 2021-22 Contribution to defined contribution plan recognised, charged off for the year, are as under: Employer's contribution to provident fund 12.18 9.93

# (b) Defined benefit plan:

#### Gratuity:

The Group provides for gratuity for employees as per the Payment of Gratuity Act, 1972. Employees who are in continuous service for a period of 5 years are eligible to gratuity at the rate of fifteen days wages for every completed year of service or part thereof in excess of six months, based on the rate of wages last drawn by the employee.



The employee's gratuity scheme is non -fund based. The present value of obligation is determined based on actuarial valuation using the Projected Unit Credit Method, which recognizes each period of service as giving rise to additional unit of employee benefit entitlement and measures each unit separately to build up the final obligation.

Based on the actuarial valuation obtained in this respect, the following table sets out the details of the employee benefit obligation as at balance sheet date.

			(Amount in ₹ Lakhs)
		2022-23	2021-22
I)	Reconciliation of defined benefit obligation		
	Present value of defined benefit obligation at start of year	31.71	25.72
	Recognised in Statement of Profit and Loss		
	Current service cost	3.49	2.93
	Interest cost	2.21	1.69
	Benefits paid	1.40	0.82
	Recognised in Other Comprehensive Income -Actuarial (gains)/losses on obligations		
	Remeasurements - due to demographic assumptions	0.00	0.00
	Remeasurements - due to financial assumptions	2.28	(0.95)
	Remeasurements - due to experience adjustments	(1.20)	3.14
	Past service cost	0.00	0.00
	Present value of defined benefit obligation at end of the year	37.09	31.71
II)	Net liability / (asset) recognised in the balance sheet		
	Present value of defined benefit obligation	37.09	31.71
	Fair value of plan assets	0.00	0.00
	Net liability / (asset)	37.09	31.71
	Effect of asset ceiling / onerous liabilities	0.00	0.00
	Liability / (asset) recognised in the balance sheet	37.09	31.71
	Of which short term defined benefit obligation at end of the year	11.18	10.53
III)	Expenses recognized during the year		
	Current service cost	3.49	2.93
	Interest cost	2.21	1.69
	Defined benefit cost included in Statement of profit and loss	5.70	4.62
	Remeasurements of the net defined benefit plans-Actuarial (gains)/losses on obligations	1.08	2.19
	Defined benefit cost included in Other Comprehensive Income	1.08	2.19
n.o	Total defined benefit recognized in Statement of profit & loss and Other Comprehensive Income	6.79	6.81
IV)	Actuarial assumptions Salary growth rate	5.00%	4.00%
	Discount rate	7.35%	7.13%
	Withdrawal rate	1% to 3%	1% to 3%
	Mortality Rate (as % of IALM 2012-14 Ult. Mortality Table)	100%	100%
	Normal retairement age	58 years	58 years
	Adjusted average future service	15 Years	13 years
V)	Bifurcation of present value of defined benefit obligations		
	Current liabilities	11.18	10.53
	Non current liabilities	25.91	21.18
	Total	37.09	31.71

#### VI) Sensitivity Analysiss

Discount Rate, Salary Escalation Rate and Withdrawal Rate are significant actuarial assumptions. The change in the Present Value of Defined Benefit Obligation for a change of 100 Basis Points from the assumed assumption is given below:

(Amount in ₹ Lakhs)

Assumption	Change in assumption	Denfined benfit obligations as on 31.03.2023	% Change	Denfined benfit obligations as on 31.03.2022	% Change
Salary rate	Increase by 1%	40.23	8.5%	34.32	8.3%
	Decrease by 1%	34.31	-7.5%	29.44	-7.1%
Withdrawal rate	Increase by 1%	37.61	1.4%	32.31	1.9%
	Decrease by 1%	36.50	-1.6%	31.01	-2.2%
Discount rate	Increase by 1%	34.62	-6.7%	29.73	-6.2%
	Decrease by 1%	40.01	7.9%	34.03	7.3%



VII) The Group's philosophy is to not to externally fund these liabilities but instead create an accounting provisions in its books of accounts and pay the gratuity to its employees directly from its own resources as and when the employee leaves the Group. The expected contribution payable to the plan next year is therefore Nil. If the Group opts for externally fund these liabilities in the next year, the best estimate contribution for the Group during the next year would be ₹ 18.55 Lakhs (Previous Year ₹ 15.85 Lakhs).

#### VIII) The expected maturity profile of defined benefit obligations is as follows:

(Amount in ₹ Lakhs)

Particulars	Up to 1 year	Between 1-2 years	Between 2-5 years	Between 5-10 years
31.03.2023	11.18	2.15	3.97	12.63
31.03.2022	10.53	1.85	4.61	10.66

The weighted average duration of the above defined benefit obligation is 14.22 years( 31.03.2022 - 13.55 years)

IX) Discontinuance Liability: Amount payable upon discontinuance of all employment is ₹ 42.99 Lakhs (31.03.2022 - ₹ 39.25 Lakhs)

#### **NOTE 41: CAPITAL MANAGEMENT**

The Group's policy is to maintain a strong capital base so as to maintain creditors and market confidence and to sustain future development of the business. Management monitors the return on capital as well as the level of dividends to ordinary shareholders. The board of directors seeks to maintain a balance between the higher returns that might be possible with higher levels of borrowings and the advantages and security afforded by a sound capital position.

The Group monitors capital using a ratio of 'net debt' to 'equity'. For this purpose, net debt is defined as total borrowings less cash & cash equivalents, bank deposit (including earmarked balances) and current investments.

The table below summarises the capital, net debt and net debt to equity ratio of the Company.

	(Am	ount in ₹ Lakhs)
	2022-23	2021-22
Equity share capital	1115.91	1115.91
Other equity	4559.39	3925.09
Total Equity (A)	5675.30	5041.00
Non-current borrowings	36.71	50.15
Current borrowings	497.05	580.67
Lease liabilities (Non-current and current)	738.79	783.46
Gross Debt (B)	1272.55	1414.28
Gross Debt as above	1272.55	1414.28
Less: Current investments	0.07	82.63
Less: Cash and cash equivalents	170.50	146.44
Less: Bank deposits (including earmarked balances)	1400.00	1400.00
Net Debt (C)	(298.02)	(214.79)
Net debt to equity	(0.05)	(0.04)

#### NOTE 42: FINANCIAL INSTRUMENTS AND RISK REVIEW

#### A) Financial Instruments

#### Fair value measurement hierarchy

The fair value of financial instruments as below have been classified into three categories depending on the inputs used in the valuation technique. The hierarchy gives the highest priority to quoted prices in active markets for identical assets or liabilities (Level 1 measurements) and lowest priority to unobservable inputs (Level 3 measurements).

The categories used are as follows

Level 1: Quoted prices (unadjusted) in active markets: This level of hierarchy includes financial assets or liabilities that are measured by reference to quoted prices (unadjusted) in active markets for identical assets or liabilities. This category consists of mutual fund and equity investments.

Level 2: Valuation techniques with observable inputs: This level of hierarchy includes financial assets and liabilities, measured using inputs other than quoted prices included within Level 1 that are observable for the asset or liability, either directly (i.e., as prices) or indirectly (i.e., derived from prices). This category includes the derivatives financial assets designated as hedges.

Level 3: Valuation techniques with significant unobservable inputs: This level of hierarchy includes financial assets and liabilities measured using inputs that are not based on observable market data (unobservable inputs). Fair values are determined in whole or in part, using a valuation model based on assumptions that are neither supported by prices from observable current market transactions in the same instrument nor are they based on available market data.



The following tables presents the carrying value and Fair value measurement hierarchy of each category of financial assets and liabilities

(Amount in ₹ Lakhs)

		31.03.2023			31.03.2022	
	Carrying Amount	Fair Value - Level 1	Fair Value - Level 2	Carrying Amount	Fair Value - Level 1	Fair Value - Level 2
Financial Assets						
Financial assets measured at fair value through profit and loss						
Investments*	0.07	0.07	0.00	76.38	76.38	0.00
Financial assets measured at amortised cost						
Investments*	0.00	0.00	0.00	6.25	0.00	0.00
Trade receivables	594.75	0.00	0.00	278.94	0.00	0.00
Cash and cash equivalents	170.50	0.00	0.00	146.44	0.00	0.00
Bank balances other than cash and cash equivalents	1400.00	0.00	0.00	1400.00	0.00	0.00
Loans	5.78	0.00	0.00	8.16	0.00	0.00
Other financial assets	125.54	0.00	0.00	25.32	0.00	0.00
	2296.64	0.07	0.00	1941.49	76.38	0.00
Financial Liabilities						
Financial liabilities measured at amortised cost						
Borrowings	533.76	0.00	0.00	630.82	0.00	0.00
Lease liabilities	738.79	0.00	0.00	783.46	0.00	0.00
Trade payables	471.03	0.00	0.00	455.24	0.00	0.00
Other financial liabilities	110.80	0.00	0.00	74.39	0.00	0.00
	1854.38	0.00	0.00	1943.91	0.00	0.00
* Excludes financial assets measured at Cost						

There have been no financial assets and financial liabilities which has been fair valued under level 3 category therefore no details for the same given in the table above

#### Valuation

The fair values of the financial assets and liabilities are defined as the price that would be received to sell an asset or paid to transfer a liability in an orderly transaction between market participants at the measurement date. Methods and assumptions used to estimate the fair values are consistent.

#### Financial assets and liabilities measured at fair value as at Balance Sheet date:

- (i) Current financial assets and liabilities are stated at carrying value which is approximately equal to their fair value.
- (ii) The fair values of investments in mutual fund units is based on the net asset value ('NAV') as stated by the issuers of these mutual fund units in the published statements as at Balance Sheet date.
- (iii) Management uses its best judgement in estimating the fair value of its financial instruments. However, there are inherent limitations in any estimation technique. Therefore, for substantially all financial instruments, the fair value estimates presented above are not necessarily indicative of the amounts that the Group could have realised or paid in sale transactions as of respective dates. As such, fair value of financial instruments subsequent to the reporting dates may be different from the amounts reported at each reporting date.

## B) Financial Risk Management Framework

The Group's business activities are exposed to a variety of financial risks, namely credit risk, liquidity risk and market risk (currency risk and interest rate risk). The Group's management and the Board of Directors have the overall responsibility for establishing and governing the Group's risk management framework. The Board of Directors which are responsible for developing and monitoring the Group's risk management policies. The Group's risk management policies are established to identify and analyse the risks faced by the Group, to set and monitor appropriate risk limits and controls, periodically review the changes in market conditions and reflect the changes in the policy accordingly. The key risks and mitigating actions are also placed before the Audit Committee and Board of Directors of the Holding Company.

#### i) Credit Risk

Credit risk is the risk of financial loss to the Group if a customer or counter-party fails to meet its contractual obligations. Financial instruments that are subject to credit risk principally consist of trade receivables, investments, loans, cash and cash equivalents, other balances with banks and other financial assets. None of the financial instruments of the Group result in material credit risk.

Credit risk with respect to trade receivables are limited as the Group has a policy of dealing only with credit worthy customers. All trade receivables are reviewed and assessed for default on a quarterly basis. Our historical experience of collecting receivables is that credit risk is very low. Hence, trade receivables are considered to be a single class of financial assets.

Credit risk on cash and cash equivalents, other bank balances with bank is limited as the Group generally invest in deposits with banks. Investments primarily include investment in liquid mutual fund units. The Group reviews credit wothiness of the counter parties to whom security depoits and loans given. The managements belives that there is no credit risk lies with the security deposits given and loans to employees.

The Group's maximum exposure to credit risk as at 31st March, 2023 and 31st March, 2022 is the carrying value of each class of financial assets.

# ii) Liquidity risk

Liquidity risk refers to the risk that the Group cannot meet its financial obligations. The objective of liquidity risk management is to maintain sufficient liquidity and ensure that funds are available for use as per requirements. The Group's approach in managing liquidity is to ensure that it will have sufficient funds to meet its liabilities when due without incurring unacceptable losses. In doing this, management considers both normal and stressed conditions. The Group maintained a cautious liquidity strategy, with a positive cash balance throughout the year ended 31st March, 2023 and 31st March, 2022. Cash flow from operating activities provides the funds to service the financial liabilities on a day-to-day basis. The Group has obtained fund and non-fund based working capital lines from banks. The Group invests its surplus funds in bank fixed deposit and in mutual funds, which carry no or low risk.

The following table shows a maturity analysis of the anticipated cash flows including interest obligations for the Group's financial liabilities. Cash flows in foreign currencies are translated using the period end spot rates.



(Amount in ₹ Lakhs)

	31.03.2	023			31.03.2	2022	
Carring Value	0-1 years	1-3 years	above 3 years	Carring Value	0-1 years	1-3 years	above 3 years
533.76	497.05	29.92	6.79	630.82	580.67	27.88	22.27
738.79	138.11	310.50	290.18	783.46	19.14	43.42	720.90
471.03	471.03	0.00	0.00	455.24	455.24	0.00	0.00
110.80	110.80	0.00	0.00	74.39	74.39	0.00	0.00
1854.38	1216.99	340.42	296.97	1943.91	1129.44	71.30	743.17
	533.76 738.79 471.03 110.80	Carring Value 0-1 years 533.76 497.05 738.79 138.11 471.03 471.03 110.80 110.80	533.76         497.05         29.92           738.79         138.11         310.50           471.03         471.03         0.00           110.80         110.80         0.00	Carring Value         0-1 years         1-3 years above 3 years           533.76         497.05         29.92         6.79           738.79         138.11         310.50         290.18           471.03         471.03         0.00         0.00           110.80         110.80         0.00         0.00	Carring Value         0-1 years         1-3 years above 3 years         Carring Value           533.76         497.05         29.92         6.79         630.82           738.79         138.11         310.50         290.18         783.46           471.03         471.03         0.00         0.00         455.24           110.80         110.80         0.00         0.00         74.39	Carring Value         0-1 years         1-3 years         above 3 years         Carring Value         0-1 years           533.76         497.05         29.92         6.79         630.82         580.67           738.79         138.11         310.50         290.18         783.46         19.14           471.03         471.03         0.00         0.00         455.24         455.24           110.80         110.80         0.00         0.00         74.39         74.39	Carring Value         0-1 years         1-3 years above 3 years         Carring Value         0-1 years         1-3 years           533.76         497.05         29.92         6.79         630.82         580.67         27.88           738.79         138.11         310.50         290.18         783.46         19.14         43.42           471.03         471.03         0.00         0.00         455.24         455.24         0.00           110.80         110.80         0.00         0.00         74.39         74.39         0.00

#### iii) Market Risk

Market risk is the risk that the changes in market prices such as foreign exchange rates, interest rates and equity prices will affect the Group's income or the value of its holdings of financial instruments. Market risk is attributable to all market risk sensitive financial instruments including foreign currency receivables and payables and long-term debt. The objective of market risk management is to manage and control market risk exposures within acceptable parameters, while optimising the return.

#### a) Currency Risk

The Group is subject to the risk that changes in foreign currency values impacting the Group's exports revenue and imports of raw material and property, plant and equipment. The risk also includes highly probable foreign currency cash flows. The objective of the cash flow hedges is to minimise the volatility of the ₹ cash flows of highly probable forecast transaction. It hedges its foreign exchange risk using foreign exchange forward contracts and currency options wherever considered. As at 31st March, 2023 and 31st March, 2022, the net unhedged exposure to the Group on holding assets (trade receivables, advance to suppliers and capital advances) and liabilities (trade payables, advance from customers, borrowing and accured interest) other than in their functional currency is as under.

The Company is exposed to foreign exchange risk arising from US Dollar.

(Amount in Lakhs)

	As at 31.03.2023		As at 31.03.2	2022
	USD	₹	USD	₹
Receivables	2.07	170.63	0.73	55.55
Less: Hedged through derivatives-currency options	0.00	0.00	0.00	0.00
Net unhedged exposure to foreign currency (assets)	2.07	170.63	0.73	55.55
Payables	7.55	620.78	8.95	686.14
Net unhedged exposure to foreign currency (liabilities)	7.55	620.78	8.95	686.14
Net unhedged exposure to foreign currency	(5.48)	(450.15)	(8.22)	(630.59)

Sensitivity analysis of 1% change in exchange rate at the end of reporting period net unhedged exposure

(Amount in ₹ Lakhs)

 31.03.2022

 1% Depreciation in INR

 Impact on Statement of profit and loss
 (4.50)
 (6.31)

 1% Appreciation in INR

 Impact on Statement of profit and loss
 4.50
 6.31

#### b) Interest Rate Risk

Interest rate risk is measured by using the cash flow sensitivity for changes in variable interest rates. Any movement in the reference rates could have an impact on the Group's cash flows as well as costs. The Group is subject to variable interest rates on some of its interest bearing liabilities. The Group's interest rate exposure is mainly related to borrowing obligations.

The interest rate profile of the Company's interest-bearing financial liabilities is as follows.

	(Ar	nount in ₹ Lakhs)
	31.03.2023	31.03.2022
Long term borrowing-floating rate instruments	0.00	0.00
Long term borrowing-fixed rate instruments	50.16	62.68
Short term borrowing-fixed rate instruments	458.60	568.15
	508.76	630.83

# Fair value sensitivity analysis for fixed-rate instruments

The Group's fixed rate borrowings are carried at amortised cost. They are therefore not subject to interest rate risk as defined in Ind AS 107, since neither the carrying amount nor the future cash flows will fluctuate because of a change in market interest rates.

# Cash flow sensitivity analysis for variable-rate instruments

Impact on Interest Expenses for the year on 1% change in Interest rate

(Amount in ₹ Lakhs)

	31.03.2023	31.03.2022
1% Increase in interest rates		
Impact on Statement of profit and loss	0.00	0.00
1% Decrease in interest rates		
Impact on Statement of profit and loss	0.00	0.00

#### **NOTE 43: SEGMENT REPORTING**

The segment reporting as required under Indian Accounting Standard 108 "Operating Segments" is not applicable to the Group as the Group's operations are predominantly comprises of only one business segment - Instrument cooling fans/ motors for the year.



#### **NOTE 44: RELATED PARTY DISCLOSURES:**

- I) Names of related parties and description of relationships
  - Persons owning directly or indirectly, an interest in the voting power that gives him significant influence.
     Shri Kishore Chand Talwar
  - b) Key management personnel:

Executive directors

Shri Kishore Chand Talwar (Chairman & Managing Director of Holding Company)

Smt. Nainy K. Tanna (Wholetime Director of Holding Company)

Non-executive directors (Independent directors of Holding Company)

Shri Ayyaswami Sundram

Shri Krishnamoorthy Krishnan

Shri Sriram Shrinivasan

c) Relatives of persons referred in a) and b) above

Smt. Sharda Talwar (Wife of Chairman and Managing Director of the Holding Company)

Shri Kundan Talwar (Son of Chairman and Managing Director of the Holding Company)

Smt. Ramandeep Talwar (Daughter in law of Chairman and Managing Director of the Holding Company)

Shri Kunal Tanna (Spouse of Smt. Nainy K. Tanna, Wholetime Director of the company)

d) Enterprises over which any person described in (c) above is able to exercise significant influence.
 Excelum Enterprises (A proprietary concern of Shri Kunal Tanna)

# II) Transactions during the year and balances outstanding as at year end with the related parties are as follows:

(Amount in ₹ Lakhs)

Particulars	Parties mentioned in I (a) & (b)	Parties mentioned in I (c)	Parties mentioned in I (d)	Total
Purchases including taxes	0.00	0.00	0.57	0.57
	(0.00)	(0.00)	0.00	0.00
Interest Income on lease deposit	0.00	1.51	0.00	1.51
	(0.00)	(0.00)	0.00	0.00
Compensation for building structure on termination of lease	0.00	405.00	0.00	405.00
	(0.00)	(0.00)	0.00	0.00
Director's Remuneration (including commission if any)	221.58	0.00	0.00	221.58
	(220.89)	(0.00)	(0.00)	(220.89)
Director sitting fees	1.80	0.00	0.00	1.80
	(2.00)	(0.00)	(0.00)	(2.00)
Salary	0.00	85.42	0.00	85.42
	(0.00)	(85.50)	(0.00)	(85.50)
Interest on leased liability	0.00	65.79	0.00	65.79
	(0.00)	(33.41)	(0.00)	(33.41)
Reimbursement of expenses incurred by others	19.03	0.00	0.00	19.03
	(10.59)	0.00	(0.00)	(10.59)
Lease liability paid	0.00	42.21	0.00	42.21
	(0.00)	(16.09)	(0.00)	(16.09)
Unsecured loan taken	25.00	0.00	0.00	25.00
	(0.00)	(0.00)	(0.00)	(0.00)
Unsecured loan repaid	0.00	0.00	0.00	0.00
	(0.00)	(0.00)	(0.00)	(0.00)
Lease additions / modifications*	0.00	711.40	0.00	711.40
	(0.00)	(789.21)	(0.00)	(789.21)
Lease termination	0.00	769.26	0.00	769.26
	(0.00)	(0.00)	(0.00)	(0.00)
Advance lease rentals for ROU	0.00	39.31	0.00	39.31
	(0.00)	(0.00)	(0.00)	(0.00)
Lease deposit given	0.00	60.69	0.00	60.69
	(0.00)	(0.00)	(0.00)	(0.00)
Outstanding Balances				
Lease Deposit including accrued interest	0.00	62.20	0.00	62.20
	(0.00)	(0.00)	(0.00)	(0.00)
Director's Remuneration/Commission Payable	13.50	0.00	0.00	13.50
	(18.70)	(0.00)	(0.00)	(18.70)



(Amount in ₹ Lakhs)

Particulars	Parties mentioned in I (a) & (b)	Parties mentioned in I (c)	Parties mentioned in I (d)	Total
Salary Payable	0.00	2.35	0.00	2.35
	(0.00)	(4.15)	(0.00)	(4.15)
Unsecured loan taken	25.00	0.00	0.00	25.00
	(0.00)	(0.00)	(0.00)	(0.00)
Lease liabilities	0.00	683.40	0.00	683.40
	(0.00)	(783.46)	(0.00)	(783.46)
Lease Rent Payable	0.00	48.60	0.00	48.60
	(0.00)	0.00	(0.00)	0.00
Reimbursement of expenses incurred by others	1.20	0.00	0.00	1.20
	(0.95)	(0.00)	(0.00)	(0.95)

#### Note:

- Related party relationship is identified by the Group and relied upon by the auditors. Figure in the brackets pertains to previous year.
- Personal guarantee of the Chairman & Managing Director, Wholetime Director and one relative of the Chairman & Managing Director namely Smt. Sharda Talwar has been provided for the facilities sanctioned to the Holding Company - Refer Note 18 and Note 22.

# Details of transactions with individual related parties are as under

	(Amour	nt in ₹ Lakhs)
Particulars	31.03.2023	31.03.2022
Purchases including taxes		
Excelum Enterprises	0.57	0.00
Interest Income on lease deposit		
Shri Kundan Talwar	1.51	0.00
Compensation for building structure on termination of lease		
Shri Kundan Talwar	405.00	0.00
Director's Remuneration (including commission if any)		
Shri Kishore Chand Talwar	166.31	165.92
Smt. Nainy K. Tanna	55.27	54.97
Director sitting fees		
Shri Ayyaswami Sundaram	0.60	0.60
Krishnamoorthy Krishnan	0.60	0.70
Sriram Shrinivasan	0.60	0.70
Salary		
Shri Kundan Talwar	48.00	48.00
Smt. Sharda Talwar	27.82	27.90
Smt. Ramandeep Talwar	9.60	9.60
Interest on lease liability		
Shri Kundan Talwar	65.79	33.41
Reimbursement of expenses incurred by others		
Smt. Nainy K. Tanna	17.83	9.19
Sriram Shrinivasan	0.60	0.70
Krishnamoorthy Krishnan	0.60	0.70
Lease liability paid		
Shri Kundan Talwar	42.21	16.09
Unsecured Loan taken		
Shri Kishore Chand Talwar	25.00	0.00
Unsecured loan repaid		
Shri Kishore Chand Talwar	0.00	0.00
Lease additions / modifications*		
Shri Kundan Talwar	711.40	789.21
Lease termination		
Shri Kundan Talwar	769.26	0.00
Advance lease rentals for ROU		
Shri Kundan Talwar	39.31	0.00
Lease deposit given		



		(Amount in ₹ Lakhs)	
	Particulars	31.03.2023	31.03.2022
	Shri Kundan Talwar	60.69	0.00
	Outstanding Balances		
	Lease Deposit including accrued interest		
	Shri Kundan Talwar	62.20	0.00
	Director's Remuneration Payable		
	Shri Kishore Chand Talwar	12.24	15.78
	Smt. Nainy K. Tanna	1.26	2.92
	Salary Payable		
	Shri Kundan Talwar	0.00	1.81
	Smt. Sharda Talwar	1.66	1.65
	Smt. Ramandeep Talwar	0.69	0.69
	Unsecured loan taken		
	Shri Kishore Chand Talwar	25.00	0.00
	Lease liabilities		
	Shri Kundan Talwar	683.40	783.46
	Lease rental payable		
	Shri Kundan Talwar	48.60	0.00
	Reimbursement of expenses incurred by others		
	Smt. Nainy K. Tanna	1.20	0.95
III)	Compensation of Key management personnel	31.03.2023	31.03.2022
	Short-term benefits	220.87	220.17
	Post employment benefits**	0.72	0.72
	Sitting fees paid to independent director	1.80	2.00
		223.39	222.89

<sup>\*</sup> present value of lease payments for the lease period on addition to lease / the remaining period of lease on modifications of lease terms

#### IV) Terms and conditions of transactions with related parties:

Outstanding balances at the year-end are unsecured and settlement occurs in cash.

# NOTE 45: LEASES

# Disclosure as per requirement of Ind AS 116

During the year, the Holding Company eneterd into a contract which contains a lease. In terms of requirement of Ind AS 116, the lease liability has been measured at the present value of the lease payments for the period of contract, discounted using the incremental borrowing rate of the Holding Company, with an equivalent amount for the right-of-use asset. Further the Holding Company has, during the year, also terminated the contract containing the lease for land and accordingly the related balances of ROU asset and lease liabilities have been reduced to Nil.

# a) As a lessee

## Right-of-use assets

(Amount in ₹ Lakhs) Leasehold Land Cost 31.03.2023 31.03.2022 At the beginning of the year 799.98 10.77 Additions/modification on account of lease 813.79 789.21 Deletions on account of lease termination 799.98 0.00 813.79 799.98 At the close of the year Accumulated depreciation and impairment At the beginning of the year 28.59 1.11 Depreciation 78.92 27.48 Impairment loss 0.00 0.00 Eliminated on deletions of assets 63.93 0.00 At the close of the year 43.58 28.59 Carrying amounts At the beginning of the year 771.39 9.66 At the close of the year 770.21 771.39

<sup>\*\*</sup> Post employment benefits do not include the gratuity as the partywise break is not available



					(Amou	nt in ₹ Lakhs)
					r ended March 31, 2023	Year ended March 31, 2022
Breakdown of lease expenses					.,	· · · · · · · · · · · · · · · · · · ·
Short-term lease expense					0.11	0.00
Total lease expense				_	0.11	0.00
Cash outflow on leases						
Repayment of lease liabilities					44.94	16.09
Interest on lease liabilities					67.43	33.41
Short-term lease expense					0.11	0.00
Total cash outflow on leases				_	112.48	49.50
Movement in lease liability						
Balance at the begning of the year					783.46	10.34
Additions on account of new lease / lease r	modifications				769.52	789.21
Interest on lease liabilities accrued during the	he year				67.43	33.41
Deletions					769.25	0.00
Payment of lease liabilities				_	112.37	49.50
Balance at the closing of the year				_	738.79	783.46
Maturity analysis of lease liability					(Amou	nt in ₹ Lakhs)
	Total Lease Payable	Less than 1 year	1 and 5 years	Over 5 years	effect	ited average rive interest rate %
March 31, 2023 Lease liabilities	738.79	138.11	600.68	0.00	)	10.51

#### b) As a lessor

# Operating Lease:

#### Cancellable leases

The Group has given its industrial galas under operating lease or on leave and licence basis. The agreement for the same is not non-cancellable for a period of 11 months and is renewable at mutual consent on mutually agreeable terms. The Group has taken refundable interest free security deposits in accordance with the agreed terms. The rent received ₹ 10.80 lakhs (Previous year ₹ 07.35 lakhs) in accordance with the agreement is credited to the statement of profit and loss for the year.

# Non-cancellable leases

The Group has given its part of the premise under operating lease for the period of 5 years during the previous year. The Group has taken refundable interest free security deposit in accordance with the agreed terms. The lease rentals income for the previous year recognized in the Statement of profit and loss and future lease rental receivable as per the rentals stated in respective agreement are as follows:

(Amount in ₹ Lakhs) **Particulars** 2022-23 2021-22 Lease rental recognised in Statement of Profit and Loss 0.00 12.32 31.03.2023 31.03.2022 Future minimum lease payments under non-cancellable operating lease Not later than one year 0.00 0.00 Later than one year and not later than five years 0.00 0.00 Later than five years 0.00 0.00 Total 0.00



#### NOTE 46: DISCLOSURE UNDER MICRO, SMALL AND MEDIUM ENTERPRISES DEVELOPMENT ACT, 2006

Based on the information available, there are certain vendors who have confirmed that they are registered under the Micro, Small and Medium Enterprises Development Act, 2006 as micro and small enterprises. Disclosures as required by section 22 of 'The Micro, Small and Medium Enterprises Development Act, 2006, are given below:

(Amount in ₹ Lakhs)

SI. No.	Particulars	As at 31.03.2023	As at 31.03.2022
1	The principal amount and the interest due thereon remaining unpaid to any supplier as at the end of the year		
	- principal amount	0.48	0.00
	- interest thereon	0.00	0.00
2	The amount of interest paid in terms of section 16, along with the amount of the payment made to the suppliers beyond the appointed day:		
	- principal amount	0.65	0.00
	- interest thereon	0.00	0.00
3	The amount of interest due and payable for the year of delay in making payment (which have been paid but beyond the appointed day during the year) but without adding the interest specified under the act.	0.06	0.00
4	The amount of interest accrued and remaining unpaid.	0.06	0.00
5	The amount of further interest remaining due and payable even in the succeeding years, until such date when the interest dues about are actually paid to the small enterprise for the purpose of disallowance as a deductible expenditure under section 23 of this act.	0.06	0.00

#### NOTE 47: CORPORATE SOCIAL RESPONSIBILITY:

As per provisions of section 135 of the Companies Act, 2013, the Group has to incur at least 2% of average net profits of the preceeding three financial years towards Corporate Social Responsibility (CSR). Accordingly, a CSR committee has been formed for carrying out CSR activities as per the Schedule VII of the Companies Act, 2013. Details of the CSR expenditure are as under:

#### Details of CSR activity expenditure:

(Amount in ₹ Lakhs)

Par	iculars	Year ended 31.03.2023	Year ended 31.03.2022
i.	Amount required to be spent by the company during the year	13.95	10.08
ii.	Amount of expenditure incured		
	Ongoing project	-	-
	Other than ongoing project	15.00	11.00
iii.	Shortfall at the end of the year	-	-
iv.	Total of previous years shortfall	-	-
٧.	Reason for shortfall	Not applicable	Not applicable
vi.	Nature of CSR activities	includes creation	tion which inter-alia of infrastructure and necessary facilities.
vii.	Details of related party transactions	-	-
viii	Where a provision is made with respect to a liability incurred by entering into a contractual obligation, the movement in the provision during the year shall be shown separately	-	-

#### NOTE 48: EXCEPTIONAL ITEMS INCLUDE:

- a) the loss of ₹ 232.15 lakhs during the year on compensation received from the lessor for the structure/factory building at the leased land at Survey No. 62, 74, 75 & 20 Village Devdal, Kaman, Taluka Vasai Dist Palghar (MS) by the Holding Company on termination of lease arrangement of the above said land with the lessor Mr. Kundan K. Talwar, a related party.
- b) the provision made by Holding Company for ₹ 6.25 lakhs for impairment in value of investment in debenture of Reliance Capital Limited.
- c) the profit on sale of industrial premises by Holding Company at Vasai, Palghar (net of costs and transfer expenses) made during the previous year.

#### NOTE 49: CODE ON SOCIAL SECURITY

The Parliament of India has approved the Code on Social Security, 2020 (the Code) which may impact the contributions by the Group towards Provident fund, ESIC and Gratuity. The Ministry of Labour and Employment has released draft rules for the Code on November 13. 2020. Final rules are yet to be notified. The Group will assess the impact of the Code when it comes into effect and will record related impact, if any.

#### NOTE 50: Disclosure under section 186(4) of the Companies Act, 2013

The required details of investments and loans to employees outstanding as on 31.03.2023 are given in note 9 and note 4 & 13 to the consolidated financial statements. Investments were made with a view of cash management.

#### NOTE 51: INTERESTS IN OTHER ENTITY

(Amount in ₹ Lakhs)

			(Fundament Cause)
Name of the Company	Country of incorporation	Proportion of ownersip of interest 31.03.2023	Proportion of ownersip of interest 31.03.2022
Wholly Owned Subsidiary			
Rexnord Enterprise Private Limited	India	100%	100%



# NOTE 52: STATEMENT OF NET ASSETS AND PROFIT OR LOSS ATTRIBUTABLE TO OWNERS AND MINORITY INTEREST

For Disclosures mandated by Schedule III of Companies Act 2013, by way of additional information, refer below:

					2022-23			
	Net Assets, i.e. total assets Sh minus total liabilities		Share in prof	it or (loss)	Share in other comprehensive income		Share in total comprehensive income	
Name of the Enterprise	As % of consolidated net assets	Amounts (₹ Lakhs)	As % of consolidated Profit or Loss	Amounts (₹ Lakhs)	As % of consolidated other comprehensive income	Amounts (₹ Lakhs)	As % of consolidated total comprehensive income	Amounts (₹ Lakhs)
Parent								
Rexnord Electronics and	102.03%	5790.32	101.08%	642.00	100.00%	(0.81)	101.09%	641.19
Controls Limited Subsidiary								
Rexnord Enterprise Private Limited	1.50%	84.98	-1.08%	(6.89)	0.00%	0.00	-1.09%	(6.89)
Total	103.52%	5875.3	100.00%	635.11	100.00%	-0.81	100.00%	634.30
Adjustment due to consolidation	-3.52%	(200.00)	0.00%	0.00	0.00%	0.00	0.00%	0.00
Total	100.00%	5675.3	100.00%	635.11	100.00%	-0.81	100.00%	634.30
Non Controlling Interest in Subsidiary	0.00%	0.00	0.00%	0.00	0.00%	0.00	0.00%	0.00

	2021-22							
	Net Assets, i.e. total assets minus total liabilities		Share in profit or (loss)		Share in other comprehensive income		Share in total comprehensive income	
Name of the Enterprise	As % of consolidated net assets	Amounts (₹ Lakhs)	As % of consolidated Profit or Loss	Amounts (₹ Lakhs)	As % of consolidated other comprehensive income	Amounts (₹ Lakhs)	As % of consolidated total comprehensive income	Amounts (₹ Lakhs)
Parent								
Rexnord Electronics and	102.15%	5149.13	101.11%	921.91	100.00%	(1.64)	101.11%	920.27
Controls Limited								
Subsidiary								
Rexnord Enterprise Private Limited	1.82%	91.87	-1.11%	(10.09)	0.00%	0.00	-1.11%	(10.09)
Total	103.97%	5241	100.00%	911.82	100.00%	(1.64)	100.00%	910.18
Adjustment due to consolidation	-3.97%	(200.00)	0.00%	(0.00)	0.00%	0.00	0.00%	(0.00)
Total	100.00%	5041	100.00%	911.82	100.00%	(1.64)	100.00%	910.18
Non Controlling Interest in Subsidiary	0.00%	0.00	0.00%	0.00	0.00%	0.00	0.00%	0.00

# NOTE 53: FINANCIAL RATIOS

Ratio	Numerator	Denominator	FY 2022-23	FY 2021-22	% variance	Remarks for varience more than 25%
Current ratio (in times)	Current assets	Current Laibilities	3.14	2.99	5.02	Not applicable
Debt-Equity Ratio (in times)	Total Debt	Shareholder's Equity	0.22	0.28	-21.00	Not applicable
Debt Service Coverage ratio (in times)	Earning before Interest, depreciation and Tax	Debt Service	2.79	10.60	-74.00	Decrease in ratio is due to increase in interest cost and also decrease in net profit.
Return on Equity ratio (%)	Net profit after tax	Equity	0.11	0.18	-39.00	Decrease in ratio is due to decrease in net profit
Inventory turnover ratio (in times)	Cost of Goods sold	Average Inventory	2.57	2.34	10.00	Not applicable
Trade receivables turnover ratio (in times)	Net Sales	Average accounts receivables	20.25	26.62	-24.00	Not applicable
Trade payables turnover ratio (in times)	Purchase/ Services Utilised	Average accounts payables	15.68	11.76	33.00	Increase in ratio is due to faster churning of inventory.
Net capital turnover ratio (in times)	Net Sales	Average Working Capital	3.13	3.17	-1.00	Not applicable
Net profit ratio (%)	Net profit after tax	Net Sales	7.18%	12.83%	-44.00	Decrease in ratio is due to decrease in net profit
Return on Capital employed (%)	Earning before Interest and Tax	Capital employed	14.59%	19.90%	-27.00	Decrease in ratio is due to decrease in net profit
Return on investment (%)	Income generated from investments	Average Investments	0.92%	3.97%	-77.00	Decrease in ratio is due to lower return on investment.



#### NOTE 54: ADDITIONAL REGULATORY INFORMATION REQUIRED BY SCHEDULE III OF THE COMPANIES ACT 2013:

- Investment property: The Group does not have any investment property, therefore the disclosure of fair value of investment property based on the valuation by a Registered Valuer is not applicable to the Group
- (ii) Valuation of PP&E and intangible assets: The Group has not revalued its property, plant and equipment (including right-of-use assets) or intangible assets or both during the current or previous year.
- Loans and Advances in the nature of Loans to Promoters, Directors, KMPs and the related parties: The Group has not granted loans and advances in the (iii) nature of loans to Promoters, Directors, KMPs and the related parties either severally or jointly with any other person.
- Details of Benami property: No proceedings have been initiated or are pending against the Group for holding any Benami property under the Prohibition of Benami Property Transactions Act, 1988 and the rules made thereunder.
- Wilful Defaulter: The Group has not been declared wilful defaulter by any bank or financial institution or Government and any Government Authority. (v)
- Relationship with Struck off Companies: The Group does not have any transaction/relationship with any struck off company.
- Registration of Charges or Satisfaction with Registrar of Companies: The Group does not have any charges or satisfaction which is yet to be registered with ROC beyond the statutory period.
- (viii) Compliance with number of layers of companies: The Group has complied with the number of layers prescribed under the Companies Act, 2013.
- Compliance with approved scheme(s) of arrangements: The Group has not entered into any scheme of arrangement which has an accounting impact on current or previous financial year.
- Utilisation of borrowed funds and share premium:
  - The Holding Compnay or its Subsidiary incorporated in India has not advanced or loaned or invested funds (either from borrowed funds or share premium or any other sources or kind of funds) to any other person(s) or entity(ies), including foreign entities (Intermediaries) with the understanding whether recorded in writing or otherwise that the Intermediary shall:
    - directly or indirectly lend or invest in other person(s) or entity(ies) identified in any manner whatsoever by or on behalf of the Holding Company or its Subsidiary (Ultimate Beneficiaries), or
    - provide any guarantee, security or the like to or on behalf of the Ultimate Beneficiaries
  - The Holding Compnay or its Subsidiary incorporated in India has not received any fund from any person(s) or entity(ies), including foreign entities (Funding Party) with the understanding whether recorded in wriring or otherwise that the Holding Company or its Subsidiary shall:
    - directly or indirectly lend or invest in other persons or entities identified in any manner whatsoever by or on behalf of the Funding Party (Ultimate
    - provide any guarantee, security or the like to or on behalf of the Ultimate Beneficiaries.
- Undisclosed income: There is no income surrendered or disclosed as income during the current or previous year in the tax assessments under the Income Tax Act, 1961, that has not been recorded in the books of account.
- (xii) Details of Crypto Currency or Virtual Currency: The Group has not traded or invested in any crypto currency or virtual currency during the current or previous

NOTE 55: The Holding Company, on 23 May 2023, allotted 2100000 Warrants at a price of ₹ 109.00 per Warrant carrying an entitlement to subscribe to an equivalent number of equity shares of face value of ₹ 10/- each within 18 months from the date of allotment of warrants to promoter/promoter group and non promoter in accordance of Regulations for Preferential Issue contained in Chapter V of the Securities and Exchange Board of India (Issue of Capital and Disclosure Requirements) Regulations, 2018 as amended and received 25% of issue price as warrant allotment money aggregating to ₹ 572.25 lakhs.

NOTE 56: Previous year figures have been regrouped, rearranged and recasted to make them comparable with the curent year figures

As per our attached report of even date

For R. S. Agrawal & Associates

**Chartered Accountants** (Firm Registration No. 100156W)

O. P. Agrawal

Partner

Membership No. 045862

Place: Mumbai Dated: May 30, 2023 For and on behalf of the Board of Directors of **Rexnord Electronics and Controls Limited** CIN: L31200MH1988PLC047946

Kishore Chand Talwar Chairman & Managing Director DIN 00351751

Kundan Talwar

Chief Financial Officer Place: Mumbai Dated: May 30, 2023 Wholetime Director DIN 00351762

Krishnamoorthy Krishnan

Director

DIN 08129657

Nainy K. Tanna

Shweta Kalantri Company Secretary



Notes



1	Notes



# Notes

# **BOOK POST**



If undelivered, Please return to:



# **Rexnord Electronics & Controls Ltd.**

92 - D, Govt. Indl. Estate, Charkop, Kandivali (W), Mumbai - 400 067, **INDIA.** 

https://www.youtube.com/watch?v=zPPzC9sZNIA

website: www.rexnordindia.com



# REXNORD ELECTRONICS AND CONTROLS LIMITED

92-D, Govt. Ind. Estate, Charkop, Kandivli [West], Mumbai - 400 067. **Tel. No.:** 022- 6240 1800

**CIN**: L31200MH1988PLC047946

Website: www.rexnordindia.com | Email Id: finance@rexnordindia.com

## NOTICE TO THE MEMBERS

NOTICE is hereby given that the 35<sup>th</sup> Annual General Meeting (AGM) of the Members of **REXNORD ELECTRONICS AND CONTROLS LIMITED** will be held on Friday, September 29, 2023 at 10.30 a.m. IST at Sangam Banquets, Plot No. 366-386, RSC 37, Mangal Murti Road, Opposite Mangal Murti Hospital, Gorai-II, Borivali (West), Mumbai – 400 092 to transact, with or without modification(s) the following business:

#### **ORDINARY BUSINESS:**

- 1. To receive, consider and adopt:
  - a) the Audited Standalone Financial Statements of the Company for the financial year ended March 31, 2023, together with the Reports of the Board of Directors and Auditors thereon.
  - the Audited Consolidated Financial Statements of the Company for the financial year ended March 31, 2023, together with the Auditors Reports thereon.
- To appoint a Director in place of Mrs. Nainy Kunal Tanna (DIN: 00351762), who retires by rotation and being eligible, offers herself for re-appointment.

#### **SPECIAL BUSINESS:**

 To approve upward revision in remuneration paid to Mr. Kishorechand Talwar, Chairman and Managing Director of the Company.

To consider and if thought fit, to pass, with or without modification(s), the following resolution as a **Special Resolution**:

"RESOLVED THAT in accordance with the provisions of Sections 196, 197, 198, 203 and other applicable provisions, if any, of the Companies Act, 2013 (the "Act") read with Schedule V and the Rules framed thereunder, and Regulation 17(6)(e) and other applicable provisions of the SEBI Listing Regulations 2015, including any statutory modifications or re-enactment thereof, and the Articles of Association of the Company and pursuant to the recommendation of Nomination & Remuneration Committee and in furtherance of the special resolution passed in the 34th Annual General Meeting held on September 27, 2022 and subject to such other approvals as may be necessary, approval of the Members be and is hereby accorded for upward revision in payment of remuneration to Mr. Kishorechand Talwar (DIN: 00351751), Chairman and Managing Director of the Company, with effect from October 1, 2023, till the remaining of duration of his tenure, on the such terms and conditions of revision of remuneration as set out in the Explanatory Statement, notwithstanding

that such remuneration may exceed the limit specified under Section 197 and Schedule V of the Act in case of inadequacy or absence of profits, calculated in accordance with the applicable provisions of the Companies Act, 2013.

**RESOLVED FURTHER THAT** the terms and remuneration as set out in the Explanatory Statement of this Resolution shall be deemed to form part hereof and in the event of inadequacy or absence of profits, the remuneration comprising salary, perquisites and benefits approved by the Board of Directors be paid as minimum remuneration to the Chairman and Managing Director.

**RESOLVED FURTHER THAT** save and except as aforesaid, all other existing terms and conditions of appointment and remuneration of Mr. Kishorechand Talwar passed at the 34<sup>th</sup> Annual General Meeting shall continue to remain in full force and effect.

**RESOLVED FURTHER THAT** the Board (which will include its committee thereof) be and is hereby authorised to vary and/ or revise the remuneration of Mr. Kishorechand Talwar within limits permissible under the Act and do all such acts, deeds and things and execute all such documents, instruments and writings as may be required to give effect to the aforesaid Resolution."

 To approve 'Rexnord Electronics & Controls -Employee Stock Option Plan 2023' ("REXNORD ESOP 2023")

To consider and if thought fit, to pass, with or without modification(s), the following resolution as a **Special Resolution**:

"RESOLVED THAT pursuant to the provisions of Section 62 (1) (b) of the Companies Act. 2013 ("the Act") and the Companies (Share Capital and Debentures) Rules, 2014 (the "Companies SCD Rules") and other applicable provisions, if any, of the Act, including any statutory modification(s) or re-enactment of the Act for the time being in force and in accordance with the provisions of the Memorandum of Association and Articles of Association of the Company and the provisions of the Securities and Exchange Board of India (Share Based Employee Benefits and Sweat Equity ) Regulations, 2021 including any modifications thereof or supplements thereto ("the SEBI SBEB and Sweat Equity Regulations"), SEBI (Listing Obligations and Disclosure Requirements) Regulations, 2015 ("the SEBI LODR Regulations"), the Listing Agreement entered into with the Stock Exchange where the securities of the Company are listed and any other applicable laws for the time being in force and



subject to such other consents, permissions, sanctions and approvals which may be agreed by the Board of Directors of the Company (hereinafter referred to as "the Board" which term shall be deemed to include the Compensation/Nomination and Remuneration Committee), consent of the shareholders be and is hereby accorded to introduce and implement the 'Rexnord Electronics & Controls - Employee Stock Option Plan 2023' ("REXNORD ESOP 2023"), the salient features of which are detailed in the explanatory statement to this notice and to create, grant, offer, issue and allot at any time in one or more tranches to or for the benefit of eligible Employees and Directors and such other persons as may from time to time be allowed to be eligible for the benefit under the provisions of applicable laws and Regulations prevailing from time to time (hereinafter collectively referred to as "Employee(s)") selected on the basis of criteria decided by Board under the REXNORD ESOP 2023, such number of stock options convertible into Equity Shares of the Company ("Options"), in one or more tranches, not exceeding 10,00,000 (Ten Lakhs) equity shares of face value of ₹ 10/- each (Rupees Ten), at such price and on such terms and conditions as may be fixed or determined by the Board in accordance with the provision of the REXNORD ESOP 2023 and all provisions of applicable laws.

**RESOLVED FURTHER THAT** the REXNORD ESOP 2023 may also envisage provisions for providing financial assistance to the eligible Employees to enable them to acquire, purchase or subscribe to the said securities of the Company in accordance with the provisions of the Act/ SEBI (SBEB and Sweat Equity) Regulations.

**RESOLVED FURTHER THAT** the Board be and is hereby authorized to issue and allot equity shares directly to the eligible Employees upon exercise of Options from time to time in accordance with the REXNORD ESOP 2023 and such equity shares shall rank *pari-passu* in all respects with the then existing equity shares of the Company.

RESOLVED FURTHER THAT in case of any corporate action(s) such as rights issues, bonus issues, merger, buy-back, scheme of arrangement and sale of division or other re-organisation of capital structure of the Company, as applicable from time to time, if any additional equity shares are issued by the Company for the purpose of making a fair and reasonable adjustment to the Options granted earlier, the above ceiling shall be deemed to be increased to the extent of such additional equity shares issued.

RESOLVED FURTHER THAT in case the equity shares of the Company are either sub-divided or consolidated, then the number of equity shares to be issued and allotted on exercise of Options granted under the REXNORD ESOP 2023 and the exercise price of Options granted under the REXNORD ESOP 2023 shall automatically stand augmented or reduced, as the case may be, in the same proportion as the present face value of ₹ 10/- (Rupees Ten) per equity share bears to their revised face value of the equity shares of the Company after such sub-

division or consolidation, without affecting any other rights or obligations of the Employees who have been granted Options under the REXNORD ESOP 2023.

**RESOLVED FURTHER THAT** the Company shall conform to the accounting policies prescribed from time to time under the Companies Act, SEBI (SBEB and Sweat Equity) Regulations and any other applicable laws and regulations to the extent relevant and applicable to the Scheme.

RESOLVED FURTHER THAT without prejudice to the generality of the above the Board, which includes the Compensation/ Nomination and Remuneration Committee is authorised to formulate, evolve, decide upon and implement the REXNORD ESOP 2023, determine the detailed terms and conditions of the aforementioned REXNORD ESOP 2023 including but not limited to the quantum of the Options to be granted per Employee, the number of Options to be granted in each tranche, the terms or combination of terms subject to which the said Options are to be granted, the exercise period, the vesting period, the vesting conditions, instances where such Options shall lapse and to grant such number of Options, to such Employees of the Company, at price, at such time and on such terms and conditions as set out in the REXNORD ESOP 2023 and as the Board or the Compensation/ Nomination and Remuneration Committee may in its absolute discretion think fit.

**RESOLVED FURTHER THAT** the Nomination and Remuneration Committee be designated as the Compensation Committee in accordance with Regulation 5(1) of the SEBI (SBEB and Sweat Equity) Regulations as and when applicable to the Company for the purposes of administration of REXNORD ESOP 2023.

**RESOLVED FURTHER THAT** the Board is hereby authorised to make any modifications, changes, variations, alterations or revisions in the REXNORD ESOP 2023 as it may deem fit, from time to time or to suspend, withdraw or revive the REXNORD ESOP 2023 from time to time, in conformity with applicable laws, provided such variations, modifications, alterations or revisions are not detrimental to the interests of the Employees.

**RESOLVED FURTHER THAT** the Board shall take necessary steps for listing of the Equity Shares allotted under the REXNORD ESOP 2023 on the Stock Exchanges, in accordance with the provisions of the SEBI (SBEB and Sweat Equity) Regulations, the SEBI LODR Regulations and other applicable laws and regulations and the amendments thereof.

**RESOLVED FURTHER THAT** for the purpose of giving effect to this Resolution, the Board be and is hereby authorized to do all such acts, deeds, matters and things as it may, in its absolute discretion, deem necessary, expedient or proper and to settle all questions, difficulties or doubts that may arise in relation to formulation and implementation of the REXNORD ESOP 2023 at any stage including at the time of listing of the equity shares issued herein without requiring the Board to secure any further consent or approval of the members of the



Company to the end and intent that they shall be deemed to have given their approval thereto expressly by the authority of this Resolution.

**RESOLVED FURTHER THAT** the Board be and is hereby authorized to delegate all or any powers conferred herein to Compensation/ Nomination and Remuneration Committee or such other Committees as constituted from time to time, with power to sub-delegate to any executives/officers of the Company to do all such acts, deeds, matters and things as also to execute such documents, writings etc., as may be necessary in this regard."

 To extend approval of 'Rexnord Electronics & Controls - Employee Stock Option Plan 2023' to the employees of Holding Company, its Subsidiary Company(ies) and/ or Associate Company(ies), Group Company(ies) [present and future]

To consider and if thought fit, to pass, with or without modification(s), the following resolution as a **Special Resolution**:

"RESOLVED THAT pursuant to the provisions of Section 62 (1) (b) of the Companies Act, 2013 ("the Act") and the Companies (Share Capital and Debentures) Rules, 2014 (the "Companies SCD Rules") and other applicable provisions, if any, of the Act, including any statutory modification(s) or re-enactment of the Act for the time being in force and in accordance with the provisions of the Memorandum of Association and Articles of Association of the Company and the provisions of the Securities and Exchange Board of India (Share Based Employee Benefits and Sweat Equity) Regulations, 2021 including any modifications thereof or supplements thereto ("the SEBI SBEB and Sweat Equity Regulations"), SEBI (Listing Obligations and Disclosure Requirements) Regulations, 2015 ("the SEBI LODR Regulations"), the Listing Agreement entered into with the Stock Exchange where the securities of the Company are listed and any other applicable laws for the time being in force and subject to such other consents, permissions, sanctions and approvals which may be agreed by the Board of Directors of the Company (hereinafter referred to as "the Board" which term shall be deemed to include the Compensation/ Nomination and Remuneration Committee), the consent of the members be and is hereby accorded to extend the benefits of 'Rexnord Electronics & Controls - Employee Stock Option Plan 2023' ("REXNORD ESOP 2023") proposed in the resolution number 4 of this Notice above to the eligible Employees and Directors of the Company and/or its subsidiary company(ies), group company(ies), associate company(ies) (present or future) and to such other persons as may from time to time be allowed, under prevailing laws, rules and regulations, and/or amendments thereto from time to time, on such terms and conditions as may be decided by the Board and selected on the basis of criteria prescribed by the Board, at such price or prices in one or more tranches and on such terms and conditions, as may be fixed or determined by the Board in accordance with the REXNORD ESOP 2023.

**RESOLVED FURTHER THAT** for the purpose of creating, offering, issuing, allotting and listing of the equity shares, the Board be authorized on behalf of the Company to make any modifications, changes, variations, alterations or revisions in the REXNORD ESOP 2023 from time to time or to suspend, withdraw or revive REXNORD ESOP 2023 from time to time, provided such variations, modifications, alterations or revisions are not detrimental to the interests of the Employees.

**RESOLVED FURTHER THAT** for the purpose of giving effect to this Resolution, the Board be authorized to determine terms and conditions of issue of the equity shares and do all such acts, deeds, matters and things as it may, in its absolute discretion, deem necessary for such purpose and with power on behalf of the Company to settle any questions, difficulties or doubts that may arise in this regard without requiring the Board to secure any further consent or approval of the Shareholders of the Company."

6. Grant of Options to issue securities equal to or exceeding one per cent (1%) but not exceeding two per cent (2%) of the issued capital of the Company during any one year to identified Employees under 'Rexnord Electronics & Controls - Employee Stock Option Plan 2023'

To consider and if thought fit, to pass, with or without modification(s), the following resolution as a **Special Resolution**:

"RESOLVED THAT pursuant to the provisions of Section 62 (1) (b) of the Companies Act, 2013 ("the Act") and the Companies (Share Capital and Debentures) Rules, 2014 (the "Companies SCD Rules") and other applicable provisions, if any, of the Act, including any statutory modification(s) or re-enactment of the Act for the time being in force and in accordance with the provisions of the Memorandum of Association and Articles of Association of the Company and the provisions of the Securities and Exchange Board of India (Share Based Employee Benefits and Sweat Equity) Regulations, 2021 including any modifications thereof or supplements thereto ("the SEBI SBEB and Sweat Equity Regulations"), SEBI (Listing Obligations and Disclosure Requirements) Regulations, 2015 ("the SEBI LODR Regulations"), the Listing Agreement entered into with the Stock Exchange where the securities of the Company are listed and any other applicable laws for the time being in force and subject to such other consents, permissions, sanctions and approvals which may be agreed by the Board of Directors of the Company (hereinafter referred to as "the Board" which term shall be deemed to include the Compensation/ Nomination and Remuneration Committee) and notwithstanding ceiling limit for grant of Option during any one year to any Employee or Director of the Company and its Holding Company(ies), Group Company(ies), Associate Company(ies) and/or its Subsidiary Company(ies) (present or future) not equal to or exceeding one per cent (01%) of the issued Capital of the Company, the consent of the shareholders be and is



hereby accorded to grant Options to identified Employees under 'Rexnord Electronics & Controls - Employee Stock Option Plan 2023' ("REXNORD ESOP 2023") during any one year, equal to or exceeding one per cent (01%) but not exceeding two per cent (02%) of the issued capital (excluding outstanding warrants and conversions) of the Company at the time of Grant of option in one or more tranches, on such terms and in such manner as stated in the 'Rexnord Electronics & Controls - Employee Stock Option Plan 2023'.

# For and on behalf of the Board of Directors REXNORD ELECTRONICS AND CONTROLS LIMITED

# KISHORECHAND TALWAR CHAIRMAN & MANAGING DIRECTOR

(DIN: 00351751)

#### Registered Office:

92-D Govt. Ind. Estate, Charkop, Kandivali (W), Mumbai- 400 067 Date: August 11, 2023.

#### NOTES:

1. A MEMBER ENTITLED TO ATTEND AND VOTE AT THE MEETING IS ENTITLED TO APPOINT A PROXY TO ATTEND AND VOTE INSTEAD OF HIMSELF / HERSELF AND THE PROXY NEED NOT BE A MEMBER OF THE COMPANY. THE INSTRUMENT APPOINTING A PROXY SHOULD HOWEVER BE DEPOSITED AT THE REGISTERED OFFICE OF THE COMPANY DULY COMPLETED NOT LESS THAN FORTY EIGHT HOURS BEFORE THE COMMENCEMENT OF THE MEETING.

Pursuant to the provision of Section 105 of the Companies Act, 2013 and the Rules framed thereunder, a person can act as proxy on behalf of Members not exceeding fifty (50) and holding in the aggregate not more than 10% of the total share capital of the Company carrying voting rights. A Member holding more than 10% of the total share capital of the Company carrying voting rights may appoint a single person as a proxy and such proxy shall not act as a proxy for any other person or Member.

- 2. The Explanatory Statement pursuant to Section 102 of the Companies Act, 2013 ("Act") setting out material facts concerning the businesses of the Notice, is annexed hereto. Further, the relevant details pursuant to Regulation 36(3) and (5) of the SEBI (Listing Obligations and Disclosure Requirements) Regulations, 2015 ("SEBI Listing Regulations") and Secretarial Standard on General Meetings issued by the Institute of Company Secretaries of India, in respect of Director seeking appointment /reappointment at this AGM are also annexed.
- 3. The business set out in the Notice may be transacted through electronic voting system and the Company is providing facility for voting by electronic means. Instructions and other information relating to e-voting are given in this Notice under Note No. 24. The Company will also send communication relating to remote e-voting

- which inter alia would contain details about User ID and password along with a copy of this Notice to the members, separately.
- 4. Corporate members intending to send their authorized representatives to attend the Meeting pursuant to Section 113 of the Companies Act, 2013 are requested to send to the Company a certified copy of the relevant Board Resolution together with their respective specimen signatures authorizing their representative(s) to attend and vote on their behalf at the Meeting.
- In case of joint holders attending the Meeting, only such joint holder who is higher in order of names will be entitled to vote.
- 6. Additional information pursuant to Regulation 36 of the SEBI (Listing Obligations and Disclosure Requirements) Regulations, 2015 in respect of the Directors seeking appointment/ re-appointment at the AGM are furnished below Explanatory Statement. The Directors have furnished the requisite consents/ declarations for their appointment/re-appointment.
- The Company is not required to close Register of Members and Share Transfer Books for the purpose of AGM.
- 8. The Securities and Exchange Board of India (SEBI) has mandated the submission of Permanent Account Number (PAN) by every participant in securities market. Members holding shares in electronic form are, therefore, requested to submit their PAN to the Depository Participants with whom they maintain their demat accounts. Members holding shares in physical form should submit their PAN to the Registrar /Company.

SEBI vide Circular dated November 3, 2021 and March 16, 2023 has mandated the listed companies to have PAN, KYC, Bank details and Nomination of all shareholders holding shares in physical form. In the absence of any of the required documents in a folio, on or after October 1, 2023, the folio shall be frozen by the RTA.

The investor service requests forms for updation of PAN, KYC, Bank details and Nomination viz., Forms ISR-1, ISR-2, ISR-3, SH-13, SH-14 and the said SEBI circular are available on our website www.rexnordindia.com In view of the above, we urge the shareholders to submit the Investor Service Request form along with the supporting documents at the earliest.

- 9. Members desirous of seeking any information concerning the Accounts of the Company are requested to address their queries in writing to the Company at least seven days before the date of the meeting so that the requested information can be made available at the time of the meeting.
- SEBI Notification No. SEBI/LAD-NRO/GN/2018/24 dated June 8, 2018 and further amendment vide Notification No. SEBI/LAD-NRO/GN/2018/49 dated November 30, 2018, requests for effecting transfer of securities (except



in case of transmission or transposition of securities) shall not be processed from April 1, 2019 unless the securities are held in the dematerialized form with the depositories. Therefore, Shareholders are requested to take action to dematerialize the Equity Shares of the Company, promptly.

Pursuant to SEBI circular dated 25<sup>th</sup> January 2022, securities of the Company shall be issued in dematerialized form only while processing service requests in relation to issue of duplicate securities certificate, renewal / exchange of securities certificate, endorsement, sub-division / splitting of securities certificate, consolidation of securities certificates/folios, transmission and transposition.

- The Company's shares are listed on BSE Limited, Mumbai.
- 12. The statutory registers including the Register of Directors and Key Managerial Personnel and their shareholding, maintained under Section 170 of the Companies Act, 2013, and other relevant documents referred to in the Notice and in the Explanatory Statements will be available for inspection by the members in electronic mode. Members who wish to inspect the documents are requested to write to the company by sending e-mail at finance@rexnordindia.com
- 13. (a) Members holding shares in physical form are requested to notify immediately any change in their address with PIN CODE to the Registrar and Transfer Agent of the Company at the address given below AND in case their shares are held in demat, this information should be passed on directly to their respective Depository Participants and not to the Company.

# M/S. BIG SHARE SERVICES PRIVATE LIMITED

Unit: [Rexnord Electronics and Controls Limited] Office No S6-2, 6<sup>th</sup> Floor, Pinnacle Business Park, Next to Ahura Centre, Mahakali Caves Road, Andheri (East) Mumbai – 400093.

**Tel:** 022 - 62638200/222

Email: investor@bigshareonline.com

- (b) Members holding shares in demat form, please contact your depository participant and give suitable instructions to update your bank details, postal addresses, email id, telephone/Mobile number, Permanent Account Number (PAN) etc.
- 14. In all correspondence with the Company, members are requested to quote their Folio Number and in case their shares are held in demat form, they must quote their DP ID and Client ID Number.
- 15. Members / Proxies / authorized representatives should bring their copy of the Annual Report and Accounts along with duly filled Attendance Slip enclosed herewith to attend the Meeting, since copies of Annual Report will not be distributed at the meeting.
- Members/ Proxies holding their Shares in Physical mode are requested to fill the enclosed attendance slip and

handover the same at the entrance with signature. In the absence thereof, they may not be admitted to the meeting venue.

- 17. Members who are holding shares in dematerialized form are requested to bring their Client ID and DP ID numbers for easy identification at the meeting.
- 18. The facility for voting through ballot papers will also be made available at the AGM and the members attending the AGM who have not already cast their votes by remote e-voting shall be able to exercise their right at the AGM through ballot process. The Members who have cast their votes by remote e-voting prior to the AGM may attend the AGM but shall not be entitled to cast their votes again.
- 19. If Members are opting for remote e-voting, they shall not vote by poll paper and vice versa. However, in case Members cast their vote both by poll paper and by remote e-voting, then voting done through remote e-voting shall prevail and voting done by poll paper will be treated as invalid.
- 20. Members who are holding shares in identical order of names in more than one folio are requested to send to the Company or RTA, the details of such folios together with the share certificates for consolidating their holdings in one folio.
- 21. In an effort to make the Earth a better place to live, the green movement has been sweeping all over the globe. Not only are individuals doing things to help the environment, Companies and governments are as well. The Companies Act, 2013 & SEBI Regulations is a step forward in Promoting "Green Initiative" by providing for service of documents by a Company to its Members through electronic mode. The move of the regulators allows public at large to contribute to the green movement. To support this green initiative of the Government in full measure, in order to save natural resources.

In compliance with the MCA Circulars and SEBI Circular dated May 12, 2020, Notice calling the Annual General Meeting, Corporate Governance Report, Directors' Report, Audited Financial Statements, Auditors' Report, etc. is being sent through electronic mode to those Members only whose email addresses are registered with the RTA / Depositories. Members may note that the Notice and Annual Report 2023 will also be available on the Company's website www.rexnordindia.com, websites of the Stock Exchange i.e. BSE Limited at www.bseindia.com and Notice will be available on the website of CDSL i.e., www.evotingindia.com.

- 22. Members who have not registered their e-mail addresses so far, are requested to register their e-mail address for receiving all communication including Annual Report, Notices, Circulars, etc. from the Company electronically.
  - (a) For Members holding shares in physical form, please send scanned copy of a signed request letter mentioning your folio number, complete address, email address to be registered along with



scanned self- attested copy of the PAN and any document (such as Driving License, Passport, Bank Statement, AADHAR) supporting the registered address of the Member, by email to the RTA at: ujata@bigshareonline.com. Member can also update/register their email id directly at <a href="https://bigshareonline.com/InvestorRegistration.aspx">https://bigshareonline.com/InvestorRegistration.aspx</a>

- (b) For the Members holding shares in demat form, please update your email address through your respective Depository Participant/s.
- 23. The route map of the venue of the Annual General Meeting is appended to this Report.
- 24. Voting through electronic means:
  - Pursuant to Section 108 of the Companies Act, 2013 read with Rule 20 of the Companies (Management and Administration) Rules, 2014 as amended by the Companies (Management and Administration) Amendment Rules, 2015 and Regulation 44 of the SEBI (Listing Obligation and Disclosure Requirements) Regulation, 2015, the Company will be providing members facility to exercise their right to vote on resolutions proposed to be considered at the ensuing Annual General Meeting (AGM) by electronic means and the business may be transacted through e-voting services. The facility of casting the votes by the members using an electronic voting system from a place other than venue of the AGM ("remote e-voting") will be provided by Central Depository Securities Limited (CDSL). The detailed procedure to be followed in this regard has been given below. The members are requested to go through them carefully.
  - (ii) The Board of Directors of the Company has appointed M/s. GMJ & Associates, Company Secretaries, Mumbai as Scrutinizer to scrutinise the e-voting and remote e-voting process in a fair and transparent manner and they have communicated their willingness to be appointed and will be available for same purpose.
  - (iii) The members who have cast their vote by remote e-voting may also attend the Meeting but shall not be entitled to cast their vote again.
  - (iv) The Company has engaged the services of Central Depository Services Limited (CDSL) as the Agency to provide e-voting facility.
  - (v) Voting rights shall be reckoned on the paid up value of shares registered in the name of the member/beneficial owner (in case of electronic shareholding) as on the cut-off date, September 22, 2023.
  - (vi) A person, whose name is recorded in the register of members or in the register of beneficial owners maintained by the depositories as on the cut-off date, i.e. September 22, 2023 only shall be entitled to avail the facility of e-voting / remote e-voting.
  - (vii) Any person who becomes a member of the Company after dispatch of the Notice of the Meeting and

- holding shares as on the cut-off date i.e. September 22, 2023 may obtain the User ID and password from BIG SHARE SERVICES PRIVATE LIMITED (Registrar & Transfer Agents of the Company).
- (viii) The Scrutinizer, after scrutinizing the votes cast at the meeting and through remote e-voting, will, not later than three days of conclusion of the Meeting, make a consolidated scrutinizer's report and submit the same to the Chairman. The result of the voting will be announced within 2 working days of the conclusion of the Meeting. The results declared along with the consolidated scrutinizer's report shall be placed on the website of the Company (www.rexnordindia.com) and on the website of CDSL www.evotingindia.com. The results shall simultaneously be communicated to the Stock Exchange.
- (ix) Subject to receipt of requisite number of votes, the Resolutions shall be deemed to be passed on the date of the Meeting, i.e. Friday, September 29, 2023.

# 25. THE INTRUCTIONS OF SHAREHOLDERS FOR REMOTE E-VOTING ARE AS UNDER:

- a) The voting period begins on Tuesday, September 26, 2023 Start Time: 9:00 a.m. (IST) and ends on Thursday, September 28, 2023 End Time: 5:00 p.m. (IST). During this period shareholders' of the Company, holding shares either in physical form or in dematerialized form, as on the cut-off date i.e September 22, 2023 may cast their vote electronically. The e-voting module shall be disabled by CDSL for voting thereafter.
- b) Shareholders who have already voted prior to the meeting date would not be entitled to vote at the meeting venue.
- c) Pursuant to SEBI Circular No. SEBI/HO/CFD/CMD/CIR/P/2020/242 dated 09.12.2020, under Regulation 44 of Securities and Exchange Board of India (Listing Obligations and Disclosure Requirements) Regulations, 2015, listed entities are required to provide remote e-voting facility to its shareholders, in respect of all shareholders' resolutions. However, it has been observed that the participation by the public non-institutional shareholders/retail shareholders is at a negligible level.

Currently, there are multiple e-voting service providers (ESPs) providing e-voting facility to listed entities in India. This necessitates registration on various ESPs and maintenance of multiple user IDs and passwords by the shareholders.

In order to increase the efficiency of the voting process, pursuant to a public consultation, it has been decided to enable e-voting to all the demat account holders, by way of a single login credential, through their demat accounts/websites of Depositories/ Depository Participants. Demat account holders would be able to cast their vote without having to register again with the ESPs,



- thereby, not only facilitating seamless authentication but also enhancing ease and convenience of participating in e-voting process.
- d) In terms of SEBI circular no. SEBI/HO/CFD/ CMD/CIR/P/2020/242 dated December 9, 2020 on e-Voting facility provided by Listed Companies, Individual shareholders holding securities in demat mode are allowed to vote through their demat account maintained with Depositories and Depository Participants. Shareholders are advised to update their mobile number and email Id in their demat accounts in order to access e-Voting facility.

# Step 1: Access through Depositories CDSL/NSDL e-Voting system in case of individual shareholders holding shares in Demat mode.

Pursuant to abovesaid SEBI Circular, Login method for e-Voting and joining virtual meetings for Individual shareholders holding securities in Demat mode is given below:

DCIOW.			
Type of shareholders	Login Method		
Individual Shareholders holding securities in Demat mode with CDSL	1)	Users who have opted for CDSL Easi / Easiest facility, can login through their existing user id and password. Option will be made available to reach e-Voting page without any further authentication. The URL for users to login to Easi / Easiest are <a href="https://web.cdslindia.com/myeasi/home/login">https://web.cdslindia.com/myeasi/home/login</a> or visit <a href="https://www.cdslindia.com">www.cdslindia.com</a> and click on Login icon and select New System Myeasi.	
	2)	After successful login the Easi / Easiest user will be able to see the e-Voting option for eligible companies where the evoting is in progress as per the information provided by company. On clicking the evoting option, the user will be able to see e-Voting page of the e-Voting service provider for casting your vote during the remote e-Voting period or joining virtual meeting & voting during the meeting. Additionally, there is also links provided to access the system of all e-Voting Service Providers i.e. CDSL/NSDL/KARVY/LINKINTIME, so that the user can visit the e-Voting service providers' website directly.	
	3)	If the user is not registered for Easi/ Easiest, option to register is available at <a href="https://web.cdslindia.com/">https://web.cdslindia.com/</a> myeasi/ Registration/EasiRegistration	
	4)	Alternatively, the user can directly access e-Voting page by providing Demat Account Number and PAN No.	

Type of shareholders		Login Method
		from a e-Voting link available on <a href="https://www.cdslindia.com">www.cdslindia.com</a> home page. The system will authenticate the user by sending OTP on registered Mobile & Email as recorded in the Demat Account. After successful authentication, user will be able to see the e-Voting option where the evoting is in progress and also able to directly access the system of all e-Voting Service Providers.
Individual Shareholders holding securities in demat mode with NSDL	1)	If you are already registered for NSDL IDeAS facility, please visit the e-Services website of NSDL. Open web browser by typing the following URL: <a href="https://eservices.nsdl.com">https://eservices.nsdl.com</a> either on a Personal Computer or on a mobile. Once the home page of e-Services is launched, click on the "Beneficial Owner" icon under "Login" which is available under 'IDeAS' section. A new screen will open. You will have to enter your User ID and Password. After successful authentication, you will be able to see e-Voting services. Click on "Access to e-Voting" under e-Voting services and you will be able to see e-Voting page. Click on company name or e-Voting service provider name and you will be re-directed to e-Voting service provider website for casting your vote during the remote e-Voting period.
		2) If the user is not registered for IDeAS e-Services, option to register is available at <a href="https://eservices.nsdl.com">https://eservices.nsdl.com</a> . Select "Register Online for IDeAS "Portal or click at <a href="https://eservices.nsdl.com/SecureWeb/ldeasDirectReg.jsp">https://eservices.nsdl.com/SecureWeb/ldeasDirectReg.jsp</a>
	3)	Visit the e-Voting website of NSDL. Open web browser by typing the following URL: <a href="https://www.evoting.nsdl.com/">https://www.evoting.nsdl.com/</a> either on a Personal Computer or on a mobile. Once the home page of e-Voting system is launched, click on the icon "Login" which is available under 'Shareholder/ Member' section. A new screen will open. You will have to enter your User ID (i.e. your sixteen digit demat account number hold with NSDL), Password/OTP and a Verification Code as shown on the screen. After successful authentication, you will be



Type of shareholders	Login Method
	redirected to NSDL Depository site wherein you can see e-Voting page. Click on company name or e-Voting service provider name and you will be redirected to e-Voting service provider website for casting your vote during the remote e-Voting period.
Individual Shareholders (holding securities in demat mode) login through their Depository Participants	You can also login using the login credentials of your demat account through your Depository Participant registered with NSDL/CDSL for e-Voting facility. After Successful login, you will be able to see e-Voting option. Once you click on e-Voting option, you will be redirected to NSDL/CDSL Depository site after successful authentication, wherein you can see e-Voting feature. Click on company name or e-Voting service provider name and you will be redirected to e-Voting service provider website for casting your vote during the remote e-Voting period.

**Important note:** Members who are unable to retrieve User ID/ Password are advised to use Forget User ID and Forget Password option available at abovementioned website.

Helpdesk for Individual Shareholders holding securities in demat mode for any technical issues related to login through Depository i.e. CDSL and NSDL

Login type	Helpdesk details		
	Members facing any technical issue in login can contact CDSL helpdesk by sending a request at <a href="helpdesk.evoting@cdslindia.com">helpdesk.evoting@cdslindia.com</a> contact at 022- 23058738 and 22-23058542-43.		
	Members facing any technical issue in login can contact NSDL helpdesk by sending a request at evoting@nsdl.co.in or call at toll free no.: 1800 1020 990 and 1800 22 44 30		

Step 2: Access through CDSL e-Voting system in case of shareholders holding shares in physical mode and non-individual shareholders in demat mode.

- e) Login method for remote e-Voting for shareholders other than individual shareholders holding in Demat form & physical shareholders.
- The shareholders should log on to the e-voting website www.evotingindia.com.
- 2) Click on "Shareholders" module.
- 3) Now enter your User ID
  - a. For CDSL: 16 digits beneficiary ID,
  - For NSDL: 8 Character DP ID followed by 8 Digits Client ID,
  - Shareholders holding shares in Physical Form should enter Folio Number registered with the Company.
- Next enter the Image Verification as displayed and Click on Login.

- 5) If you are holding shares in demat form and had logged on to <u>www.evotingindia.com</u> and voted on an earlier e-voting of any company, then your existing password is to be used.
- 6) If you are a first-time user follow the steps given below:

	For Shareholders holding shares in Demat Form other than individual and Physical Form
PAN	Enter your 10 digit alpha-numeric *PAN issued by Income Tax Department (Applicable for both demat shareholders as well as physical shareholders)
	Shareholders who have not updated their PAN with the Company/ Depository Participant are requested to use the sequence number sent by Company/RTA or contact Company/ RTA.
Dividend Bank Details  OR Date of Birth	Enter the Dividend Bank Details or Date of Birth (in dd/mm/yyyy format) as recorded in your demat account or in the company records in order to login.
(DOB)	If both the details are not recorded with the depository or company, please enter the member id / folio number in the Dividend Bank details field as mentioned in instruction (v).

- f) After entering these details appropriately, click on "SUBMIT" tab.
- g) Shareholders holding shares in physical form will then directly reach the Company selection screen. However, shareholders holding shares in demat form will now reach 'Password Creation' menu wherein they are required to mandatorily enter their login password in the new password field. Kindly note that this password is to be also used by the demat holders for voting for resolutions of any other company on which they are eligible to vote, provided that company opts for e-voting through CDSL platform. It is strongly recommended not to share your password with any other person and take utmost care to keep your password confidential.
- For shareholders holding shares in physical form, the details can be used only for e-voting on the resolutions contained in this Notice.
- Click on the EVSN for the relevant REXNORD ELECTRONICS & CONTROLS LIMITED on which you choose to vote
- j) On the voting page, you will see "RESOLUTION DESCRIPTION" and against the same the option "YES/ NO" for voting. Select the option YES or NO as desired. The option YES implies that you assent to the Resolution and option NO implies that you dissent to the Resolution.
- Click on the "RESOLUTIONS FILE LINK" if you wish to view the entire Resolution details.
- After selecting the resolution, you have decided to vote on, click on "SUBMIT". A confirmation box will



be displayed. If you wish to confirm your vote, click on "OK", else to change your vote, click on "CANCEL" and accordingly modify your vote.

- m) Once you "CONFIRM" your vote on the resolution, you will not be allowed to modify your vote.
- You can also take a print of the votes cast by clicking on "Click here to print" option on the Voting page.
- b) If a demat account holder has forgotten the login password then Enter the User ID and the image verification code and click on Forgot Password & enter the details as prompted by the system.
- Facility for Non Individual Shareholders and Custodians –Remote Voting
  - Non-Individual shareholders (i.e. other than Individuals, HUF, NRI etc.) and Custodians are required to log on to <a href="https://www.evotingindia.com">www.evotingindia.com</a> and register themselves in the "Corporates" module.
  - A scanned copy of the Registration Form bearing the stamp and sign of the entity should be emailed to helpdesk.evoting@cdslindia.com.
  - After receiving the login details a Compliance User should be created using the admin login and password. The Compliance User would be able to link the account(s) for which they wish to vote on.
  - The list of accounts linked in the login should be mailed to helpdesk.evoting@cdslindia.com and on approval of the accounts they would be able to cast their vote.
  - A scanned copy of the Board Resolution and Power of Attorney (POA) which they have issued in favour of the Custodian, if any, should be uploaded in PDF format in the system for the scrutinizer to verify the same.
  - · Alternatively Non Individual shareholders are required

to send the relevant Board Resolution/ Authority letter etc. together with attested specimen signature of the duly authorized signatory who are authorized to vote, to the Scrutinizer and to the Company at the email address viz; <a href="mailto:finance@rexnordindia.com">finance@rexnordindia.com</a>, if they have voted from individual tab & not uploaded same in the CDSL e-voting system for the scrutinizer to verify the same.

# PROCESS FOR THOSE SHAREHOLDERS WHOSE EMAIL/MOBILE NO. ARE NOT REGISTERED WITH THE COMPANY/DEPOSITORIES.

- For Physical shareholders- please provide necessary details like Folio No., Name of shareholder, scanned copy of the share certificate (front and back), PAN (self attested scanned copy of PAN card), AADHAR (self attested scanned copy of Aadhar Card) by email to Company/RTA email id
- For Demat shareholders Please update your email id & mobile no. with your respective Depository Participant (DP)
- For Individual Demat shareholders Please update your email id & mobile no. with your respective Depository Participant (DP) which is mandatory while e-Voting & joining virtual meetings through Depository.

If you have any queries or issues regarding attending AGM & e-Voting from the CDSL e-Voting System, you can write an email to helpdesk.evoting@cdslindia.com or contact at 022-23058738 and 022-23058542/43.

All grievances connected with the facility for voting by electronic means may be addressed to Mr. Rakesh Dalvi, Sr. Manager, (CDSL, ) Central Depository Services (India) Limited, A Wing, 25th Floor, Marathon Futurex, Mafatlal Mill Compounds, N M Joshi Marg, Lower Parel (East), Mumbai - 400013 or send an email to helpdesk.evoting@cdslindia.com or call on 022-23058542/43.



## ANNEXURE TO THE NOTICE

EXPLANATORY STATEMENT IN RESPECT OF THE ORDINARY AND SPECIAL BUSINESS PURSUANT TO SECTION 102 OF THE COMPANIES ACT, 2013, SECRETARIAL STANDARD-2 ON GENERAL MEETINGS AND REGULATION 36 OF THE SECURITIES AND EXCHANGE BOARD OF INDIA (LISTING OBLIGATIONS AND DISCLOSURE REQUIREMENTS) REGULATIONS, 2015

#### ITEM NO. 3:

Mr. Kishorechand Talwar was re-appointed as Chairman & Managing Director of the Company, by the Members of the Company at the 34<sup>th</sup> Annual General Meeting held on September 27, 2022 for a period of three (3) years, with effect from April 1, 2023, including the approval by way of Special Resolution for continuation of employment of Mr. Kishorechand Talwar at his office upon attaining the age of 70 (seventy) years on April 3, 2023.

Keeping in mind the contribution made by Mr. Kishorechand Talwar towards the growth and performance of the Company and upon the recommendation of the Nomination & Remuneration Committee, your Board of Directors at their meeting held on August 11, 2023, have proposed upward revision in the payment of remuneration to Mr. Kishorechand Talwar.

Pursuant to the provisions of Sections 196, 197 and 198 read with Schedule V of the Companies Act, 2013, a company having inadequate/ no profits, may subject to certain conditions including the passing of a special resolution, pay such remuneration to its managerial personnel as may be decided by the Board of Directors on the recommendation of Nomination and Remuneration Committee.

The terms of his remuneration, commission, perquisites etc. have been approved by the Nomination & Remuneration Committee and the Board, subject to the approval of the Members at the ensuing Annual General Meeting.

The terms and conditions of his Remuneration, commission, perquisites etc. are set out below; the other terms of his appointment shall remain unchanged:

- Remuneration: INR 360 Lakhs per annum (with such increments as may be determined by the Board of Directors of the Company from time to time as per Company's Rules).
- The above remuneration is exclusive of the following Benefits, Perquisites and Allowance:
  - Company's contribution towards Provident Fund.
  - Gratuity payable at a rate of half month's salary for each completed year of service.
  - Encashment of leave at the end of tenure if any as per Company's Rules.
  - Reimbursement of actual travelling expenses and other expenses.
  - Medical Expenses reimbursement if any.

The resolution seeks the approval of the members in terms of Section 196 and 197 read with Schedule V and other applicable provisions of the Companies Act, 2013 and the Companies (Appointment and Remuneration of Managerial

Personnel) Rules, 2014 for upward revision in remuneration paid to Mr. Kishorechand Talwar, Chairman and Managing Director of the Company.

Statement as required under Section II, Part II of the Schedule V of the Companies Act, 2013 with reference to Special Resolution at Item No.3 is annexed as Annexure A to this Notice.

This explanatory statement and the resolution at Item no. 3 may also be read and treated as disclosure in compliance with the requirements of Section 190 of the Companies Act, 2013.

#### **MEMORANDUM OF INTEREST**

Mr. Kishore Chand Talwar, Chairman & Managing Director and Mrs. Nainy K Tanna, Whole-time Director being relatives are deemed to be interested or concerned in the said resolution and relative Mr. Kundan Talwar, CFO of the Company, are interested in the said resolution to the extent of their shareholding, if any, in the Company.

Save and except above, none of the other Directors and key managerial personnel of the Company or relatives of other directors and key managerial personnel is in any way concerned and interested in the said Resolution.

#### **ITEM NO. 4 & 5**

Stock Options represent a reward system based on performance. They help companies to attract, retain and motivate the best available talent. Options also provide a company with an opportunity to optimise its personnel costs. This also provides an opportunity to the employees to participate in the growth of the company, besides creating long term wealth in their hands.

Further, as the business environment is becoming increasingly competitive, it is important to attract and retain qualified, talented and competent personnel in the company. Your Company believes in rewarding its Employees including Employees of Holding Company, its Subsidiary Company (ies) and/ or Associate Company(ies), Group Company(ies) [present and future] for their continuous hard work, dedication and support, which has led and will lead the Company on the growth path.

The reasons why the Company is extending its scheme to the Employee(s) of its Holding Company, its Subsidiary Company (ies) and/ or Associate Company(ies), Group Company(ies) [present and future] ("entities") are as below:

- The said entities maybe operating entities and are critical to the operations of the Company.
- The said entities may not have any other similar schemes of their own.
- The said entities maybe unlisted, Hence, from a liquidity perspective it is logical to give stock options of the Company to the employees of such entities.

Keeping in line with the above, 'Rexnord Electronics & Controls - Employee Stock Option Plan 2023' ("REXNORD ESOP 2023") has been formulated by the Company and to be implemented by Board/Compensation/ Nomination & Remuneration Committee in terms of provisions of Companies Act, 2013 and rules made thereunder, Regulation 19 of Securities and Exchange Board of India (Listing Obligations



and Disclosure Requirements) Regulations, 2015 and in accordance with the requirements of SEBI (SBEB and Sweat Equity) Regulations issued by Securities and Exchange Board of India (SEBI) and other applicable laws. The Scheme has been approved by the Board of Directors at their meeting held on August 11, 2023, subject to the approval of the members.

The REXNORD ESOP 2023 will be operated and administered under the superintendence of the Company's Board of Directors, Compensation/ Nomination and Remuneration Committee of Board of Directors, the majority of whose members are/ will be Independent Directors as per the applicable Act/ Regulations. The Board/ Compensation/ Nomination and Remuneration Committee will formulate the detailed terms and conditions of the REXNORD ESOP 2023 including:

- a. the quantum of options, shares or benefits as the case may be, per employee and in aggregate under a scheme;
- b. the kind of benefits to be granted under this scheme;
- the conditions under which options, shares or other benefits as the case may be, may vest in employees and may lapse in case of termination of employment for misconduct;
- d. The schedule for Vesting of the Options granted to Employees;
- The price at which the Options are to be granted from time to time (which will be the Exercise Price for the options at a future date);
- f. the exercise period within which the employee can exercise the options and that options would lapse on failure to exercise the same within the exercise period;
- g. the specified time period within which the employee shall exercise the vested options or in the event of termination or resignation;
- the right of an employee to exercise all the options, as the case may be, vested in him at one time or at various points of time within the exercise period;
- i. the procedure for making a fair and reasonable adjustment to the entitlement including adjustment to the number of options and to the exercise price in case of corporate actions such as rights issues, bonus issues, merger, sale of division and others. In this regard, the following shall, inter alia, be taken into consideration by the Board/ committee:
  - the number and price of options shall be adjusted in a manner such that total value to the employee of the options remains the same after the corporate action;
  - ii. the vesting period and the life of the options shall be left unaltered as far as possible to protect the rights of the employee(s) who is granted such options;
- j. the grant, vesting and exercise of shares, options or in case of employees who are on long leave;
- eligibility to avail benefits under this scheme in case of employees who are on long leave;
- I. the procedure for funding the exercise of options;

- m. the procedure for buy-back of specified securities issued under relevant regulations, if to be undertaken at any time by the company, and the applicable terms and conditions, including:
  - (i) permissible sources of financing for buy-back;
  - (ii) any minimum financial thresholds to be maintained by the company as per its last financial statements; and
  - (iii) limits upon quantum of specified securities that the company may buy-back in financial year.

For the purpose of this Clause, specified securities means as defined under the Securities and Exchange Board of India (Buyback of Securities) Regulations, 2018.

- n. Amend any terms and conditions of any Options granted under the Scheme to the extent it is not inconsistent with the terms of the Scheme and not prejudicial to the interest of the Option Grantee.
- o. frame suitable policies and procedures to ensure that there is no violation of securities laws including the Securities and Exchange Board of India (Prohibition of Insider Trading) Regulations, 2015 and the Securities and Exchange Board of India (Prohibition of Fraudulent and Unfair Trade Practices Relating to the Securities Market) Regulations, 2003, as amended from time to time, by the trust, the company and its employees, as may be applicable.
- p. Approve forms, writings and/or agreements for use in pursuance of the REXNORD ESOP 2023.
- n. Any other related or incidental matters.

Major details of the REXNORD ESOP 2023 are as given below: -

a) Brief Description of the REXNORD ESOP 2023 scheme is given as under:

'Rexnord Electronics & Controls - Employee Stock Option Plan 2023' (the "REXNORD ESOP 2023") has been formulated by the Company and to be implemented by its Board of Directors/ Compensation/ Nomination & Remuneration Committee in terms of provisions of Companies Act, 2013 and rules made thereunder, Regulation 19 of Securities and Exchange Board of India (Listing Obligations and Disclosure Requirements) Regulations, 2015 issued Securities and Exchange Board of India (the "SEBI") and other applicable laws. The REXNORD ESOP 2023 has been approved by the Board of Directors at their meeting held on August 11, 2023, subject to the approval of the members.

#### b) The total number of options to be granted

The total number of Options that may, in the aggregate, be issued would be such number of Options which shall entitle the Option holders to acquire in one or more tranches upto 10,00,000 (Ten Lakhs) equity shares of ₹ 10/- (Rupees Ten)



each (or such other adjusted figure for any bonus, stock splits or consolidations or other re-organisation of the capital structure of the Company as may be applicable from time to time).

In case of any corporate action(s) such as rights issues, bonus issues, buy-back, scheme of arrangement, merger and sale or division, and others, a fair and reasonable adjustment needs to be made to the Options granted. Accordingly, if any additional equity shares are issued by the Company to the Option grantees for making such fair and reasonable adjustment, the above ceiling shares shall be deemed to be increased to the extent of such additional equity shares issued.

An Employee may surrender his/her vested /unvested options at any time during / post his employment with the company. Any employee willing to surrender his/her Options shall communicate the same to the Board of Directors or Committee of the Company in writing.

Vested Options lapsed due to non-exercise, surrender and/or unvested Options that gets cancelled due to resignation or any other separation conditions of Option grantees, surrendered or otherwise, would be available for being re-granted at a future date. The Board/ Committee is authorized to re-grant such lapsed / cancelled / surrendered options as per the provisions of REXNORD ESOP 2023.

 c) Identification of classes of employees entitled to participate and be beneficiaries in the REXNORD ESOP 2023.

Following class/ classes of employees are entitled to participate in REXNORD ESOP 2023: -

 an employee as designated by the company, who is exclusively working in India or outside India; or

- (ii) a director of the company, whether a whole-time director or not, including a non-executive director who is not a promoter or member of the promoter group, but excluding an independent director; or
- (iii) an employee as defined in sub-clauses (i) or (ii), of a group company including subsidiary or its associate company, in India or outside India, or of a holding company of the company,

but does not include-

- (a) an employee who is a promoter or a person belonging to the promoter group; or
- (b) a director who, either himself or through his relative or through anybody corporate, directly or indirectly, holds more than ten per cent of the outstanding equity shares of the company;

The class of Employees eligible for participating in the REXNORD ESOP 2023 shall be determined on the basis of the grade, length of service, performance record, merit of the Employee, future potential contribution by the Employee, role assigned to the Employee and such other parameters as may be decided by the Board of Directors/Compensation/Nomination and Remuneration Committee of the Company in its sole discretion from time to time.

The Options granted to an Employee will not be transferable to any person and shall not be pledged, hypothecated, mortgaged or otherwise alienated in any other manner.

# d) Requirements of vesting and period of vesting

Vesting of Options may commence after a period of not less than 1 (one) year from the date of individual grant. The vesting may occur in one or more tranches, subject to the terms and conditions of vesting, as stipulated in the REXNORD ESOP 2023.

Following table shall be applicable in case of various scenarios (during employment) for vesting and exercising\*:

Sr. No.	Separations	Vested Options	Unvested Options
1	Resignation		All Unvested Options on the date of submission of resignation shall stand cancelled with effect from that date.
2	Termination (With cause like fraud, misconduct etc.)		All Unvested Options on the date of such termination shall stand cancelled with effect from the termination date.
3	Termination (Without cause)		All Unvested Options on the date of such termination shall stand cancelled with effect from the termination date.
4	Retirement or early Retirement approved by Company	vesting schedule and may be exercised by the	All Unvested Options shall vest as per original vesting schedule and may be exercised by the Option Grantee within the originally allowed exercise period.



Sr. No.	Separations	Vested Options	Unvested Options
5	Death		
6	Permanent Disability	a scheme as on the date of permanent incapacitation shall vest in him/her on that day and such options may be exercised by the Option Grantee or, if the Option Grantee	All Unvested Options as on the date of such Permanent Disability shall vest immediately and can be exercised by the Option Grantee or, if the Option Grantee is himself unable to exercise due to such incapacity, the nominee or legal heir immediately after, but in no event later than 12 months from the date of such disability.
7	Abandonment**	All the Vested Options shall stand cancelled.	All the Unvested Options shall stand cancelled.
8	Any other reason not specified above	The Committee or any other Board committee as due authorized shall decide whether the Vested Options as on that date can be exercised by the Option Grantee or not, and such decision shall be final.	All Unvested Options on the date of separation shall stand cancelled with effect from that date.

<sup>\*</sup>In case of any regulatory changes warranting any change in vesting schedule/ conditions/exercise period in any of the above separation conditions, the provisions of such change shall apply.

# e) Maximum period within which the options shall be vested

The maximum vesting period may extend up to 40 (Forty) years from the date of respective grant of Options, unless otherwise decided by the Board/ Compensation/ Nomination and Remuneration Committee.

The Board of Directors/ Compensation/ NR Committee, shall have, subject to the applicable law (and subject to a minimum vesting period of 1 year) the right, to vest all or part of the Unvested Options in an accelerated manner from out of the options granted and outstanding to the employees.

# f) Exercise price or pricing formula

Exercise Price means the price, if any, payable by an employee for exercising the option granted to such an employee in pursuance of REXNORD ESOP 2023.

The Exercise Price shall be as may be decided by the Board/ Committee as is allowed under the Companies Act/ SEBI (SBEB and Sweat Equity) Regulations which in any case will not be lower than the face value of the equity shares of the Company on the date of such grant. Further the Exercise Price can be different for different set of Employees for Options granted on same/ different dates. The same shall be subject to any fair and reasonable adjustments that may be made on account of corporate actions of the Company in order to comply with the applicable laws.

No amount shall be payable by the Option Grantee at the time of grant. In case any amount paid/payable, if any, by the employee at the time of the grant, vesting or exercise of the options will be forfeited if the employee does not exercise the same within the exercise period.

#### g) Exercise period and process of exercise

The exercise period shall not be more than 3 (Three) years from the date of respective vesting of Options. The Options granted may be exercised by the grantee at one time or at various points of time within the exercise period as determined by the Board of Directors/Committee from time to time.

The vested Options shall be exercisable by the Employees by a written application (which will include making applications online using any ESOP administration software) to the Company expressing his/ her desire to exercise such Options in such manner and on such format as may be prescribed by the Board of Directors/ Compensation / Nomination and Remuneration Committee from time to time. The Options shall lapse if not exercised within the specified exercise period. The Options may also lapse, under certain circumstances even before the expiry of the specified exercise period.

Payment of the Exercise Price shall be made by a crossed cheque or a demand draft drawn in favour of the Company, or by any other payment methods prevalent in RBI recognized banking channels or in

<sup>\*\*</sup>The Board/Committee, at its sole discretion shall decide the date of cancellation of Option's and such decision shall be binding on all concerned. Provided that, in accordance with Applicable Law, notwithstanding anything to the contrary contained herein, the Company shall not vary the terms of the Scheme in any manner which may be detrimental to the interests of the Employees.



such other manner and subject to such procedures as the Board of Directors/Committee may decide.

### h) Appraisal Process for determining the eligibility of Employees to the REXNORD ESOP 2023

The appraisal process for determining the eligibility of the Employee(s) will be specified by the Board of Directors/Compensation / Nomination and Remuneration Committee and will be based on criteria such as the grade of Employee, length of service, performance record, merit of the Employee, future potential contribution by the Employee and/or by any such criteria that may be determined by the Board of Director/ Compensation/ Nomination and Remuneration Committee.

# Maximum number of Options to be offered and issued per Employee and in the aggregate REXNORD ESOP 2023

The maximum number of options to be granted per employee per grant and in aggregate shall not exceed 10,00,000 (Ten Lakhs).

Further, the number of Options that may be granted to any identified Employee(s) of the Company or of its Holding, or its Subsidiary Company or, Associate Company or Group Company (in any one year and in aggregate under REXNORD ESOP 2023 shall not be equal to or exceeding 1% of the Issued Capital (excluding outstanding warrants and conversions) of the Company at the time of grant of Options, if the prior specific approval from members of the Company through a special resolution to this effect is not obtained.

# j) Maximum quantum of benefits to be provided per Employee under the REXNORD ESOP 2023

The maximum quantum of benefits shall refer to the maximum number of Options that may be granted to each per employee, per grant and in aggregate.

No benefit other than grant of Options under REXNORD ESOP 2023, and any consequential grant of equity shares of the Company is contemplated under the REXNORD ESOP 2023. Therefore, the maximum quantum of benefits under REXNORD ESOP 2023 is the difference between the market value of the equity shares of the Company, and the exercise price of the Options, as on the date of exercise.

# k) Whether REXNORD ESOP 2023 is to be implemented and administered directly by the Company or through a trust

The REXNORD ESOP 2023 will be implemented directly by the Company under the guidance of the Board of Directors/ its Compensation / Nomination and Remuneration Committee.

# Whether REXNORD ESOP 2023 involves new issue of shares by the Company or secondary acquisition by the trust

The REXNORD ESOP 2023 will involve only new issue of shares by the Company.

m) The amount of loan to be provided for implementation of the REXNORD ESOP 2023 by the Company to the trust, its tenure, utilization, repayment terms, etc.

Not Applicable

 Maximum percentage of secondary acquisition (subject to limits specified under the regulations) that can be made by the trust for the purposes of the REXNORD ESOP 2023

Not Applicable

#### o) Disclosure and accounting policies

The Company shall conform to the accounting policies specified in Regulation 15 of the SEBI (SBEB and Sweat Equity) Regulations.

Further, the Company shall disclose details of grant, vest, exercise and lapse of the employee stock Options in the Directors' Report or in an annexure thereof as prescribed under the Companies Act, 2013 read with rules made thereunder and SEBI (SBEB and Sweat Equity) Regulations, or any other applicable laws as may be applicable from time to time. Furthermore, the Company shall follow the laws/ regulations applicable to accounting and disclosure related to employee stock Options, including the Companies Act, 2013 (as amended from time to time) but not limited to SEBI (SBEB and Sweat Equity) Regulations (including disclosure as specified under regulation 15) as and when such Regulations become applicable to the Company, section 133 of the Companies Act, 2013 as well as the Guidance Notes on accounting for Employee Share-based Payments and/ or any relevant Accounting Standards as may be prescribed by the regulatory authorities from time to time, including the disclosure requirements prescribed therein, as and when applicable to the Company.

# p) Method of valuation of Options

The Company will follow IFRS/ IND AS/ any other requirements for accounting of the stock Options as are applicable to the Company for the same.

Since the Company opts for expensing of share based employee benefits using the fair value method, the following statement will not be applicable viz.

In case the Company opts for expensing of share based employee benefits using the intrinsic value, the difference between the employee compensation cost so computed and the employee compensation cost that shall have been recognized if it had used the fair value, shall be disclosed in the Directors' Report and the impact of this difference on profits and on earnings per share ("EPS") of the Company shall also be disclosed in the Directors' Report.

# q) Lock-in period, if any:

The Shares issued upon exercise of Options shall be freely transferable and shall not be subject to any



lock-in period restriction after such exercise. However, the Board or Committee as may be authorised by the Board may, in some cases, provide for lock-in of Shares issued upon exercise of Options, which shall be mentioned in grant letter issued to the Option Grantee.

Provided that the transferability of the Shares shall be subject to the restriction for such period in terms of the Securities Exchange Board of India (Prohibition of Insider Trading), Regulations, 2015, as amended from time to time or for such other period as may be stipulated from time to time in terms of Company's Code of Conduct for Prevention of Insider Trading, as and when these regulations applicable to the Company.

# Terms & conditions for buyback, if any, of specified securities covered under the SEBI (SBEB and Sweat Equity) Regulations.

The procedure for buy-back of specified securities issued under SEBI (SBEB and Sweat Equity) Regulations, if to be undertaken at any time by the company and the applicable terms and conditions, including:

- (i) permissible sources of financing for buy-back;
- (ii) any minimum financial thresholds to be maintained by the company as per its last financial statements; and
- (iii) limits upon quantum of specified securities that the company may buy-back in financial year.

For the purpose of this Clause, specified securities means as defined under the Securities and Exchange Board of India (Buyback of Securities) Regulations, 2018:

# s) Rights of the Option holder

The Employee shall not have right to receive any dividend or to vote or in any manner enjoy the benefits of a shareholder in respect of the Option granted to him, till shares are allotted upon exercise of Option.

#### t) Consequence of failure to exercise Option

All unexercised Options shall lapse if not exercised on or before the exercised period ends.

Any amount paid/payable, if any, by the employee at the time of the grant, vesting or exercise of the options will be forfeited if the employee does not exercise the same within the exercise period.

#### u) Certificate from Secretarial Auditors

The Board of Directors shall at each Annual General Meeting place before the shareholders a certificate from the secretarial auditors of the company that the scheme(s) has been implemented in accordance with the prescribed regulations and in accordance with the resolution of the company in the general meeting.

#### v) Terms of the scheme:

- The Company shall not vary the terms of the REXNORD ESOP 2023 in any manner, which may be detrimental to the interests of the Option grantees: Provided that the Nomination and Remuneration Committee shall be entitled to vary the terms of the REXNORD ESOP 2023 to meet any regulatory requirements without seeking shareholder's approval by special resolution in terms of regulation 7 of SEBI (SBEB and Sweat Equity) Regulations.
- 2) Subject to clause (a) of sub-rule (5) of Rule 12 of Companies SCD Rules and relevant regulation of SEBI (SBEB and Sweat Equity) Regulations, the Company may by special resolution in a general meeting vary the terms of the scheme offered pursuant to an earlier resolution of the general body but not yet exercised by the Employee provided such variation is not prejudicial to the interests of the Option grantees.
- 3) The notice for passing special resolution for variation of terms of the REXNORD ESOP 2023 scheme shall disclose full details of the variation, the rationale therefore and the details of the Option grantees who are beneficiaries of such variation
- 4) The Company may re-price the Options as the case may be which are not exercised, whether or not they have been vested if the terms of the grants were rendered unattractive due to fall in the price of the shares in the stock market; provided that the Company ensures that such re-pricing shall not be detrimental to the interest of the Option grantees and approval of the shareholders in general meeting has been obtained for such re-pricing.

# w) Transferability of Employee Stock Options:

- The Options granted to an Employee shall not be transferable to any person and shall not be pledged, hypothecated, mortgaged or otherwise alienated in any manner. However, in the event of the death of the Option grantee, the right to exercise all the Options granted to him till such date shall be vest in his legal heirs or nominees.
- In the event of resignation or termination of the Option grantee, all the Options which are granted and yet not vested as on that day shall lapse.
- 3) In the event that an Option grantee who has been granted benefits under a REXNORD ESOP 2023 scheme is transferred or deputed to holding company or its subsidiary company or associate company or group company (present or future) prior to vesting or exercise, the vesting and exercise as per the terms of grant shall continue in case of such transferred or deputed Employee, even after the transfer or deputation.



#### x) Other terms

The Board or Compensation/ Nomination and Remuneration Committee shall have the absolute authority to vary, modify or alter the terms of the REXNORD ESOP 2023 in accordance with the Companies Act, 2013, as amended read with rules made thereunder, any regulations and guidelines as prescribed by the SEBI or regulations that may be issued by any appropriate authority, from time to time, unless such variation, modification or alteration is detrimental to the interest of the Option grantees.

The Board of Directors or Compensation/ Nomination and Remuneration Committee may, if it deems necessary, modify, change, vary, amend, suspend or terminate the REXNORD ESOP 2023, subject to compliance with the applicable laws and regulations.

The shares may be allotted directly to the Option grantees in accordance with the REXNORD ESOP 2023 and such REXNORD ESOP 2023 may also contain provisions for providing financial assistance to the Employees to enable the Employees to acquire or subscribe to the shares.

In case the Company grants option/s, to the employee/s of its subsidiary/Group/Associate company/ies ("entities"), the Company may transfer such cost incurred to the respective entities and the Company shall disclose the same in the 'notes to accounts' of the financial statements of the Company as well as the respective entities.

Consent of the members is sought pursuant to the provisions of section 62 (1) (b) and all other applicable provisions, if any, of the Companies Act, 2013, as amended and as per the requirement of regulation 6(1) of the SEBI (SBEB and Sweat Equity) Regulations.

None of the Directors, Key Managerial Personnel of the Company including their relatives are interested or concerned in the resolution No. 4 and 5 except to the extent of their entitlements, if any, under the ESOP Scheme. Your Directors recommend the Resolutions set out in Item No. 4 and 5 of the Notice for adoption by the Shareholders as special resolution.

#### Item No. 6.

The resolution set out at Item No. 4 and Item No. 5 provides that a Company may grant option to the eligible employees of the Company and/or its subsidiary company(ies), group company(ies), associate company(ies) (present or future) not equal to or exceeding one per cent of the issued capital of the Company in one year at the time of grant of options. However, the Company may identify certain employee/s to whom it may be necessary to grant options exceeding one per cent in one year to ensure continuity of their service with the Company.

The resolution as set out in Item No. 6 provides that the Company may grant option equal to or exceeding One per cent (1%) but not exceeding two per cent (2%) in any one year at the time of grant of Options.

None of the Directors, Key Managerial Personnel of the Company including their relatives are interested or concerned in the resolution No. 6, except to the extent of their entitlements, if any, under the ESOP Scheme.

Your Directors recommend the Resolutions set out in Item No. 6 of the Notice for adoption by the Shareholders as special resolution.

For and on behalf of the Board of Directors REXNORD ELECTRONICS AND CONTROLS LIMITED

KISHORECHAND TALWAR CHAIRMAN & MANAGING DIRECTOR

(DIN: 00351751)

#### **Registered Office:**

92-D Govt. Ind. Estate, Charkop, Kandivali (W), Mumbai- 400 067 Date: August 11, 2023.



# ANNEXURE "A" TO THE EXPLANTORY STATEMENT

Statement as required under Section II of Part II of Schedule V to the Companies Act, 2013.

### I. GENERAL INFORMATION:

- 1. Nature of Industry: The main business of the Company is manufacturing and sale of instrument cooling fans and shaded pole motors used for industrial purposes.
- 2. Date or expected date of commencement of commercial production: Not Applicable, as the Company is an existing Company.
- 3. In case of new companies, expected date of commencement of activities as per project approved by financial institutions appearing in the prospectus: Not Applicable.
- 4. Financial Performance based on given indicators:

(₹ in Lakhs)

Sr. No.	Particulars	2022-2023	2021-2022	2020-2021
1.	Total Income*	8973.17	7216.57	5122.12
2.	Profit after tax	642.00	921.91	309.15

<sup>\*</sup>net of GST collected

5. Foreign Investments or collaborations, if any: NIL

## II. INFORMATION ABOUT THE APPOINTEE:

Name of Director	Mr. Kishorechand Talwar
Background details.	He is 70 Years of age and qualified as B.A. [Diploma in Export Marketing]. He is associated with the Company since July 04, 1988 as Director of the Company and has an experience of over 34 years to his credit.
Past remuneration	INR 166.31 Lakhs
Recognition or awards	NIL
Job profile and his suitability	He looks after overall affairs of the Company and plays an imperative role in the progress of the Company.
Remuneration proposed	As per Notice & Explanatory Statement
Comparative remuneration profile with respect to industry, size of the company, profile of the position and person (in case of expatriates the relevant details would be with respect to the country of his origin)	Not possible being a unique nature of the industry. However as compared to the size of our company, the remuneration to be paid is going to be very comparative as per the industry norms.
Pecuniary relationship directly or indirectly with the company, or relationship with the managerial personnel, if any.	Being promoter, he is directly related to the Company.

## **III. OTHER INFORMATION:**

- 1. Reason of loss or inadequate profits: N.A.
- 2. Steps taken or proposed to be taken for improvement: N.A.
- 3. Expected increase in productivity and profits in measurement terms: N.A.



#### **IV. DISCLOSURES:**

The Information, as required, is provided under 'Report on Corporate Governance'.

DETAILS OF DIRECTORS SEEKING APPOINTMENT/ RE-APPOINTMENT AT THE  $35^{\text{TH}}$  ANNUAL GENERAL MEETING, AS SET OUT IN ITEM NO. 2 OF THIS NOTICE, IN TERMS OF REGULATION 36(3) OF THE SEBI (LODR) REGULATIONS, 2015 READ WITH CLAUSE 1.2.5 OF SECRETARIAL STANDARD-2 ON GENERAL MEETINGS:

Name of Director	Mrs. Nainy Tanna
Director Identification Number (DIN)	00351762
Date of Birth	September 24, 1981
Age	41 Years
Brief resume & Nature of expertise in specific functional areas	She is associated with the Company since August 01, 2001 as Director of the Company and has an experience of over 22 years to her credit. She looks after Finance, Import and Export related activities of the Company.
Disclosure of relationship between directors inter-se	Daughter of Mr. Kishorechand Talwar (Chairman and Managing Director) and sister of Mr. Kundan Talwar (CFO).
Names of listed entities in which the person also holds the directorship and the membership of Committees of the Board	None
No. of Shares held in the Company	3,62,200 shares
Membership & Chairmanships of Committees of the Board	Refer to Report on Corporate Governance.

#### Route Map to the venue of AGM: Address: Sangam Banquets, Plot No. 366-386, RSC 37, Mangal Murti Road, Opp. Mangal Murti Hospital, Gorai - II, Borivali (W), Mumbai - 400 092 BORIVALI WEST वेस्ट Kutchi Ground Croma - Borivali Maxus Cinemas मैवसस सिनेमा Tanishq Jewellery -Mumbai - Borivali 12 min 3,6 km BORIVALI GORAL 2 गोराइ 2 GORAI 1 **a** OBorival गोराइ 1 Mangal Murti Hospital @ 13 min 3.4 km SAHYARDRI CHS सह्याद्री CHS Dell Exclusive Store - Borivali Banana/Leaf Restaurant borivali McDonald's Blabber **मॅकडोनाल्ड्स** रेस्टॉरट orarKendra/Ground - 2 Late Shri Pramod 14 min Ac Vijay Sales Mahajan Sports Complex Go Google



# REXNORD ELECTRONICS AND CONTROLS LIMITED

**Regd. Office:** 92-D, Govt. Ind. Estate, Charkop, Kandivli [West], Mumbai - 400 067. **Tel. No.:** 91-22-62401800 **CIN:** L31200MH1988PLC047946

Website: www.rexnordindia.com | Email Id: finance@rexnordindia.com

35<sup>th</sup> Annual General Meeting to be held on Friday, September 29, 2023 at 10.30 a.m. IST at Sangam Banquets, Plot No. 366-386, RSC 37, Mangal Murti Road, Opposite Mangal Murti Hospital, Gorai–II, Borivali (W), Mumbai – 400 092.

# ATTENDANCE SLIP

	DP ID*		7	Registered Folio No.	
		<u> </u>			
	Client ID*			No. of Share(s)	
Nan	ne & Address of Sh	areholder:			
			Annual General Meeting at II, Borivali (W), Mumbai – 400		
* A	olioololo fon investore			Signati	ure of Shareholder / Proxy
		s holdings shares in electr	onic form.		~
					- <del> </del>
			FORM NO. MGT-11		
			PROXY FORM		
	[P		of the Companies Act, 2013a Management and Administrat		mpanies
		(	CIN: L31200MH1988PLC04	7946	
		-	ny: Rexnord Electronics and	•	,
		Registered Office: 92-D,	Govt. Ind. Estate, Charkop,	Kandivli (W) Mumbai 40	0067.
Na	me of the Membe	er(s):			
Re	gistered Address	:			
			E-Mail Id:		
Fo	lio No./Client id:				
DF	P ID:				
I/We	e being the member	r(s) of	share:	s of RECL hereby appoin	<u></u>
			Email id		
.,					or failing hir
2)			Email id:		
-,	Address:				or failing hir
3)			Email id:		
-,	Address:				or failing hir
	and whose signatu at the 35th Annual Banquets, Plot No	ure(s) are appended below General Meeting of the C . 366-386, RSC 37, Mang	v as my/our proxy to attend company, to be held on Frida al Murti Road, Opposite Ma respect of such resolution as	ay, September 29, 2023 a angal Murti Hospital, Gora	me/us and on my/our beha at 10.30 a.m. IST at Sanga
	** I wish my above	Proxy to vote in the manr	ner as indicated in the box b	elow:	



Resolution No.	Particulars	For	Against
Ordinary Bus	iness:		
1.	To receive, consider and adopt:  a) the Audited Standalone Financial Statements of the Company for the financial year ended March 31, 2023, together with the Reports of the Board of Directors and Auditors thereon.  b) the Audited Consolidated Financial Statements of the Company for the financial year ended March 31, 2023, together with the Auditors Reports thereon.		
2.	To appoint a Director in place of Mrs. Nainy Kunal Tanna (DIN: 00351762), who retires by rotation and being eligible, offers herself for re-appointment.		
Special Busin	ness:		
3.	To approve upward revision in remuneration paid to Mr. Kishorechand Talwar, Chairman and Managing Director of the Company.		
4.	To approve 'Rexnord Electronics & Controls - Employee Stock Option Plan 2023' ("REXNORD ESOP 2023")		
5.	To extend approval of 'Rexnord Electronics & Controls - Employee Stock Option Plan 2023' to the employees of Holding Company, its Subsidiary Company(ies) and/ or Associate Company(ies), Group Company(ies) [present and future]		
6.	Grant of Options to issue securities equal to or exceeding one per cent (1%) but not exceeding two per cent (2%) of the issued capital of the Company during any one year to identified Employees under 'Rexnord Electronics & Controls - Employee Stock Option Plan 2023'		

Signed this Day of2023	Affix
Signature of shareholder:	Revenue
Signature of Proxy holder(s):	Stamp of Rs. 1
	13. 1

### Note:

- (1) This form duly completed should be deposited at the Registered Office of the Company Not later than 48 hours before the commencement of Annual General Meeting of the Company.
- (2) For the resolution, Explanatory Statement and Notes, please refer to Notice of the 35th Annual General Meeting.
- (3) \*\* This is only optional. Please put a 'X' in the appropriate column against a resolutions indicated in the box.
- (4) Please complete all details including details of Members(S) in above box before Submission.